BATTLE CREEK TRANSIT BUILDINGS RENOVATIONS BATTLE CREEK, MICHIGAN

BC TRANSIT COMPLEX PROJECT LOCATION

MICHIGAN AVENUE

ONE WAY TRAFFIC TO WASHINGTON ST.

SITE LOCATION

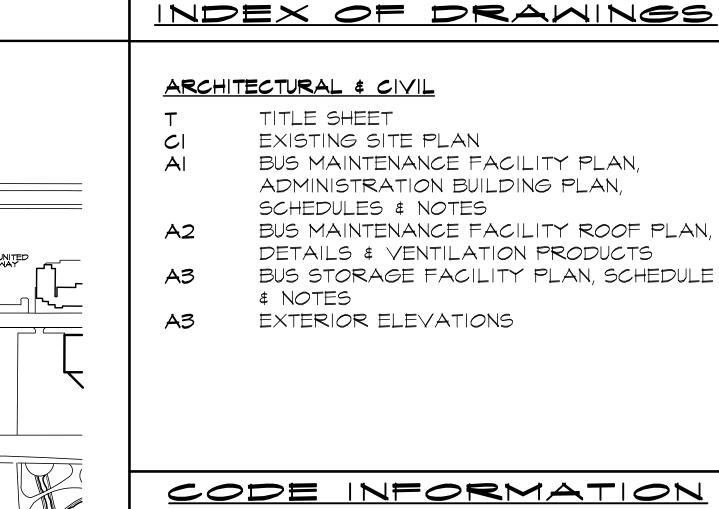
JACKSON STREET

VAN BUREN STREET



Phone: 269-963-1579 • Fax: 269-963-3513







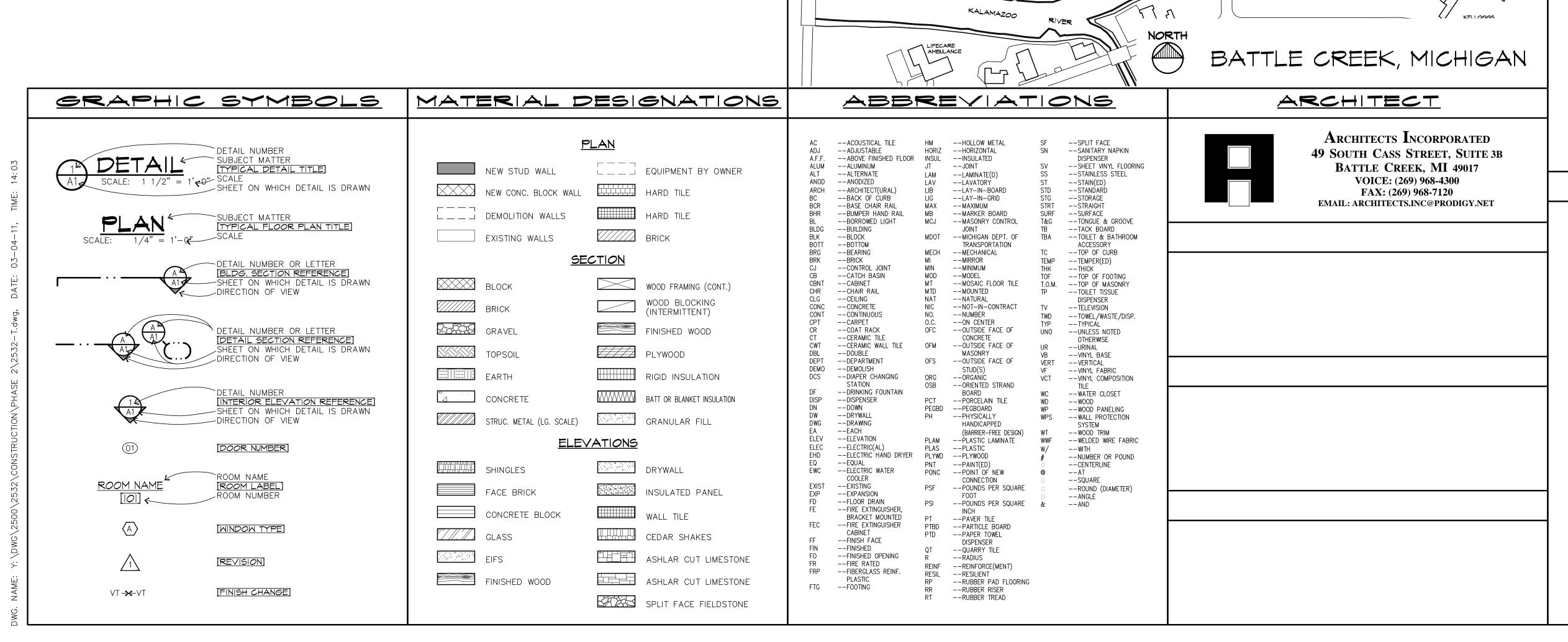
PROJECT DESCRIPTION: GENERAL BUILDING AND EQUIPMENT MAINTENANCE.

APPLICABLE CODES: MICHIGAN BUILDING CODE 2006 BARRIER FREE DESIGN (ICC/ANSI A117.1 & ADAAG)

OCCUPANCY TYPES:

TYPE OF CONSTRUCTION: MBC: TYPE IIIB

NUMBER OF STORIES:



SENERAL NOTES

- THE DRAWINGS ARE GRAPHIC AND PICTORIAL PORTIONS OF THE CONTRACT DOCUMENTS SHOWING THE GENERAL DESIGN INTENT AND LOCATION OF THE WORK. THE CONTRACT DOCUMENTS ARE COMPLIMENTARY; WHAT IS REQUIRED BY ONE SHALL BE AS BINDING AS IF REQUIRED BY ALL.
- IN CASE OF DISCREPANCIES, INCONSISTENCIES OR AMBIGUITIES WITHIN THE CONTRACT DOCUMENTS, THE MOST STRINGENT REQUIREMENT SHALL GOVERN UNLESS OTHERWISE AUTHORIZED BY THE ARCHITECT OR OWNER IN WRITING. "MOST STRINGENT REQUIREMENT" SHALL MEAN THAT WHICH IS MORE RIGOROUS OR EXACTING AND THAT WHICH WILL RESULT IN THE BETTER QUALITY AFFECTED PART OF THE WORK.
- EACH CONTRACTOR SHALL INCLUDE ALL ITEMS NECESSARY FOR THE PROPER EXECUTION AND COMPLETION OF HIS PORTION OF THE WORK TO THE EXTENT CONSISTENT WITH THE CONTRACT DOCUMENTS AND REASONABLY INFERABLE FROM THEM AS BEING NECESSARY TO PRODUCE THE INTENDED RESULTS.
- THE DRAWINGS ARE NOT INTENDED AS DOCUMENTATION OF THE SPECIFIC EXISTING CONDITIONS UNDER WHICH THE WORK WAS PERFORMED. DO NOT SCALE OR RELY ON DRAWINGS FOR EXISTING CONDITIONS AND MEASUREMENTS THEREOF. EACH CONTRACTOR SHALL FIELD VERIFY ALL MEASUREMENTS, SIZES PROFILES, ELEVATIONS, QUANTITIES, MATERIALS, ETC., OF ALL EXISTING CONDITIONS AFFECTING HIS PORTION OF WORK.
- DETAILS INCLUDED IN THE DRAWINGS ARE INTENDED TO SHOW GENERAL DESIGN INTENT ONLY. THEY ARE NOT INTENDED TO SERVE AS SHOP DRAWINGS OR OTHER FORM OF GUIDE FOR FABRICATION OR INSTALLATION PURPOSES. EACH CONTRACTOR IS RESPONSIBLE TO ACHIEVE THE COMPLETE AND PROPER ASSEMBLY AND INSTALLATION OF ALL MATERIALS INCLUDED IN HIS PORTION OF THE WORK AND TO PROVIDE SUBMITTALS AS MAT BE REQUIRED FOR ALL FABRICATED ITEMS INCLUDED THEREIN.

, NIO, TR. for: REEK TONS I TLE CHIONATION BE BATTLE CHICH BATT RENO CITY OF I CORNER BATTLE

PROJECT NO:

03-04-2011

REVISIONS:

DRAWINGS ARE THE PROPERTY

WITHOUT ARCHITECT'S WRITTEN

CONSTRUCTION

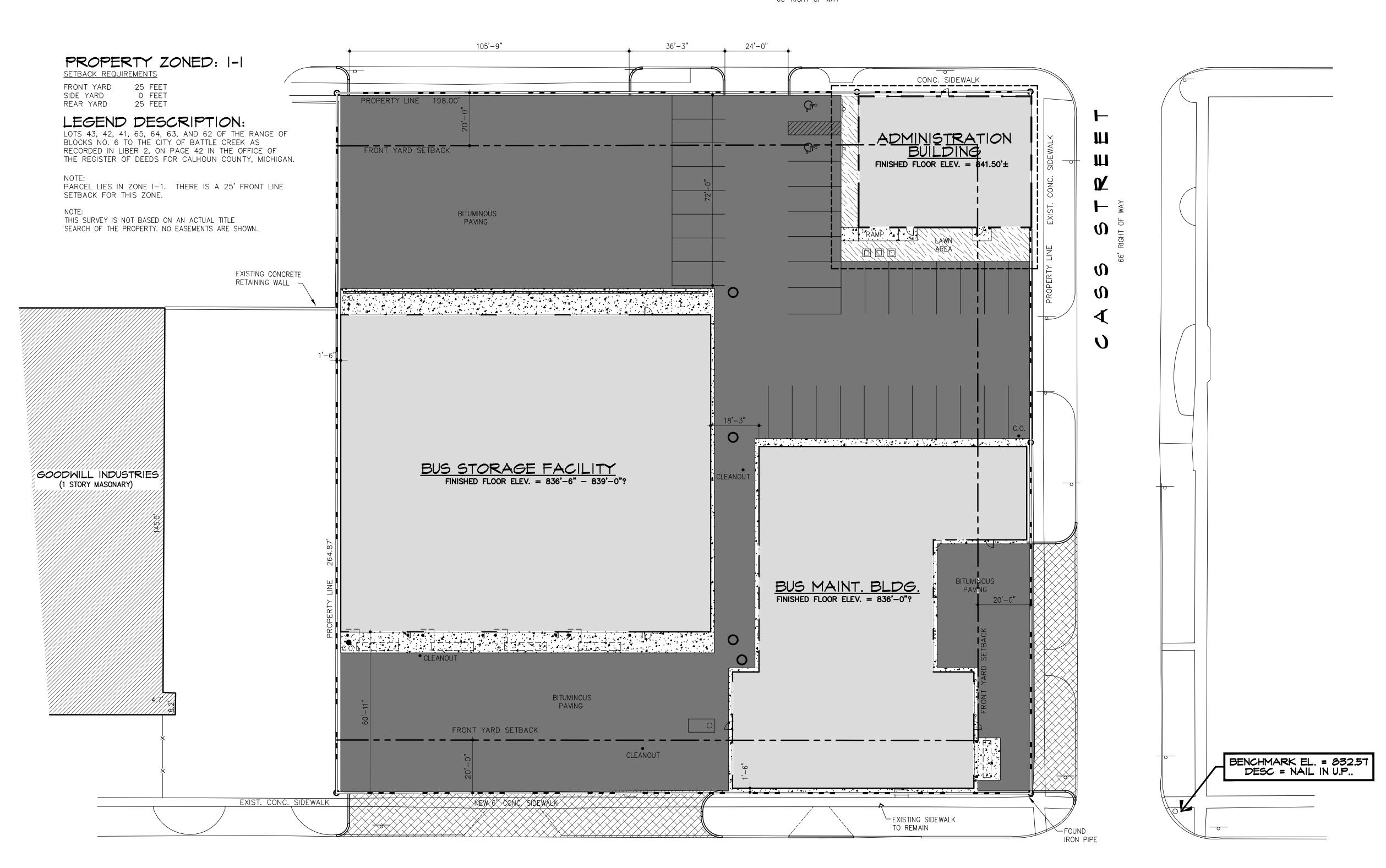
DRAWINGS

OF THE ARCHITECT AND ARE

COPYRIGHT 2011

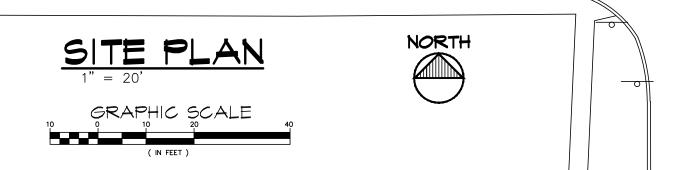
WEST MICHIGAN AVENUE

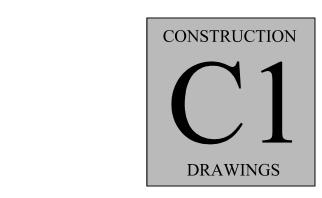
66' RIGHT OF WAY



JACKSON STREET

66' RIGHT OF WAY





PROJECT NO:

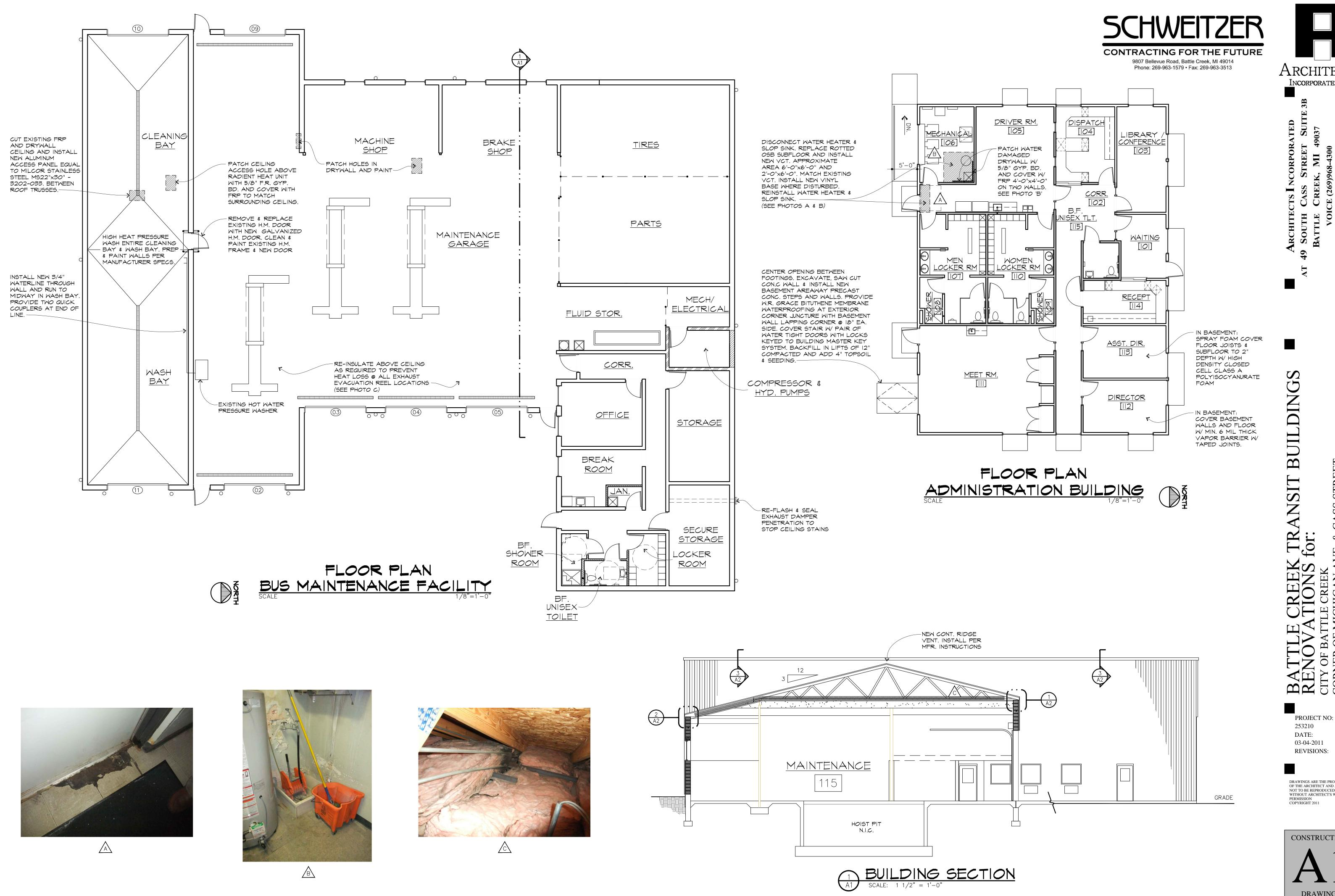
DRAWINGS ARE THE PROPERTY OF THE ARCHITECT AND ARE NOT TO BE REPRODUCED

WITHOUT ARCHITECT'S WRITTEN PERMISSION COPYRIGHT 2011

253210

DATE:

03-04-2011 REVISIONS:

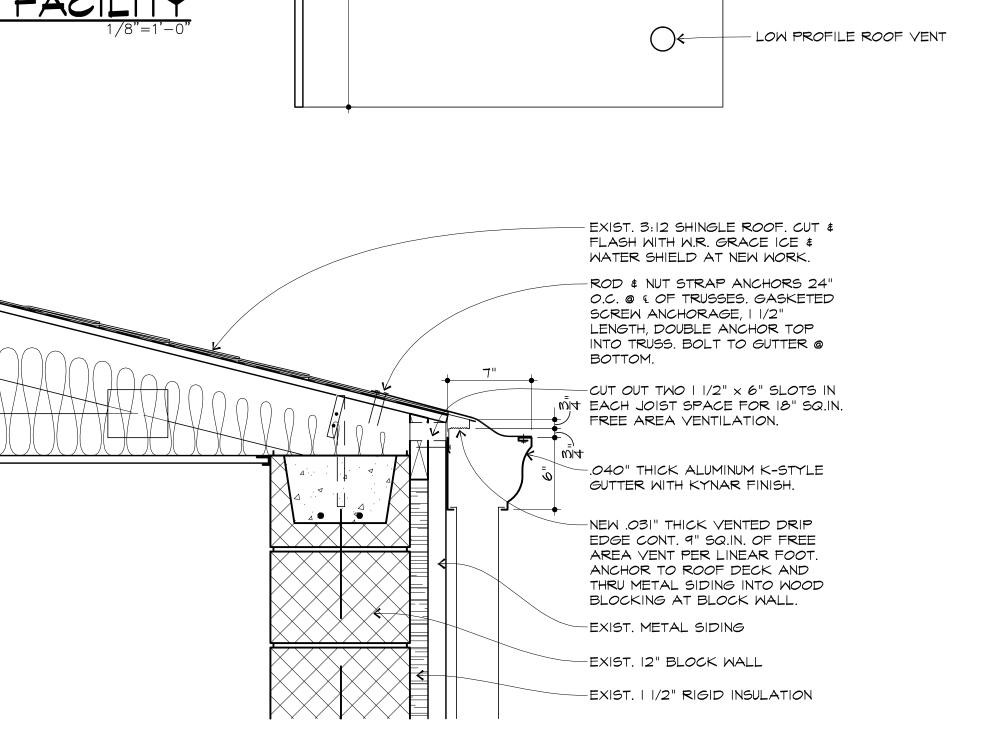


ARCHITECTS INCORPORATED, P.C.

03-04-2011 **REVISIONS:**

DRAWINGS ARE THE PROPERTY OF THE ARCHITECT AND ARE NOT TO BE REPRODUCED WITHOUT ARCHITECT'S WRITTEN PERMISSION COPYRIGHT 2011

CONSTRUCTION DRAWINGS





CONTRACTING FOR THE FUTURE 9807 Bellevue Road, Battle Creek, MI 49014 Phone: 269-963-1579 • Fax: 269-963-3513

VENTILATION PRODUCTS: BASIS OF DESIGN AIR VENT INC. OR APPROVED EQUAL

A. RIDGE VENT:

18 SQ.IN. NET FREE AREA/LF PEAK FILTER VENT FOR SHED ROOFS B. RIDGE VENT: MODEL PFV 9 SQ.IN. NET FREE AREA/LF

C. VENTED DRIP EDGE: PRO FLOW 9 SQ.IN. NET FREE AREA/LF

D. LOW PROFILE ROOF VENT: B-144 METAL DOME 144 SQ.IN. NET FREE AREA/UNIT

E. STORM RESISTANT LOUVER: BASIS OF DESIGN: CS LOUVERS

3'x3'x2" DEPTH

MODEL #RS-2300 PROVIDE SIZE TO FIT VOIDS OF TRUSS CONSTRUCTION AND PROVIDE 3 SQ.FT. OF NET FREE AREA VENTILATION WITH INTERIOR BIRD SCREEN. ASSUMED SIZE

> NEW CONT. PEAK FILTER RIDGE VENT FOR SHED ROOFS. 9" SQ.IN. OF FREE AREA VENT PER LINEAR

- EXIST. 3:12 SHINGLE ROOF. CUT & FLASH WITH W.R. GRACE ICE \$

WATER SHIELD AT NEW WORK.

FOOT. INSTALL PER MFR. INSTRUCTIONS

"SHINGLE VENT II-II" BLACK

ARCHITECTS

INCORPORATED, P.C.

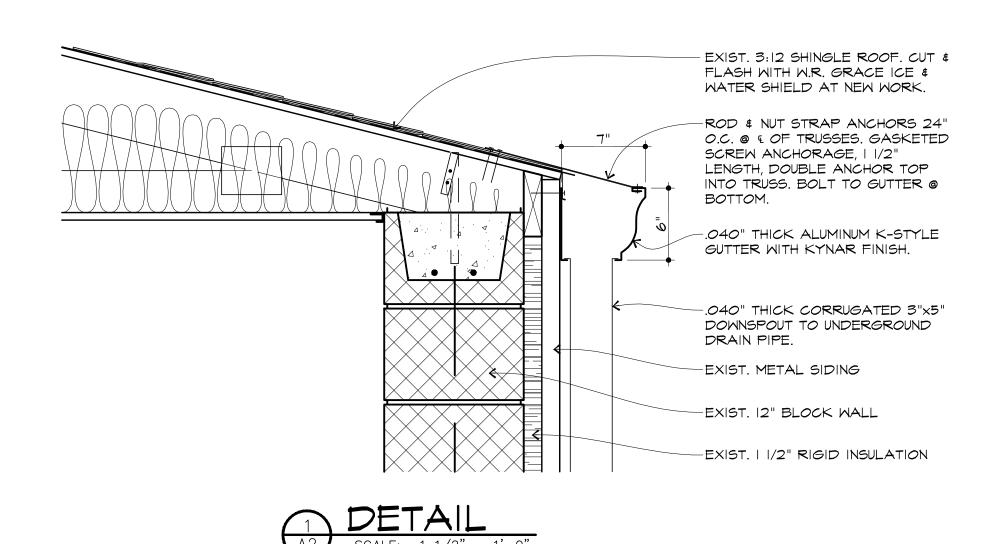
TR. for:

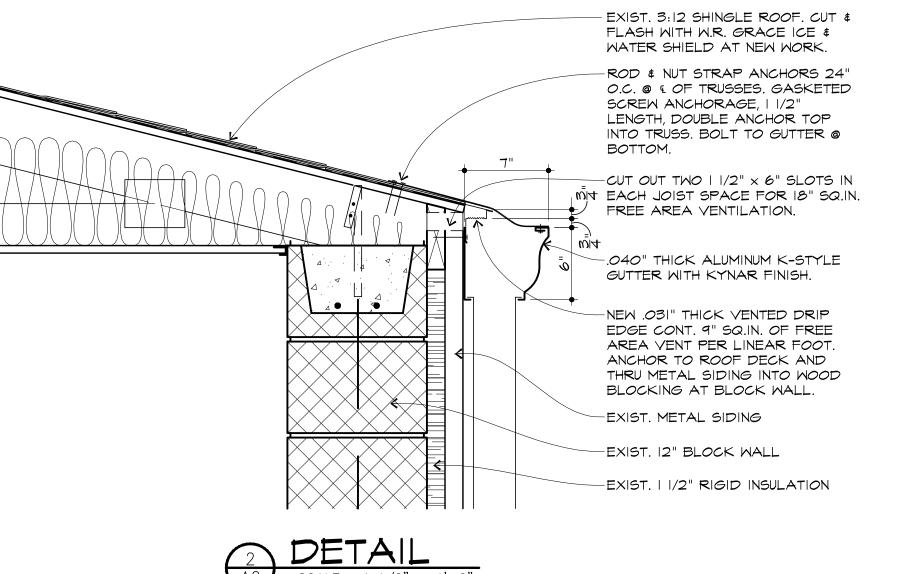
PROJECT NO: 253210 DATE: 03-04-2011

REVISIONS:

DRAWINGS ARE THE PROPERTY OF THE ARCHITECT AND ARE WITHOUT ARCHITECT'S WRITTEN PERMISSION COPYRIGHT 2011

CONSTRUCTION DRAWINGS





9807 Bellevue Road, Battle Creek, MI 49014 Phone: 269-963-1579 • Fax: 269-963-3513

- O.H. DOOR NOTES:

 REPLACE ALL ROLLERS USING RAYNOR FACTORY REPLACEMENT MODEL 3LSHD 3" HEAVY DUTY ROLLERS
- DOORS MOUNTED ON WOOD JAMBS REQUIRE WHITE PVC WEATHER SEAL EQUAL TO
- ADVANCE PLASTICS MODEL DS200

 DOORS MOUNTED ON STEEL JAMBS REQUIRE RAYNOR FACTORY REPLACEMENT TOP AND CLIP ON JAMB SEAL FOR TRICORE DOORS

 ALL OVERHEAD DOORS WILL RECEIVE 20 POINT SERVICE CHECKLIST PERFORMED ON
- EACH DOOR.

	DOOR SCHEDULE		
	NO.	LOCATION	REMARKS
	01	0.H. DOOR	NEW ELECTRIC EYE OPENING SAFETY DEVICE WEATHER SEAL
$\frac{\overline{a}}{\overline{c}}$	02	0.H. DOOR	NEW ELECTRIC EYE OPENING SAFETY DEVICE WEATHER SEAL
ALTERNATE	03	0.H. DOOR	NEW ELECTRIC EYE OPENING SAFETY DEVICE WEATHER SEAL
ALTE	04	0.H. DOOR	NEW ELECTRIC EYE OPENING SAFETY DEVICE REPLACE - 3" LONG STEM ROLLER WEATHER SEAL
	05	0.H. DOOR	 REPAIR BROKEN SPRING (I) TC-20 RAYNOR BOTTOM SECTION 22'-2"x24" (I) TC-20 RAYNOR INTERMEDIATE SECTION 22'-2"x24" (2) TC-20 RAYNOR SASH SECTIONS 22'-2"x24" (4) 22' HS-3 STRUTS WEATHER SEAL
1 BID	06	0.H. DOOR	(I) TC-20 RAYNOR BOTTOM SECTION 22'-2"x24" (I) TC-20 RAYNOR INTERMEDIATE SECTION 22'-2"x24" (2) 22' HS-3 STRUTS WEATHER SEAL
BASE	07	0.H. DOOR	 (I) TC-20 RAYNOR BOTTOM SECTION 22'-2"x24" (I) TC-20 RAYNOR INTERMEDIATE SECTION 22'-2"x24" (I) TC-20 RAYNOR SASH SECTION 22'-2"x24" (2) 22' HS-3 STRUTS STRAIGHTEN DRAW BAR ARM REPLACE OPENER (RGDT 143 DUAL TROLLEY OPERATOR 460v 3¢, WEATHER SEAL
	08	0.H. DOOR	 (I) TC-20 RAYNOR BOTTOM SECTION 22'-2"x24" (I) TC-20 RAYNOR INTERMEDIATE SECTION 22'-2"x24" (2) 22' HS-3 STRUTS WEATHER SEAL

STORAGE

TOILET

GENERAL NOTES:

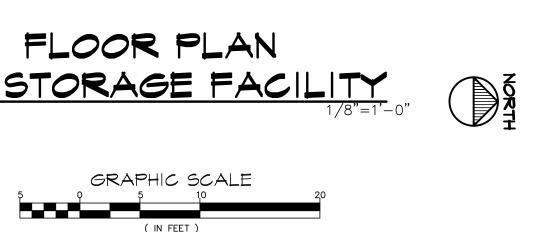
• CONTRACTOR TO FIELD VERIFY ALL EXISTING DIMENSIONS & CONDITIONS

REPAIR O.H. DOOR AS REQUIRED. SEE DOOR SCHEDULE

FLOOR PLAN BUS STORAGE FACILITY
SCALE 1/8"=1'-0"

ALTERNATE BID

<u>BUS PĀRKING</u>



DRIVE

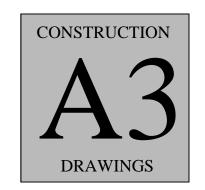
THRU BAY

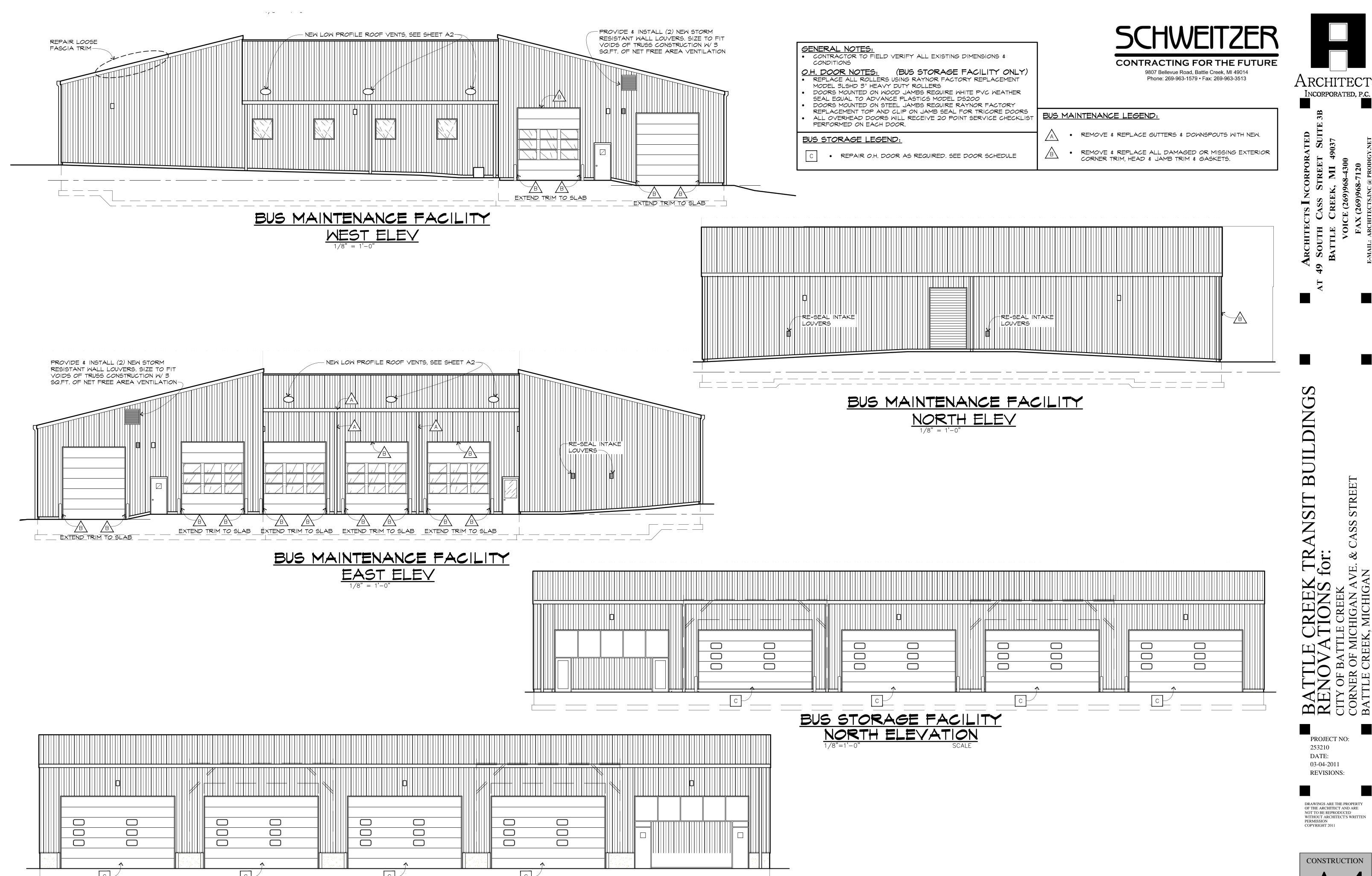
ARCHITECTS

INCORPORATED, P.C.

PROJECT NO: 253210 DATE: 03-04-2011 **REVISIONS:**

DRAWINGS ARE THE PROPERTY OF THE ARCHITECT AND ARE NOT TO BE REPRODUCED WITHOUT ARCHITECT'S WRITTEN PERMISSION COPYRIGHT 2011





BUS STORAGE FACILITY
SOUTH ELEVATION

WITHOUT ARCHITECT'S WRITTEN PERMISSION COPYRIGHT 2011 DRAWINGS

PROJECT NO:

253210 DATE: 03-04-2011 **REVISIONS:**