William Prokop CITY MANAGER 843-525-7070



Kay McIntyre Procurement Administrator (843) 525-7079

RFP 2023-103 JANITORIAL SERVICES ADDENDUM 2: BUILDING SQUARE FOOTAGE, REQUIRED MATERIALS ADJUSTMENT, & AGGREGATE INSURANCE AMOUNT ADJUSTMENT

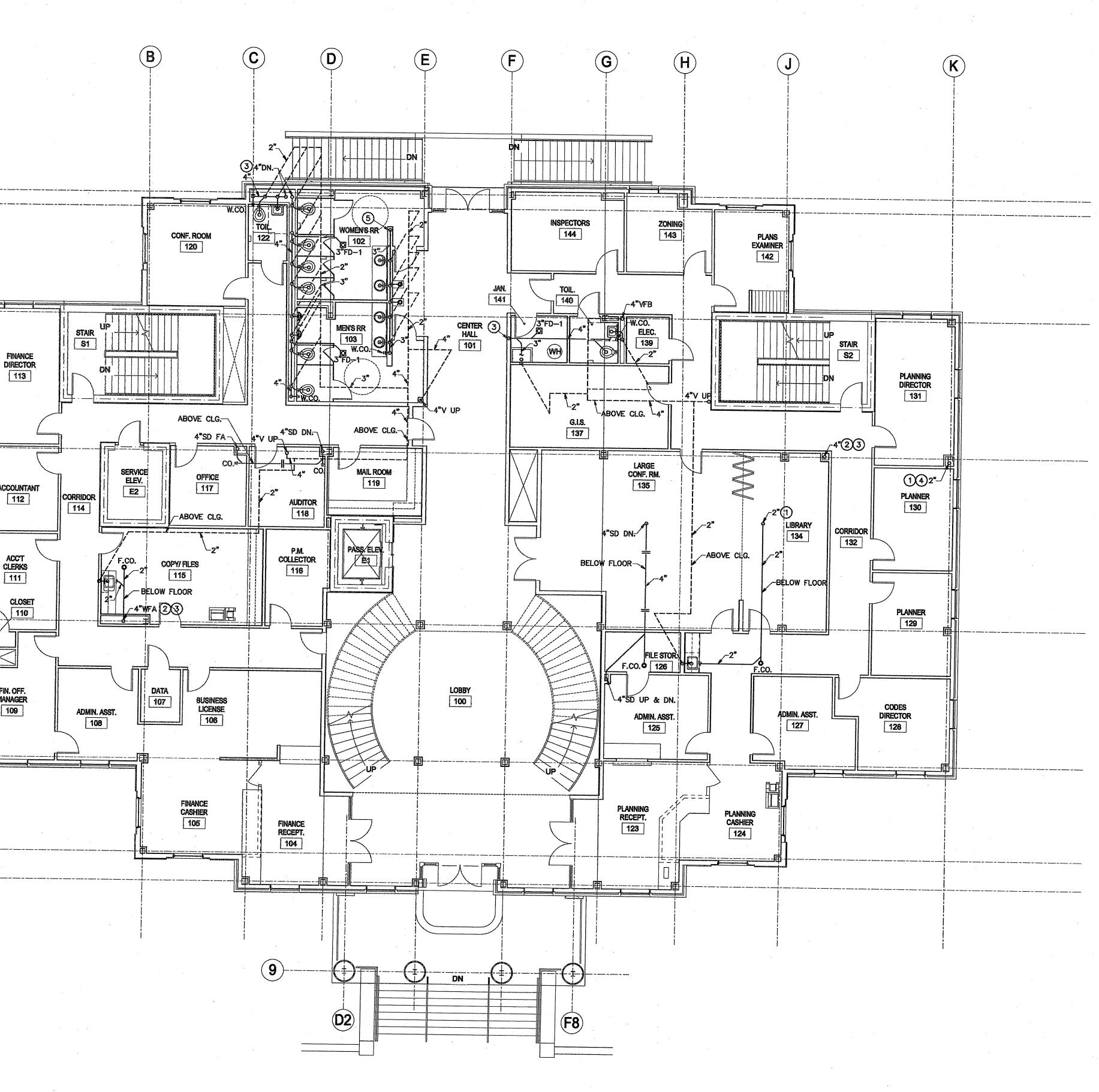
This Addendum No. 2 to RFP 2023-103 JANITORIAL SERVICES is issued by the City of Beaufort Finance Department. Except as modified by this Addendum No. 2, all areas of the RFP not specifically mentioned in or affected by this Addendum shall remain unchanged.

- a. The total square footage of the City Hall building is 33,076 square feet and 11,777 of the this is basement space. See the building area table 5.6-3 below for more details about total design area of specific floors.
- b. The Scope of Work states that facial tissues must be stocked in kitchens, break rooms, and bathrooms, however, firms will not be required to provide facial tissues.
- c. Insurance requirements state that the city requires \$3,000,000 in aggregate insurance, however, we are only requiring that \$1,000,000 in aggregate insurance be held as well as all other insurances stated in the city's General Terms and Conditions. <u>https://www.cityofbeaufort.org/166/General-Terms-Conditions</u>

All Bidders shall acknowledge receipt and acceptance of this Addendum No. 2 by signing in the space provided in the RFP Signature Page. Bids submitted without this Addendum may be considered non-responsive.

| | Square Footage | Square Footage as Allowed by IBC | | | | | |
|--------------|----------------------|--|-------------------------------------|--------------------------------------|--|--|--|
| | Total Design Area | Without Increase (IBC Table 503) | Frontage Increase (IBC 506.2) | Sprinkler Increase (IBC 506.3) | Total Allowable Area (IBC 506.1) | | |
| Ground Floor | 11,777 SF | 9,500 | 7,125 | 19,000 | 35,625 35,625 | | |
| 1st Floor | 11,244 SF | | 7,125 | 19,000 | | | |
| 2nd Floor | 10,055 SF | 9,500 | 7,125 | 19,000 | 35,625 | | |
| TOTAL | 33,076 GSF | | | | 106,875 | | |

| | ÷ | | | | | |
|---|--|-------|-----------------------|-----|------------|-------------------------------|
| | | | | | | |
| | ч. | | | | | |
| | | | | | | |
| α | a best of training of training the ball | | | | 3 | |
| | u Dut witten consert of 1 bills Accordance for 15 and | | | | 4 | FINA DIREC 11 ACCOU |
| | e of this drawing and designs shown thereon with | | | · · | 5 | ACC CLER 111 CLC |
| | Rights Reserved. Reproduction, copying, or u | | | | 6 | FIN. OF MANAGE 109 |
| | C Copyright 2008. Al | | | | (7) (8) | |
| | | · · · | , , , , , | | | |
| | | | | | | |



1 CITY HALL FIRST FLOOR - PLUMBING

GENERAL_NOTES:

1. REFERENCE TO FIXTURE P-NUMBER, REFER TO SHEET P102.

NOTES:

- 1 2" WASTE DN.
- 2 4" WASTE FROM ABOVE.
- 3 4" WASTE DN.
- 4 2" WASTE FROM ABOVE.

5 3" WASTE DN.



147 Wappoo Creek Drive Sulte 400 Charleston, SC 29412

ph.843.762.2222 fax.843.762.2300 www.lioillo.com

For Construction

BEAUFORT MUNICIPAL CENTER

CITY HALL

ect Number:

Drawn By:

Re-Issue:

City Hall FIRST FLOOR -PLUMBING -WASTE & VENT

P102A

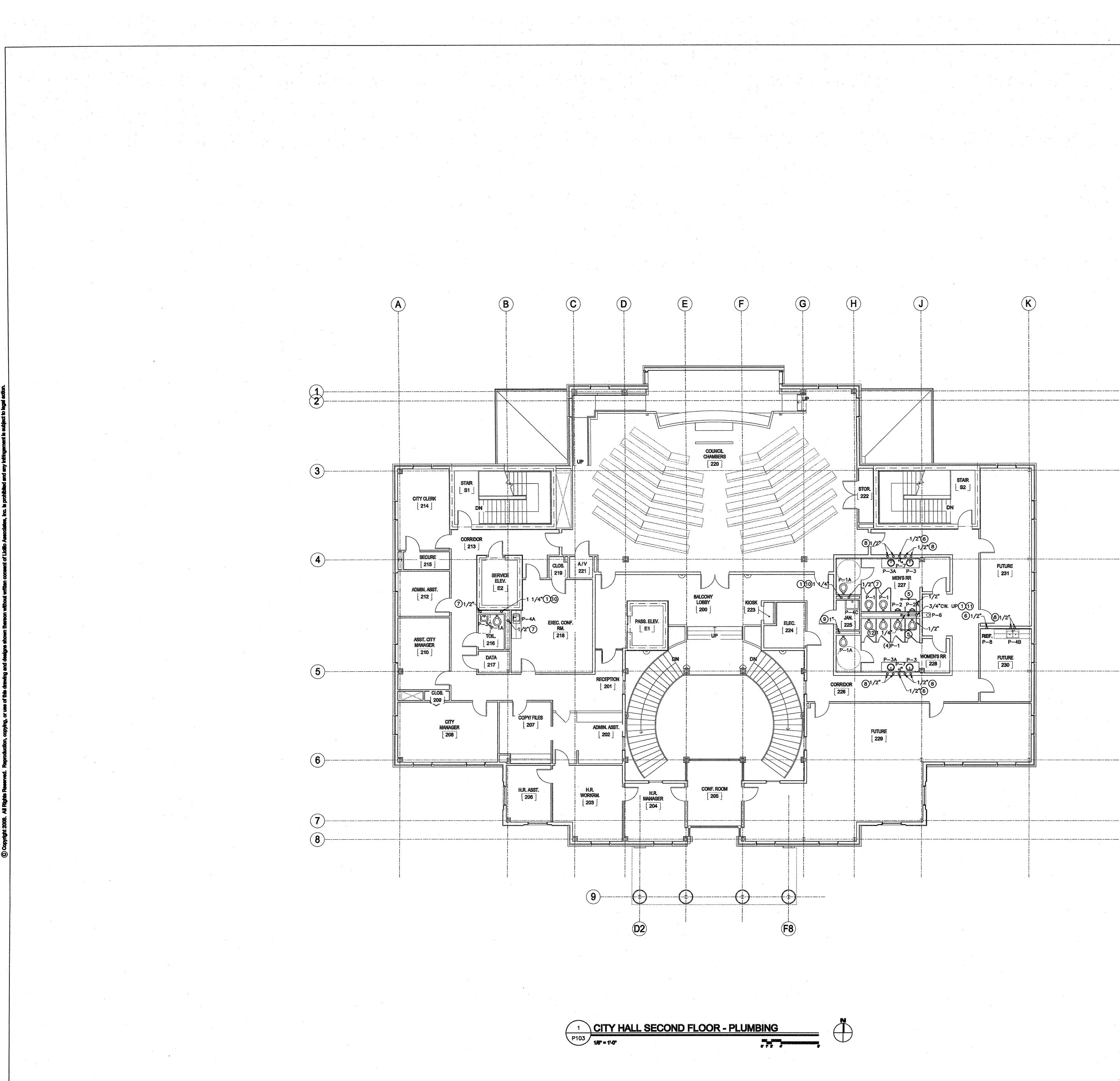
1901 Boundary Street Beaufort, SC 29902

07122

NRS

Date: 8.22.08

~



- NOTES:
- 1) REFER TO GENERAL NOTE 19, SHEET PO01.
- 2 C.W. SUPPLY FROM BELOW.
- 3 C.W./H.W. SUPPLY FROM BELOW.
- (4) 3/4" UP TO ABOVE CEILING FOR TRAP PRIMER.
- 5 REFER TO "TRAP PRIMER DETAIL" SHEET POO1.
- 6 1/2" CW. FROM BELOW.
- 7 1/2" HW. FROM BELOW.
- 8 1/2" CW./HW. FROM BELOW.
- (9) 1" CW. FROM BELOW.
- 10 1 1/4" CW. FROM BELOW.
- 1 2" CW. FROM BELOW.
- (12) PROVIDE 1 1/4" CW. LINE ABOVE CEILING FOR FUTURE WATER CONNECTION TO URINALS. BALL VALVE, CAP AND CONNECT TO 2" CW. IN CHASE.



For Construction

BEAUFORT MUNICIPAL CENTER

CITY HALL

1901 Boundary Street Beaufort, SC 29902

Project Number: 07122 Checked By: WFI

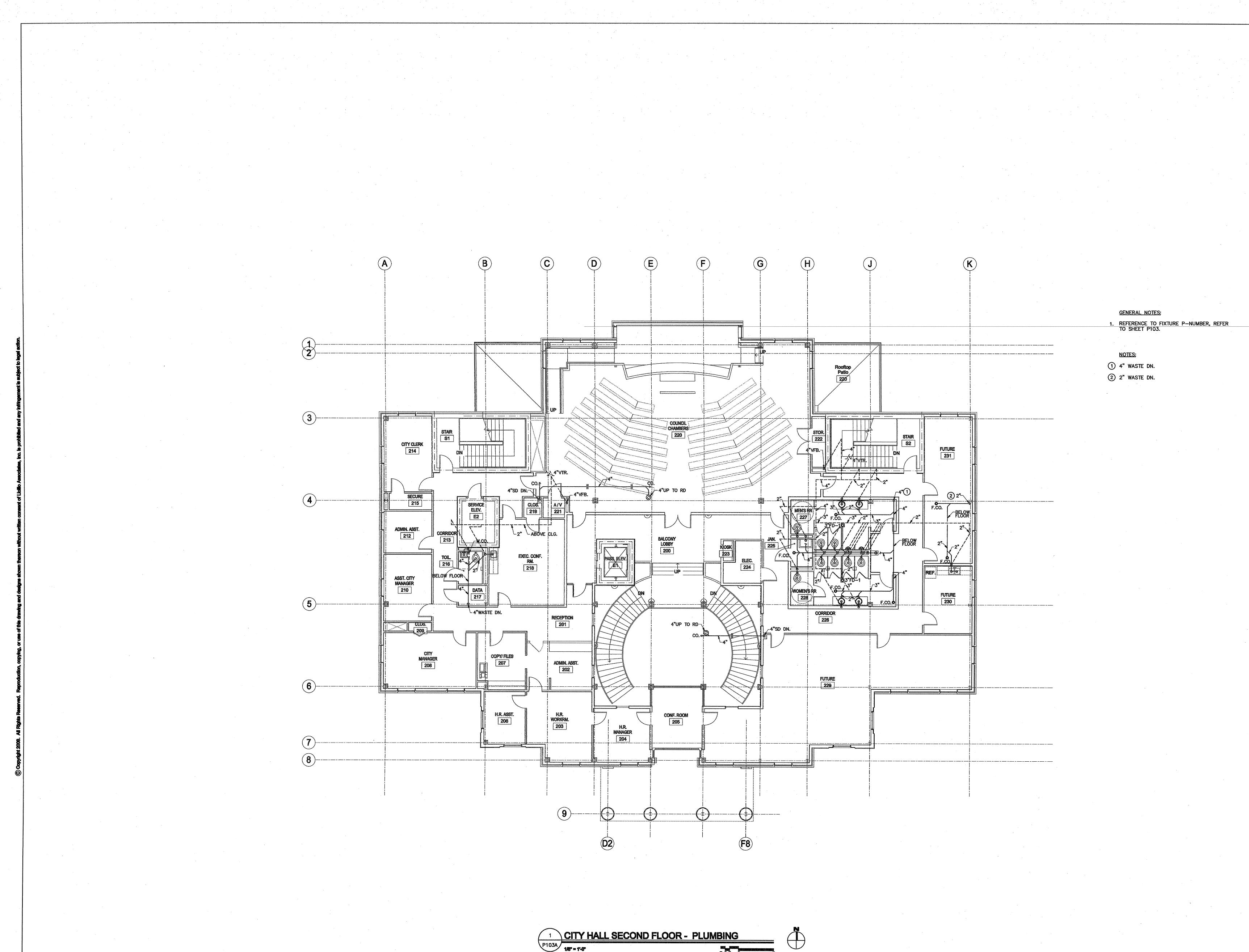
Date: 8.22.08

P103

10.13.08

Drawn By: NRS Re-issue: **Revisions:**

City Hall SECOND FLOOR -PLUMBING -SUPPLY



1 CITY HALL SECOND FLOOR - PLUMBING ortz 4

