HENRY LEE PARK IMPROVEMENTS

THE CITY OF DAYTONA BEACH



PUBLIC WORKS DEPARTMENT TECHNICAL SERVICES

950 BELLEVUE AVENUE DAYTONA BEACH, FL 32114

P 386 671 8610 F 386 957 6404

BRENT COHEN, ARCHITEC FL LICENSE # AR93854

JAMES V. CHISHOLM ANDREW HOLMES DAVID WALLER JIM NELSON, P.E. BRENT COHEN CITY MANAGER
PUBLIC WORKS DIRECTOR
DEPUTY PUBLIC WORKS DIRECTOR
CITY ENGINEER
ARCHITECT

INDEX OF DRAWINGS SHEET

COVER SHEET A0.1

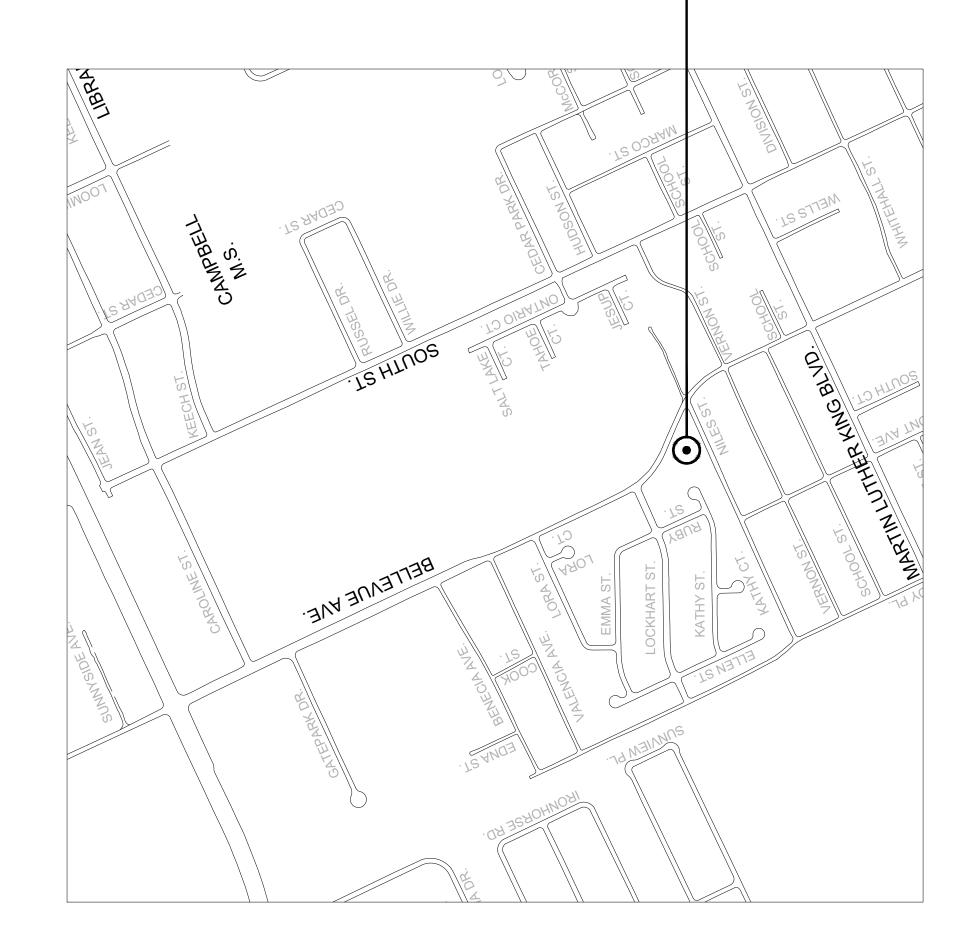
ARCHITECTURAL

SITE PLAN
PAVILION FLOOR PLAN + RCP
A2.1
PAVILION DETAILS
A2.2


STRUCTURAL

GENERAL STRUCTURAL NOTES S-001
PLANS, SECTIONS, AND DETAILS S-101

PROJECT LOCATION -







BID SET 9.26.19

PAVILION, PAVERS, AND FENCING FOR HENRY LEE PARK

701 BEVILLE ROAD DAYTONA BEACH, FL 32114

SCALE: DRAWN: CHECKED PROJECT NO:

AS NOTI B(B(2019-0

A0.1

THE CITY OF DAYTONA BEACH



PUBLIC WORKS DEPARTMENT TECHNICAL SERVICES

950 BELLEVUE AVENUE DAYTONA BEACH, FL 32114

P 386 671 8610 F 386 957 6404

BRENT COHEN, ARCHITECT FL LICENSE # AR93854

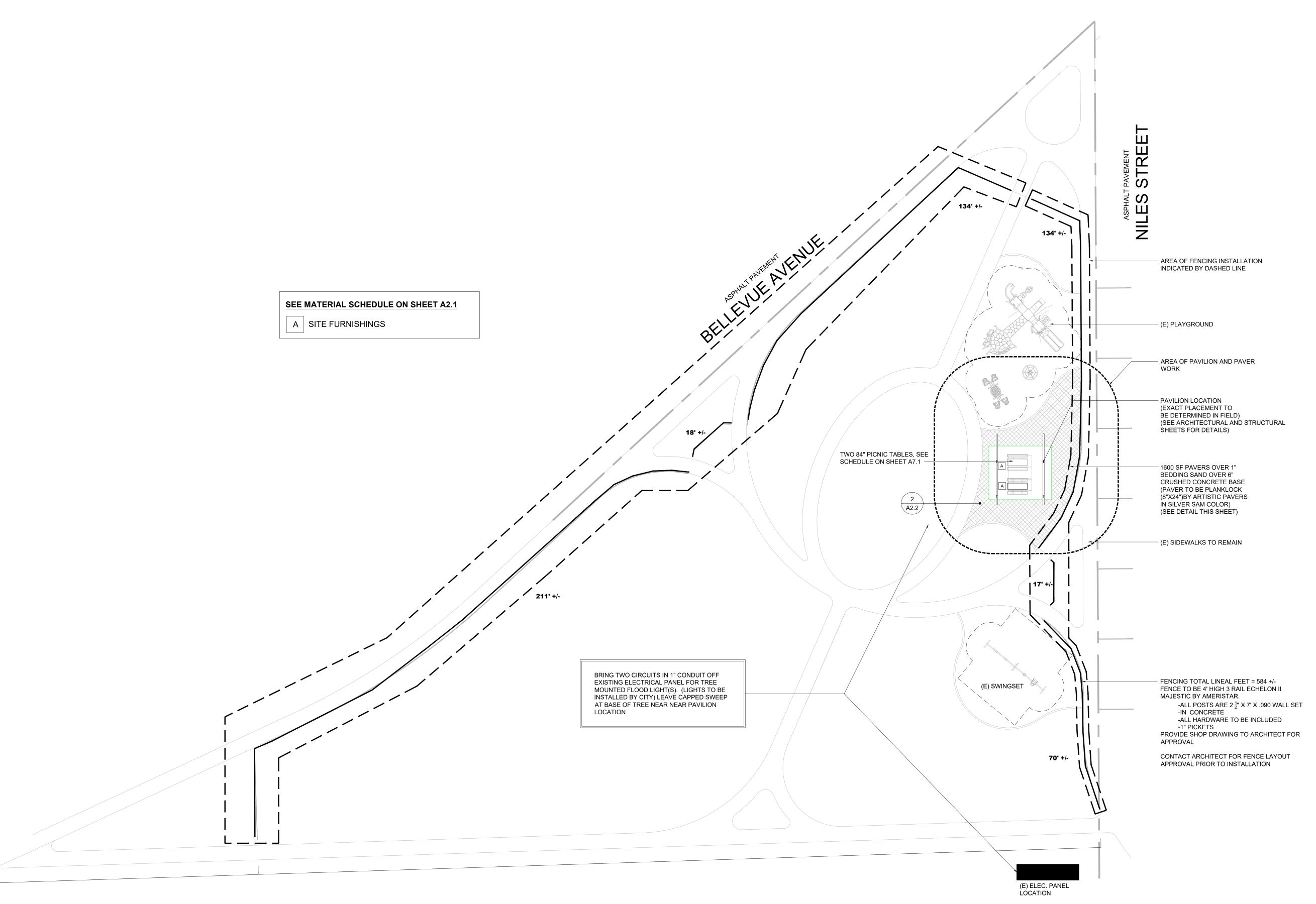
ISSUE DATE
BID SET 9.26.19

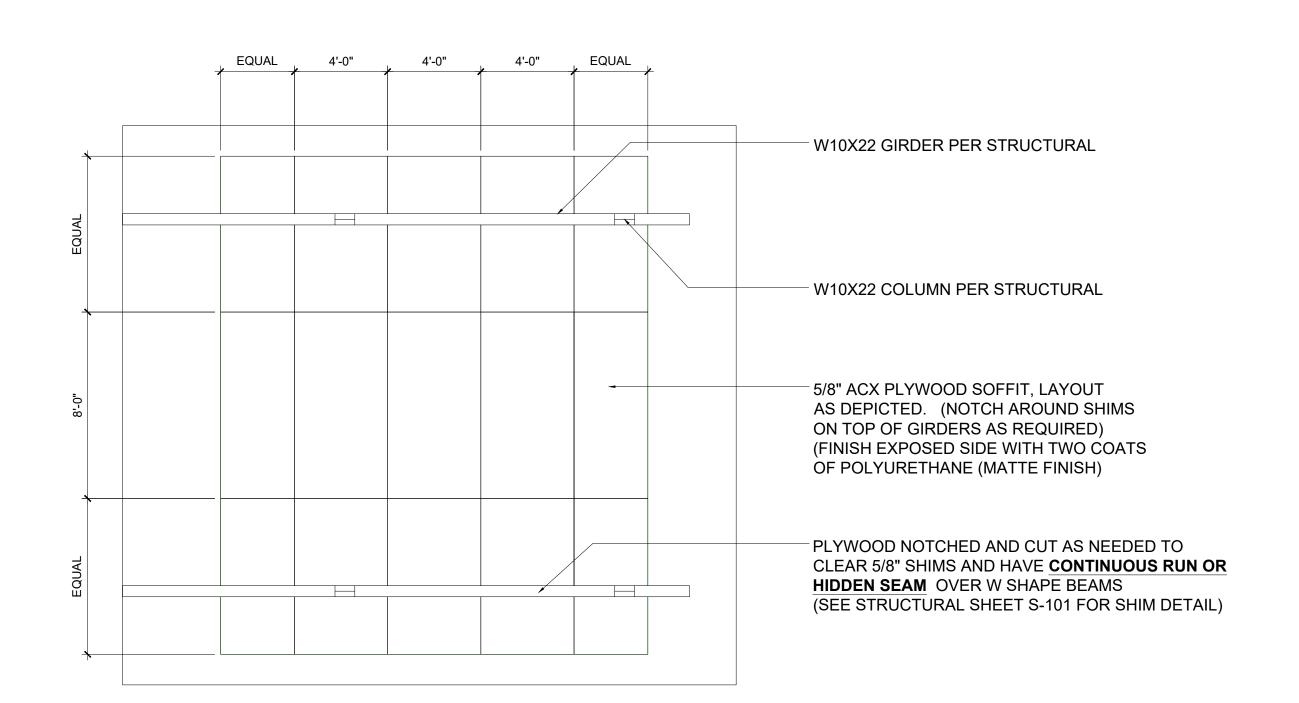
PAVILION, PAVERS, AND FENCING FOR HENRY LEE PARK

701 BEVILLE ROAD DAYTONA BEACH, FL 32114

SCALE: AS NOTED
DRAWN: BCC
CHECKED BCC
PROJECT NO: 2019-010

A1.1





PAVILION FLOOR PLAN SCALE: 1/4" = 1'-0"

FLOOR PLAN NOTES

EQUAL

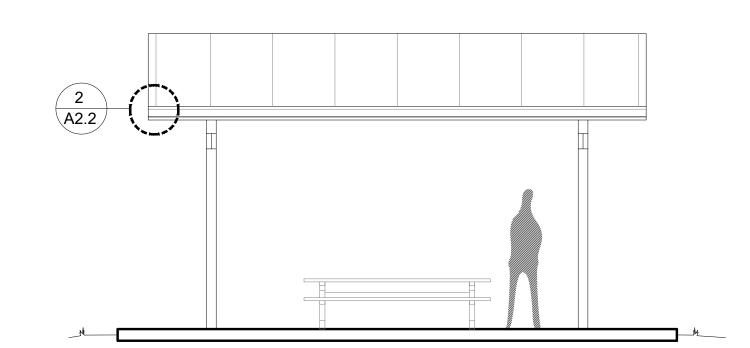
C.J.

EQUAL

LINE OF BEAM ABOVE

LINE OF ROOF ABOVE

1. FOR FLOOR PLAN DIMENSIONS REFER TO SHEET S101



PAVILION, PAVERS, AND **FENCING FOR HENRY LEE**

PARK

BID SET

DATE

9.26.19

701 BEVILLE ROAD DAYTONA BEACH, FL 32114

PAVILION ELEVATION 1/4" = 1'-0"



SITE FURNISHING SCHEDULE

MARK MANUFACTURER	PRODUCT/DESCRIPTION	QUANTITY	FINISH	REMARKS
A WASAU	TF3212 (84" VERSION)	2	G23 GRAY	ALL BENCHES AND TABLES TO BE FASTENED PER MANUFACTURERS SPECIFICATIONS

NOTE: BEFORE MOUNTING ANY SITE FURNISHING AND EQUIPMENT, PLEASE CONTACT ARCHITECT FOR LAYOUT APPROVAL

PAVILION REFLECTED CEILING PLAN

ALIGN PLYWOOD FOR CONSISTENT SCREW PATTERN AS NEEDED
 SELF TAPPING TAPERED HEAD S.S. #10 SCREWS TO BE USED TO FASTEN PLYWOOD SOFFIT

REFLECTED CEILING PLAN NOTES

PAVILION FINISH SCHEDULE

LOCATION	PAINT COLOR	PRODUCT/DESCRIPTION
PAVILION COLUMNS	PT-1	DURATION MATTE (SHERWIN WILLIAMS)
PAVILION EXPOSED PLYWOOD SOFFIT	PT-2	SATIN SHEEN
PAVILION FLOORING AND ADJACENT PATIO AREAS	PV-1	

MATERIAL LEGEND NOTES:

PAVERS PER SITE PLAN -

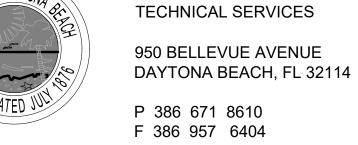
SEE SCHEDULE THIS SHEET

FOR SITE FURNISHING SCHEDULE,

SHERWIN WILLIAMS DURATION ALABASTER #SW7008 MATTE (INTERIOR) MATTE (EXTERIOR) OR APPROVED EQUAL OSMO OIL CLEAR UV PROTECTION (SATIN SHEEN) OR APPROVED EQUAL PAVER TO BE PLANKLOCK (8"X24")BY ARTISTIC PAVERS IN SILVER SAM COLOR

DRAWN:

A2.1



P 386 671 8610 F 386 957 6404

THE CITY OF DAYTONA BEACH

BRENT COHEN, ARCHITECT FL LICENSE # AR93854

PUBLIC WORKS DEPARTMENT

THE CITY OF DAYTONA BEACH



PUBLIC WORKS DEPARTMENT TECHNICAL SERVICES

950 BELLEVUE AVENUE DAYTONA BEACH, FL 32114

P 386 671 8610 F 386 957 6404

BRENT COHEN, ARCHITECT FL LICENSE # AR93854



5/8" CDX PLYWOOD OVER ROOF FRAMING

GALVANIZED U SHAPED TRACK TO MATCH CHANNEL HEIGHT. FASTEN TO CHANNELS

WITH #10 X 3/4" LONG FLAT HEAD SELF TAPPING SCREWS AT EACH CHANNEL, TOP AND BOTTOM.

CONTINUOUS CLEAT (TYPICAL)
 ALL FASTENERS IN FASCIA BOARDS TO BE HIDDEN
 5/8" THICK SPACER PER STRUCTURAL

NOTCH 1X SUB-FASCIA
AROUND EACH W SHAPE BEAM
FLANGE

STANDING SEAM
METAL ROOFING
OVER ROOFING
MEMBRANE OVER
5/8" CDX PLYWOOD
OVER ROOF

FRAMING

1X6 C AND BETTER GRADE
 WESTERN RED CEDAR FASCIA OVER
 C AND BETTER CEDAR 1X8
 SUBFASCIA. FASTEN SUBFASCIA TO
 CHANNELS PER STRUCTURAL
 (ALL JOINTS TO BE SCARF TYPE
 WHERE NEEDED FOR TRIM)

W10 X 22 BEAM PER STRUCTURAL

EXPOSED ACX PLYWOOD, SAND AND FINISH EXPOSED BOTTOM WITH TWO COATS OF MATTE SHEEN POLYURETHANE (SEE FINISH SCHEDULE ON SHEET A6.4)



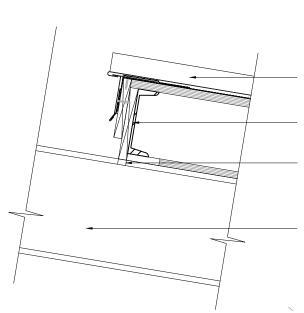


PAVILION, PAVERS, AND FENCING FOR HENRY LEE PARK

701 BEVILLE ROAD DAYTONA BEACH, FL 32114

SCALE: AS NOTED
DRAWN: BCC
CHECKED BCC
PROJECT NO: 2019-010



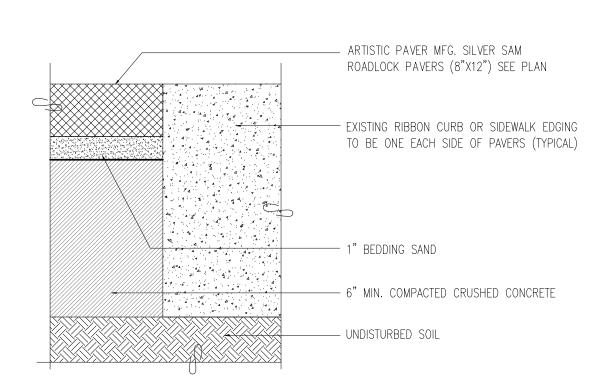


STANDING SEAM METAL ROOFING OVER ROOFING MEMBRANE OVER 5/8" CDX PLYWOOD OVER ROOF FRAMING

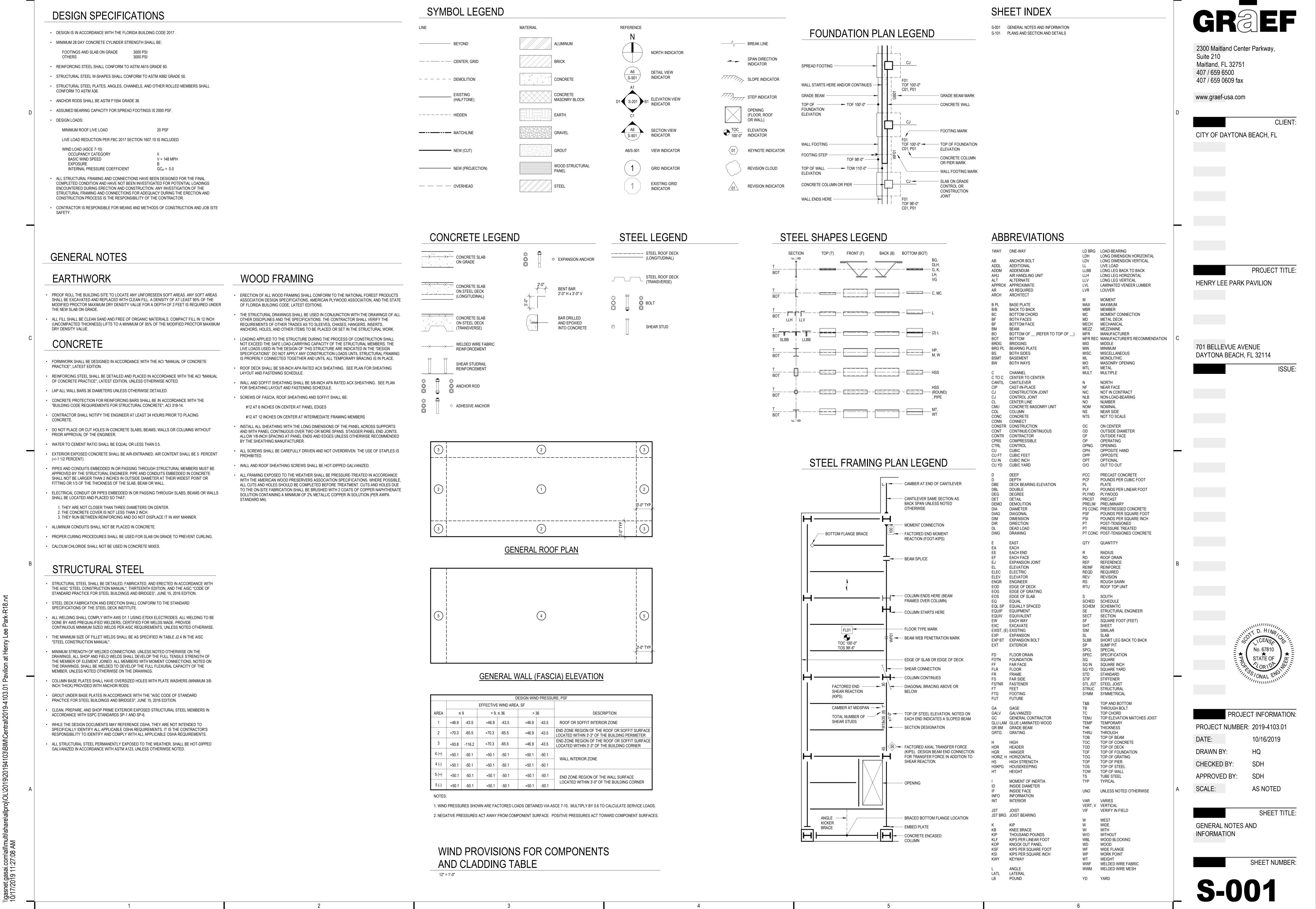
GALVANIZED U SHAPED TRACK TO SLIP OVER CHANNELS. FASTEN TO CHANNELS WITH #10 X 3/4" LONG FLAT HEAD SELF TAPPING SCREWS AT EACH CHANNEL, TOP AND BOTTOM.

NOTCHED SUBFASCIA OVER W SHAPE BEAMS.
W10X22 BEAM, SEE STRUCTURAL FOR DETAILS
SEE FINISH SCHEDULE ON SHEET A6.4 FOR PAINT COLOR OF PAVILION

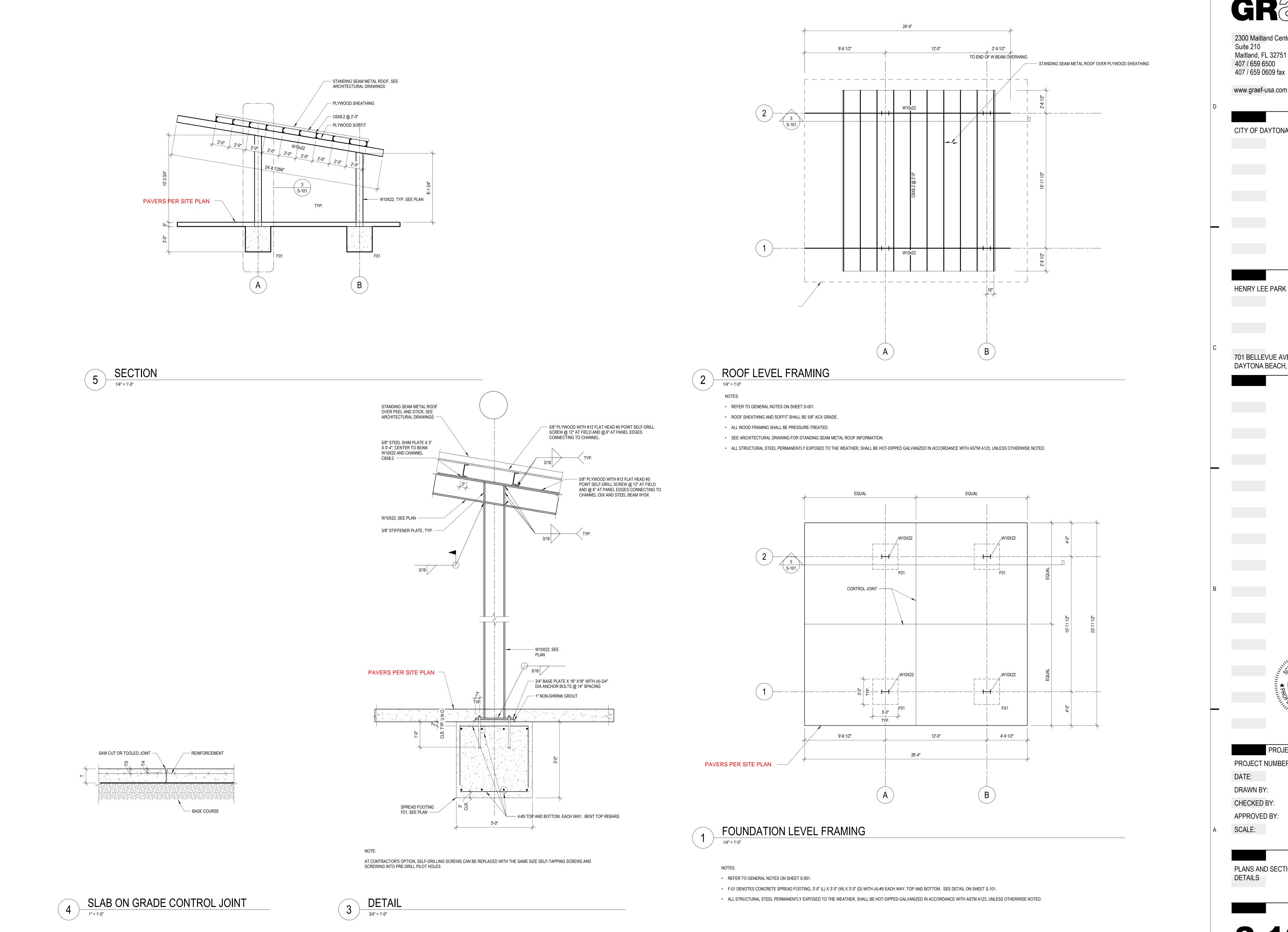








\nasnet nasai com\all\millti\shara\allnroi\OI \2019\2019\BIM\Central\2019_4103 01 Pavilion at Henry I ee Park-R18 rvt



\\gasnet.gasai.com\all\muli 10/17/2019 11:27:08 AM

GREF

2300 Maitland Center Parkway, Suite 210 Maitland, FL 32751 407 / 659 6500

www.graef-usa.com

CLIENT:

CITY OF DAYTONA BEACH, FL

PROJECT TITLE: HENRY LEE PARK PAVILION

701 BELLEVUE AVENUE

DAYTONA BEACH, FL 32114

ISSUE:

PROJECT INFORMATION:

PROJECT NUMBER: 2019-4103.01 10/16/2019

CHECKED BY:

AS NOTED

PLANS AND SECTION AND DETAILS

SHEET NUMBER:

SHEET TITLE: