

CITY OF HANAHAN Request for Bid

Solicitation Number:______Solicitation Date:______Proposal Submission Deadline:______Proposed Award Date:______

City of Hanahan Procurement 1255 Yeamans Hall Road Hanahan, South Carolina 29410 (843) 576-5254



CITY OF HANAHAN PROCUREMENT DEPARTMENT Kitty Farias: Purchasing Agent 1255 Yeamans Hall Road Hanahan, S.C. 29410

REQUEST FOR BID(S)

ELECTRICAL CONTRACTOR Hanahan Recreation and Parks Amphitheater

<u>PROPOSAL TITLE</u>: ELECTRICAL CONTRACTOR – AMPHITHEATER

PROPOSAL NUMBER: COH#-22520

<u>CLOSING DATE AND TIME</u>: March 26th, 2020

BID SECURITY, PERFORMANCE OR PAYMENT BONDS: Performance Bond

<u>CONTRACT</u>: **Project Only**

You are invited to submit a BID in accordance with the requirements of this solicitation, which are contained herein. It is requested that your proposal be submitted to the City of Hanahan Procurement Office not later than March 26, 2020 @ 2:00 P.M. EST (local time), at which time, depending on the nature of this BID, respondents request(s) may or may not be publicly identified. In the event of possible negotiation(s) with Bidders offers, prices may not be divulged at the time of an open announcement.

*Questions regarding this bid, must be submitted by March 23, 2020 at 12 P.M EST. Questions may be emailed to kfarias@cityofhanahan.com.

CONTACT:

Kitty Farias (843) 576-5254 EMAIL: kfarias@cityofhanahan.com

<u>PRE-PROPOSAL CONFERENCE:</u> Please contact Randy Moneymaker at (843) 266-0723 or email at <u>rmoneymaker@cityofhanahan.com</u> for an appt. to view the site. No pre-proposal conference will be held.

An official authorized to bind the Bidder must sign the bid proposal and it shall contain a statement to the effect that the proposal shall remain valid for a period of at least (ninety) 90 calendar days from the closing date for submission of Bid. The bid submittal must be submitted in a sealed envelope showing

the above proposal title, proposal number and closing date/time and Bidder's business name and address. This Request for Bid (BID) does not commit City of Hanahan to award a contract, to pay any cost incurred in the preparation of a bid proposal or to procure or contract for the articles of goods or services. The City of Hanahan reserves the right to accept or reject any or all Bids received as a result of this request, to negotiate with all qualified Bidders, or to cancel in part or in its entirety this proposal if it is in the best interest of the City to do so.

Bidders/Bidders can download a copy of the BID document and any amendments from the City of Hanahan Web Site (preferred) or request by email to <u>kfarias@cityofhanahan.com</u>:

WEB ADDRESS: https://cityofhanahan.com/government/administration/purchasing/

GO TO:

DEPARTMENTS
 ADMINISTRATION
 PURCHASING
 SOLICITATIONS

TABLE OF CONTENTS

SECTION 1	
GENERAL INFORMATION	3
SECTION 2	5
TERMS AND CONDITIONS	5
SECTION 3	14
REQUIREMENTS - SOW	14
SECTION 4	16
PROPOSAL TRANSMITTAL AND AGREEMENT	16
ATTACHMENT #1	17
PRICE PROPOSAL	17
ATTACHMENT #2	
NONCOLLUSION AFFIDAVIT OF BIDDER	
ATTACHED – EXHIBITS	19

SECTION 1 GENERAL INFORMATION

Bids will be considered as specified herein or attached hereto under the terms and conditions of this Request for Bids.

A proposal must be made in the official name of the firm or individual under which business is conducted (showing the official business address) and must be signed in black ink by a person duly authorized to legally bind the person, partnership, company, or corporation submitting the proposal.

Bidders are to include all applicable requested information and are encouraged to include any additional information they wish to be considered. Additional information shall be a separate section of the proposal and shall be identified as such.

Two (2) clearly identified originals of your bid are required. The proposal must be complete, clear and concise.

Bids will be received by City of Hanahan until March 26, 2020 at 2:00 P.M. on the closing date shown. Bids must be submitted to, or at the time, date and exact location specified to be considered. No late Bids, mailed, telegraphic, or telephone Bids will be accepted.

HAND CARRY/DELIVERY SERVICE TO:

City of Hanahan Procurement Office ATTN: Kitty Farias 1255 Yeamans Hall Road Hanahan, S.C. 29410

Bidder is required to have printed on the envelope or wrapping containing his Bid; Bidder's business name and address, the proposal title, proposal number and the proposal closing date and time. City of *Hanahan shall not be responsible for unidentified Bids*. Failure to do so can result in a non-responsive bid.

Bids may be withdrawn by Bidder prior to, but not after, the time set for the closing. A telegraphic or (Email) request is acceptable provided it is received before the closing.

All entries shall be entered in ink or type written and shall remain valid for a period of not less than ninety (90) calendar days. Mistakes may be crossed-out and corrections inserted adjacent thereto, and shall be initialed, in ink, by the person signing the proposal.

Offers, amendments thereto or withdrawal requests must be received by the time advertised for BID closing date to be timely filed. It is the Bidder's sole responsibility to ensure that the documents are received by the person (or office) at the time indicated in the solicitation document.

By submission of an offer, you are guaranteeing that all goods, workmanship and services meet the requirements of the solicitation during the contract period.

City of Hanahan reserves the right:

- To accept or reject any or all Bids received as a result of this solicitation, or to cancel in part or in its entirety this solicitation if it is in the best interest of the City to do so;
- To waive any or all informalities;
- To solicit additional information from the Bidders, or any one Bidder should City of Hanahan deem such information necessary;
- To consider modifications received at any time before the award is made, if such action is in the best interest of the City; and
- To negotiate contract terms, conditions and cost.

This contract will be awarded to the Bidder whose bid/proposal is within the competitive range and determined to be in the best interest of City of Hanahan.

The words "Contractor", "Vendor", "Bidder", "Bidder", "Consultant", "Proposer", Offerer, Contractor, are used interchangeably throughout this BID to define the companies submitting offers, and replace terms such as person(s), firm(s), or corporation(s).

The Bidder is responsible for clarifying any ambiguity, conflict, discrepancy; omission or other error in the BID, or it shall be deemed waived.

Failure to submit all required information may be determined as a non-responsive proposal.

This solicitation does not commit City of Hanahan to award a contract, to pay any cost incurred in the preparation of a proposal or to procure or contract for the articles of goods or services.

AMENDMENTS: If it becomes necessary to revise any part of this BID, an amendment will be posted on the Web Page at the address provided on the Cover Sheet. All amendments become part of the Request for Bids and are contractually binding **whether or not received by the Bidder**.

SECTION 2 TERMS AND CONDITIONS

CONTRACTOR LICENSE REQUIREMENT:

The contractor shall procure all permits and licenses and pay all charges and fees necessary and incidental to the lawful conduct of his business. He shall keep himself fully informed of existing and future Federal, State, and Local Laws, ordinances and regulations which in any manner affect the fulfillment of his contract and shall comply with the same.

INSURANCE:

The successful bidder shall procure, maintain, and provide proof of, insurance coverage for injuries to persons and/or property damage as may arise from or in conjunction with, the work performed on behalf of the City by the bidder, his agents, representatives, employees or subcontractors. Proof of coverage as contained herein shall be submitted ten (10) days prior to the commencement of work and such coverage shall be maintained by the bidder for the duration of the contract period; for occurrence policies.

General Liability

Coverage shall be as broad as: Comprehensive General Liability endorsed to include Broad Form, Commercial General Liability form including Products/Completed Operations.

Minimum Limits

General Liability:

	5
\$1,000,000	General Aggregate Limit
\$1,000,000	Products & Completed Operations
\$1,000,000	Personal and Advertising Injury
\$1,000,000	Each Occurrence Limit
\$50,000	Fire Damage Limit
\$5,000	Medical Expense Limit

Automobile Liability

Coverage sufficient to cover all vehicles owned, used, or hired by the bidder, his agents, representatives, employees or subcontractors.

Minimum Limits

Automobile Liability:							
\$1,000,000	Combined Single Limit						
\$1,000,000	Each Occurrence Limit						
\$5,000	Medical Expense Limit						

Workers' Compensation

Limits as required by the Workers' Compensation Act of SC. Employers Liability - \$1,000,000.

Professional Liability

Minimum limits are \$1,000,000 per occurrence.

Coverage Provisions

- 1. All deductibles or self-insured retention shall appear on the certificate(s) and shall appear on the certificate(s) and be subject to approval by the City. At the option of the City, either; the insurer shall reduce or eliminate such deductible or self-insured retention; or the bidder shall be required to procure a bond guaranteeing payment of losses and related claims expenses.
- 2. Failure to comply with any reporting provisions of the policy(s) shall not affect coverage provided by the City, its officers/officials/assigns/employees or volunteers.
- 3. The insurer shall agree to waive all rights of subrogation against the City, its' officers/officials/assigns/agents, employees or volunteers for any act, omission or condition of premises which the parties may be held liable by reason of negligence.
- 4. The bidder shall furnish the City certificates of insurance including endorsement affecting coverage. The certificates are to be signed by a person authorized by the insurance company(s) to bind coverage on its' behalf, if executed by a broker, notarized copy of authorization to bind, or certify coverage must be attached.
- 5. The City of Hanahan, its' officers/officials, employees, agents and volunteers shall be added as "additional insured" as their interests may appear. This provision does not apply to Professional Liability or Workers' Compensation/Employers Liability.
- 6. The Offeror's insurance shall be primary over any applicable insurance or self-insurance maintained by the City.
- 7. Shall provide thirty (30) days written notice to the City before any cancellation, suspension, or void of coverage in whole or part, where such provision is reasonable.
- 8. All coverage for subcontractors of the bidder shall be subject to all of the requirements stated herein.
- 9. All insurance shall be placed with insurers maintaining A.M. Best rating of no less than an A.

QUALITY ESTIMATES:

City of Hanahan does not guarantee to purchase any amount under the contract to be awarded. Estimated quantities are for the purposes of submitting proposals only and are not to be construed as a guarantee to purchase any amount.

SPECIFICATIONS:

Any deviation from specifications **must** be clearly indicated by offeror, otherwise, it will be considered that the bid proposal is in strict compliance. Proposals will be considered on other makes, models or brands having comparable quality, style, workmanship and performance characteristics. Alternate bid proposals offering lower quality or inferior performance will not be considered.

ACCEPTANCE OR REJECTION OF PROPOSALS:

The City of Hanahan reserves the right to accept or reject any or all proposals or parts of proposals, and to waive informalities therein.

TAXES:

Proposal prices shall be exclusive of state sales and federal excise taxes. Where the state or city government entities are not exempt from sales taxes on sales within their state, the contractor shall add the sales taxes on the billing invoice as a separate entry. The City of Hanahan is not tax exempt.

MODIFICATION OR WITHDRAWAL OF PROPOSALS:

Proposals may be modified or withdrawn prior to the time set for the opening of proposals. After the time set for the opening of proposals no proposal may be modified or withdrawn, unless done in response to a request for a "Best and Final Offer" from the City of Hanahan.

PATENTS, COPYRIGHTS, ETC.:

The Contractor shall release, indemnify and hold the Buyer, its officers, agents and employees harmless from liability of any kind or nature, including the Contractor's use of any copyrighted or uncopyrighted composition, secret process, patented or unpatented invention, article or appliance furnished or used in the performance of this contract.

AWARD:

The City of Hanahan *may* award multiple contracts as the result of this solicitation. Awards shall be made to the responsible offeror(s) whose bid proposal is determined to be the most advantageous to the City of Hanahan, taking into consideration price and the other evaluation factors that may be set forth in this solicitation.

NON-COLLUSION:

By signing the proposal/bid the offeror certifies that the proposal submitted, has been arrived at independently and has been submitted without collusion with, and without any agreement, understanding or planned common course of action with, any other vendor of materials, supplies, equipment or services described in the Request for Bid, designed to limit independent bidding or competition. (See Attached Statement of Non-Collusion).

CONTRACTOR PERSONNEL: The contractor shall enforce strict discipline and good order among the contractor's employees and other persons carrying out the contract. The contractor shall not permit employment of unfit persons or persons not skilled in tasks assigned to them.

ETHICS CERTIFICATE

By submitting an offer, the offeror certifies that the offeror has and will comply with, and has not, and will not, induce a person to violate **Title 8**, **Chapter 13** of the South Carolina Code of Laws, as amended (ethics act). The following statutes require special attention: **Section 8-13-700**, regarding use of official position for financial gain; **Section 8-13-705**, regarding gifts to influence action of public official; **Section**

8-13-720, regarding offering money for advice or assistance of public official; Sections **8-13-755** and **8-13-760**, regarding restrictions on employment by former public official; Section **8-13-775**, prohibiting public official with economic interests from acting on contracts; Section **8-13-790**, regarding recovery of kickbacks; Section **8-13-1150**, regarding statements to be filed by consultants; and Section **8-13-1342**, regarding restrictions on contributions by contractor to candidate who participated in awarding of contract.

The City may rescind any contract and recover all amounts expended as a result of any action taken in violation of this provision. If contractor participates, directly or indirectly, in the evaluation or award of public contracts, including without limitation, change orders or task orders regarding a public contract, contractor shall, if required by law to file such a statement, provide the statement required by **Section 8-13-1150** to the procurement officer at the same time the law requires the statement to be filed. [02-2A075-2]

CANCELLATION:

The City may cancel its participation upon thirty days (30) written notice, unless otherwise limited or stated in the terms and conditions of this solicitation. Cancellation may be in whole or in part. Any cancellation under this provision shall not affect the rights and obligations attending orders outstanding at the time of cancellation, including any right of and Purchasing Entity to indemnification by the contractor, rights of payment for goods/services delivered and accepted, and rights attending any warranty or default in performance in association with any order. Cancellation of the contract due to contractor default may be immediate.

DEFAULT AND REMEDIES:

Any of the following events shall constitute cause for the City of Hanahan to declare contractor in default of the contract: 1. Nonperformance of contractual requirements; 2. A material breach of any term or condition of this contract the City of Hanahan shall issue a written notice of default providing a period in which contractor shall have an opportunity to cure. Time allowed for cure shall not diminish or eliminate contractor's liability for liquidated or other damages. If the default remains, after contractor has been provided the opportunity to cure, the City of Hanahan may do one or more of the following: 1. Exercise any remedy provided by law; 2. Terminate this contract and any related contracts or portions thereof; 3. Impose liquidated damages; 4. Suspend contractor from receiving future proposal solicitations.

LAWS AND REGULATIONS:

Any and all supplies, services and equipment offered and furnished shall comply fully with all applicable Federal, State and City laws and regulations.

CONFLICT OF TERMS:

In the event of any conflict between these standard terms and conditions and any special terms and conditions which follow; the special terms and conditions shall govern.

HOLD HARMLESS:

The contractor shall release, protect, indemnify and hold the City of Hanahan and their respective, officers, agencies, employees, harmless from and against any damage, cost or liability, including reasonable attorney's fees for any or all injuries to persons, property or claims for money damages arising from acts or omissions of the contractor, his employees or subcontractors or volunteers.

RISK OF LOSS:

Contractor agrees to bear all risks of loss, injury or destruction of goods and materials ordered herein which occur prior to delivery and acceptance; and such loss, injury or destruction shall not release contractor from any obligation hereunder.

JURISDICTION

Contractor acknowledges that it is subject to the jurisdiction and process of the City of Hanahan as to all matters and disputes arising pursuant to the Agreement and the performance thereof, including any questions as to liability for taxes, licenses, or fees levied by the State or its political subdivisions. Contractor agrees to execute any and all agreements necessary to accomplish this provision.

AMENDMENTS:

The terms of this contract shall not be waived, altered, modified, supplemented or amended in any manner whatsoever without prior written approval of the designated City of Hanahan contract administrator.

ASSIGNMENT/SUBCONTRACT:

Contractor shall not assign, sell, transfer, subcontract or sublet rights, or delegate responsibilities under this contract, in whole or in part, **without the prior written approval** of the City of Hanahan designated contract administrator.

NOTE: If Contractor intends to hire subcontractors, they must be listed by the Contractor in the bid documents.

NONDISCRIMINATION:

The offeror agrees to abide by the provisions of Title VI and Title VII of the Civil Rights Act of 1964 (42 USC 2000e), which prohibit discrimination against any employee or applicant for employment, or any applicant or recipient of services, on the basis of race, religion, color, or national origin; and further agrees to abide by Executive Order No. 11246, as amended, which prohibits discrimination on basis of sex; 45 CFR 90 which prohibits discrimination on the basis of age, and Section 504 of the Rehabilitation Act of 1973, or the Americans with Disabilities Act of 1990 which prohibits discrimination on the basis of disabilities. The offeror further agrees to furnish information and reports to requesting State(s), upon request, for the purpose of determining compliance with these statutes. Offeror agrees to comply with each individual state's certification requirements, if any, as stated in the special terms and conditions. This contract may be canceled if the offeror fails to comply with the provisions of these laws and regulations. The offeror must include this provision in very subcontract relating to purchases by the States to ensure that subcontractors and vendors are bound by this provision.

ILLEGAL IMMIGRATION REFORM ACT COMPLIANCE: By submitting an offer, Bidder certifies that it will comply with the applicable requirements of Title 8, Chapter 14 of the South Carolina code of Laws (originally enacted as Section 3 of The South Carolina Illegal Immigration act, 2008 S.C. Act No. 280) and agrees to provide upon request any documentation required to establish either: (a) the applicability of Title 8, Chapter 14 to Bidder and any subcontractor or sub-subcontractors; or (b) the compliance with Title 8, Chapter 14 by Bidder and any subcontractors or sub-subcontractors. Pursuant to Section 8-14-60, "A person who knowingly makes or files any false, fictitious, or fraudulent document, statement, or report pursuant to this chapter is guilty of a felony and, upon conviction, must be fined within the discretion of the court or imprisoned for not more than five years, or both". Bidder agrees to include in any contracts with its subcontract to comply with the applicable requirements of Title 8, Chapter 14, and (b) include in any contracts with the sub-subcontractor is language requiring the sub-subcontractor is found not to be in compliance with the SC Immigration Reform Act [hereinafter "The Act"], the contractor agrees to fully indemnify the City

for any loss suffered by the City as a result of such contractor, subcontractor or sub-subcontractor's failure to comply with the Act.

FEDERAL, STATE AND LOCAL LAWS: The contractor assumes full responsibility and liability for compliance with any and all local, state and federal laws and regulations applicable to Contractor and his employees including, but not limited to, compliance with the EEO guidelines, the Occupational Safety and Health Act of 1970, and minimum wage guidelines.

SEVERABILITY:

If any provision of this contract is declared by a court to be illegal or in conflict with any law, the validity of the remaining terms and provisions shall not be affected; and the rights and obligations of the parties shall be construed and enforced as if the contract did not contain the particular provision held to be invalid.

PAYMENT:

Payment for completion of a contract is normally made within thirty (30) days following the date the entire order is delivered or the date a correct invoice is received, whichever is later. After forty-five (45) days the contractor may assess overdue account charges up to a maximum rate of one percent per month on the outstanding balance. Payments will be remitted by mail. Payments may be made via a State or political subdivision "Purchasing Card."

FORCE MAJEURE:

Neither party to this contract shall be held responsible for delay or default caused by fire, riot, acts of God and/or war which is beyond that party's reasonable control. CITY OF HANAHAN may terminate this contract after determining such delay or default will reasonably prevent successful performance of the contract.

HAZARDOUS CHEMICAL INFORMATION:

The contractor will provide one set of the appropriate material safety data sheet(s) and container label(s) upon delivery of a hazardous material to the user agency. All safety data sheets and labels will be in accordance with each participating state's requirements, if applicable.

FIRM PRICE:

Unless otherwise stated in the special terms and conditions, for the purpose of award, offers made in accordance with this solicitation must be good and firm for a period of ninety (90) days from the date of proposal opening. Prices must remain firm for the full term of the contract.

EXTENSION OF PRICES:

In the case of error in the extension of prices in the proposal, the unit prices will govern.

PROPOSAL PREPARATION COSTS: The City of Hanahan is not liable for any costs incurred by the offeror in proposal preparation.

CONFLICT OF INTEREST:

The contractor certifies that it has not offered or given any gift or compensation prohibited by the state laws of any the City of Hanahan participants to any officer or employee of the City of Hanahan to secure favorable treatment with respect to being awarded this contract.

CONTRACTOR LIABILITY: The contractor assumes full responsibility for all injuries to, or death of any person and for all damage to property, including property and employees of the City and for all claims, losses or expense which may in any way arise out of the performance of the work, whether caused by negligence or otherwise; and the contractor shall indemnify and save the City harmless from all claims, losses, expense, or suits for any such injuries, death or damages to property, and from all liens, losses, expenses, claims or causes of action of any sort which may arise out of the performance of the work, and shall defend, on behalf of the City and suit brought against the City for attorney's fees and for all other expenses incurred by the City in connection with or as a result of any such suit, claims, or loss. Under no circumstances and with no exception will City of Hanahan act as arbitrator between the contractor and any subcontractor. The contractor will be solely responsible for compliance with building code requirements, all dimensions, and all conditions relating to his work under this contract. Workmanship shall be first quality in every respect. All measures necessary to ensure a first-class job shall be taken.

INDEPENDENT CONTRACTOR:

The contractor shall be an independent contractor, and as such shall have no authorization, express or implied to bind the City of Hanahan to any agreements, settlements, liability or understanding whatsoever, and agrees not to perform any acts as agent for City of Hanahan, except as expressly set forth herein.

DEBARMENT:

The contractor certifies that neither it nor its principals are presently debarred, suspended, proposed for debarment, declared ineligible, or voluntarily excluded from participation in this transaction (contract) by any governmental department or agency. If the contractor cannot certify this statement, attach a written explanation for review by City of Hanahan.

GOVERNING LAW:

This procurement and the resulting agreement shall be governed by and construed in accordance with the laws of the city and state sponsoring and administering the procurement. The construction and effect of any Participating Addendum or order against the contract(s) shall be governed by and construed in accordance with the laws of the Participating Entity's City and State. Venue for any claim, dispute or action concerning an order placed against the contract(s) or the effect of a Participating Addendum shall be in the Purchasing Entity's City and State.

[Next Page]

ENTIRE AGREEMENT:

This Agreement, and any attached exhibits hereto, and the solicitation documents, if any, constitute the entire Agreement between the parties and shall not be amended, altered or changed except after prior written approval from the City of Hanahan Procurement Office, in compliance with the S.C. Consolidated Procurement Code, and by written agreement, signed by the parties.

Accepted and executed the date stated above.

VENDOR/OFFEROR:

SECTION 3 REQUIREMENTS - SOW

SCOPE:

Upgrading electrical services at the Hanahan Amphitheater from single phase to a three phase 600-amp service. Please see attached Exhibit's for information regarding this bid request. Site visit is necessary.

For a site visit to view and inspect needed materials and labor required before submitting a quote, please contact Randy Moneymaker – Information below.

Contact Information:

Randy Moneymaker 3100 Mabeline Rd. Hanahan, SC 29410 (843) 266-0723 email: <u>rmoneymaker@cityofhanahan.com</u>

• Please include any detailed explanation of services offered, as they relate to the City Requirements provided herein, and your recommended approach to addressing the City needs.

License and Permits

The contractor must be bonded and obtain all applicable licenses, and promptly pay all taxes required by the State of South Carolina, and/or City of Hanahan. Contractor is required to be licensed as a General Contractor by the State of South Carolina and shall supply a copy of all licensing.

Transmittal Letter

The transmittal letter and attachments must include:

- Name of the firm responding, including mailing address, telephone number, fax number and email address.
- A statement that the offer submitted as a result of this solicitation is binding on the Bidder for ninety (90) calendar days following the BID due date.
- Signed by authorized person.
- Licenses and Certificates held by you and/or your company
- Executed/Signed Terms and Conditions
- Proposal Transmittal Agreement
- Price Proposal Cost Sheet must be in a separate envelope
- Statement of Non-Collusion

[Next Page]

SECTION 4 PROPOSAL TRANSMITTAL AND AGREEMENT

The undersigned, having fully familiarized himself with the information contained within this Request for Bids, (including the Invitation Notice, Instructions to Bidders, General Conditions, Special Conditions (if applicable), Requirements, Bid Sheets, Affidavits of Bidder, and subsequently received written Amendment as listed below), submit the attached proposal. I verify (to the best of my knowledge and belief) this proposal to be true and correct. All requirements of the Request for Bids are hereby incorporated into the bid/proposal submitted and shall be incorporated by reference into the purchase contract or Agreement.

Respectfully submitted by:	
	(FIRM NAME)
Signature:	
Representative Name:	
Title:	
Address:	
Date:	
Telephone No:	
Fax Number:	
Email:	

ATTACHMENT #1 PRICE PROPOSAL

"ELECTRICAL CONTRACTOR-AMPHITHEATER"

Please provide sufficient detail to show all cost. (Detail cost <u>must</u> be submitted in a separate sheet and envelope and attached with this Section Sheet).

<u>Note</u>: The SOW is not a comprehensive list of all Work Materials or labor that will be required. Contractor must visit site to ascertain materials and scope of work that may be in addition to what is listed in this bid document. See Exhibits A, B and C.

Company Name

Representative

Signature of Authorized Representative

ATTACHMENT #2 NONCOLLUSION AFFIDAVIT OF BIDDER

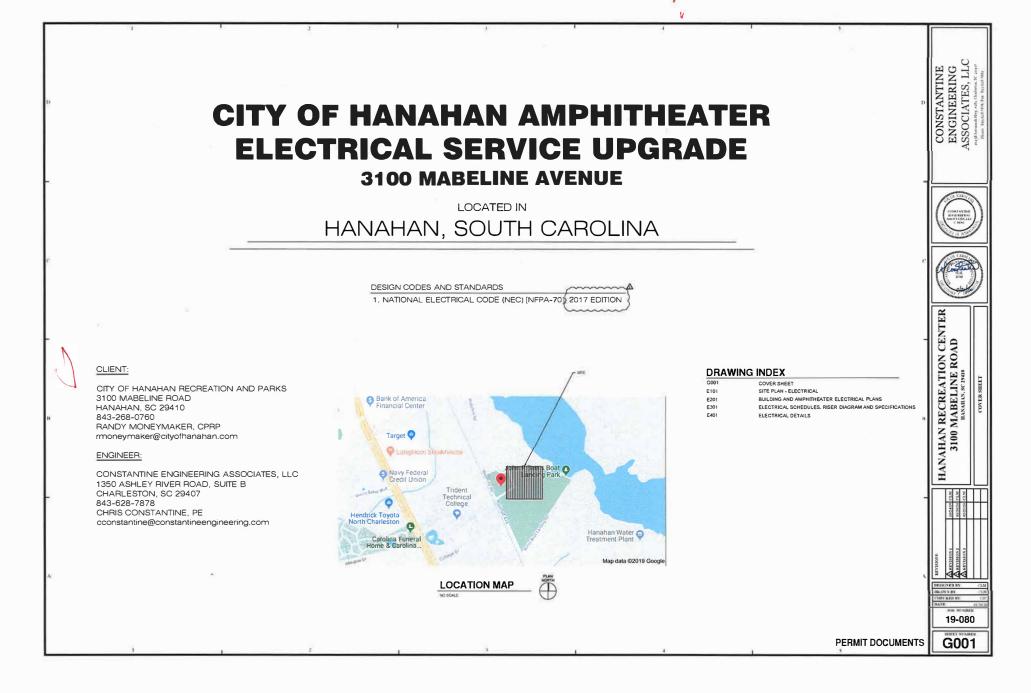
- (1) He is ______ (owner, partner, officer, representative or agent) of ______, the Bidder that has submitted the attached Proposal:
- (2) He is fully informed regarding the preparation and contents of the attached Proposal and of all pertinent circumstances regarding such Bids:
- (3) Such Proposal is genuine and is not a collusive or sham Proposal;
- (4) Neither the said Bidder not any of its officers, partners, owners, agents, representatives, employees or parties in interest, including this affidavit, has in any way colluded, conspired, connived or agreed, directly or indirectly with any other Bidder, firm or person to submit a collusive or sham Proposal in connection with the Contract for which the attached Proposal has been submitted or to refrain from quoting in connection with such Contract, or has in any manner directly or indirectly, sought by agreement or collusion or communication or conference with any other Bidder, firm or person to fix the price or prices in the attached Proposal or of any other Bidder, or to fix any overhead, profit or cost element of the Proposal price or the Proposal price of any other Bidder or to secure through any collusion, conspiracy, connivance or unlawful agreement any advantage against the City of Berkeley, South Carolina, or any person interested in the proposed contract; and
- (5) The price or prices quoted in the attached Proposal are fair and proper and are not tainted by any collusion, conspiracy, connivance or unlawful agreement on the part of the Bidder or any of its agents, representatives, owners, employees, or parties in interest, including this affidavit.

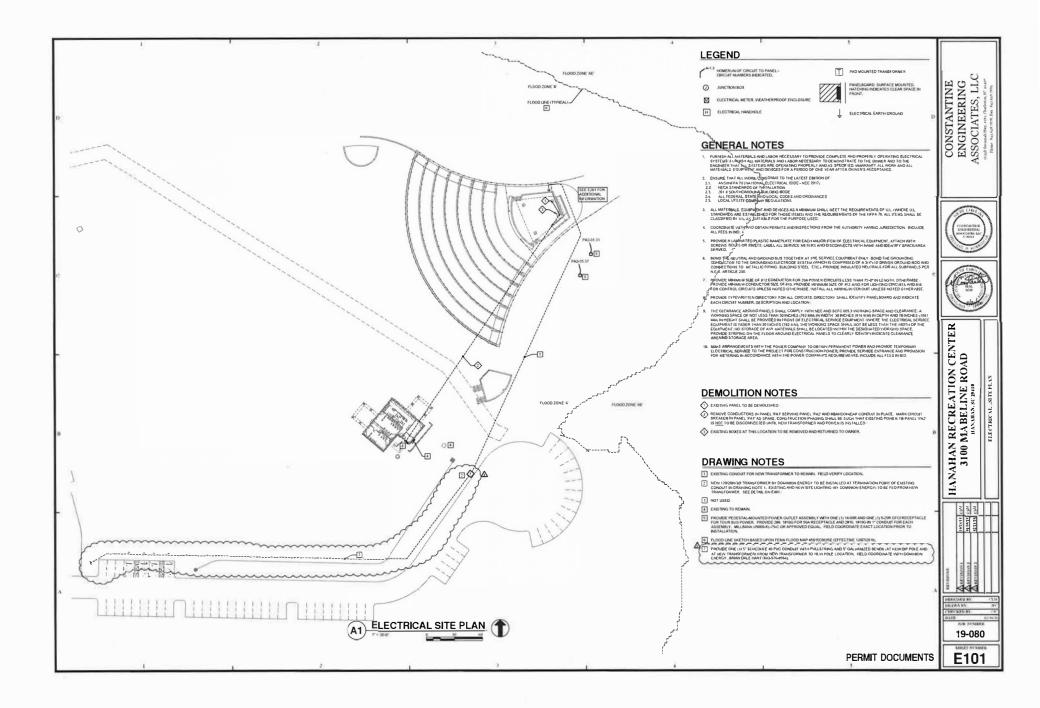
SIGNED: _____

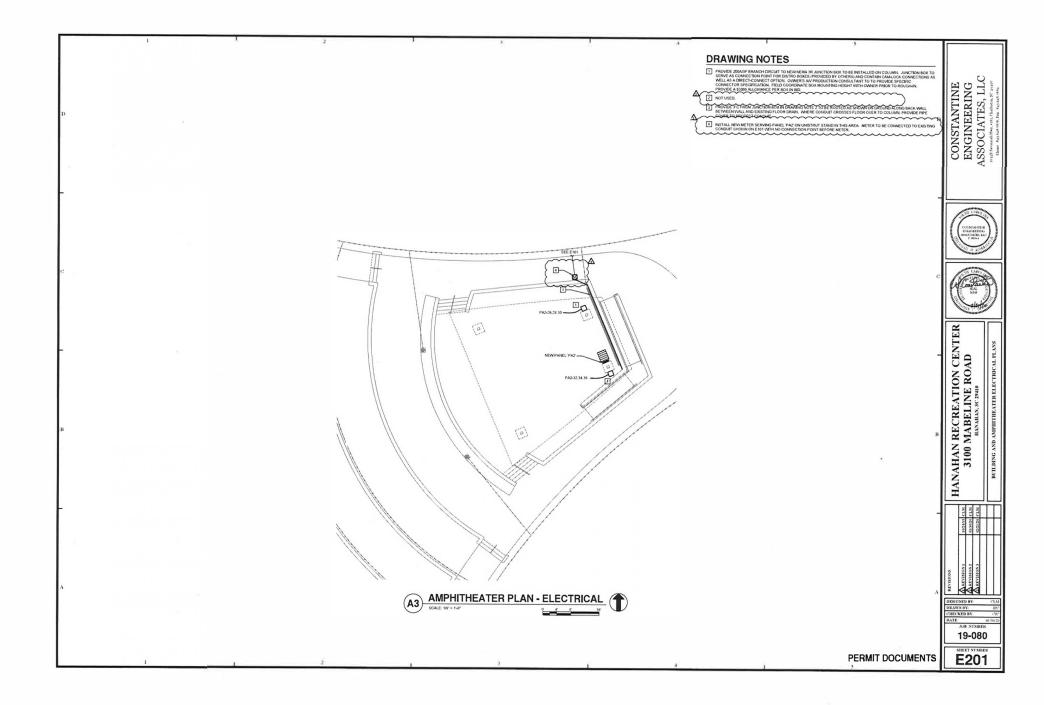
TITLE: _____

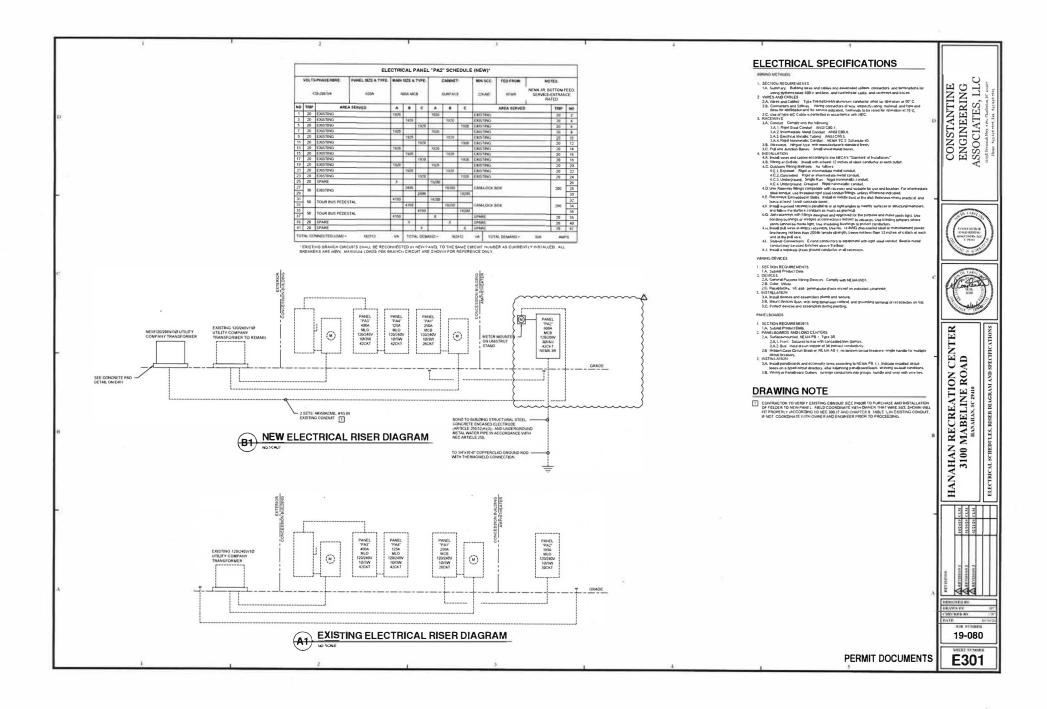
EXHIBITS [A-B]

EXHIBIT "A"













EXHIBIT "B"





Recreational Vehicle Park

Electrical Products & Accessories



Milbank Manufacturing | 4801 Deramus Ave., Kansas City, MO 64120 | 877 483 5314 | milbankworks com

Milbank Overview

Energy At Work since 1927


Milbank designs and manufactures electrical solutions that move and manage power for the residential, commercial, industrial, utility and transportation sectors. With more than 90 years of expertise in electrical engineering design and manufacturing, Milbank's portfolio includes metering equipment, enclosures and enclosed controls. Founded in 1927, Milbank is a family-owned, American manufacturer headquartered in Kansas City, Mo. For more information, please visit milbankworks.com.

METERING



As a market leader in electrical metering equipment, Milbank has set the standard for quality since 1927. Hundreds of configurations are available, including many sizes, knockout configurations, terminal configurations, bypass options, hubs, locks and connectors. Milbank has the socket you need with thousands of active products to meet your utility's requirements.

ENCLOSURES



Milbank's line of enclosures include commercial junction boxes, panel mount enclosures, transformer cabinets, wireway, and troughs. Built with high-quality craftsmanship and materials which meet or exceed industry standards, Milbank enclosures are made to protect controls and equipment from dust, dirt and other harmful elements found in a wide variety of environments based on various NEMA rating Milbank offers.



Milbank doesn't just build empty enclosures. We can deliver the entire package, complete with custom control equipment built to your exact specifications by our engineers. Milbank enclosed controls are an attractive, secure, easy to install and cost-effective solution when underground remote site power distribution and control equipment is required, replacing unsightly and inefficient strut and backboard structures.



Please consult serving utility for their requirements prior to ordering or installing, as specifications and approvals vary by utility, and may require local electrical inspector approval. All installations must be installed by a licensed electrician and must comply with all national and local codes, laws and regulations. Milbank reserves the right to make changes in specifications and features shown without notice or obligation.



Milbank Manufacturing | 4801 Deramus Ave., Kansas City, MO 64120 | 877.483.5314 | milbankworks.com

Table of Contents

Millennium Series RV Power Outlets

Unmetered Surface Mount Power Outlets	4–5
Metered Surface Mount Power Outlets	6–7
Unmetered Power Outlet Pedestals	8–9
Metered Power Outlet Pedestals	10–13
Accessories and Replacement Parts 1	14–19

Voyager Series RV Pedestal Power Outlets

Product Specifications and Details 20	-21
Accessories and Replacement Parts 22	-23

Miscellaneous

Dry Type Transformers	1-25
Pad Mount Panel Boards	
Terminal Boxes	27
Energization Information	28
Index	

Please consult serving utility for their requirements prior to ordering or installing, as specifications and approvals vary by utility, and may require local electrical inspector approval. All installations must be installed by a licensed electrician and must comply with all national and local codes, laws and regulations. Milbank reserves the right to make changes in specifications and features shown without notice or obligation.




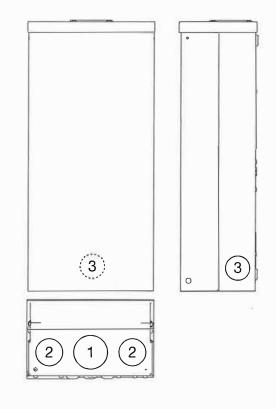
, Milbank Manufacturing | 4801 Deramus Ave., Kansas City, MO 64120 | 877.483.5314 | milbankworks.c

4 MILLENNIUM SERIES SURFACE MOUNT POWER OUTLETS

Surface Mount Power Outlet

125 Amps | Unmetered | 120/240 VAC





Specifications

- UL listed 125 Amps, 120/240 Volt, 1Ø power outlet.
- Short circuit current withstand rating 10,000 RMS symmetrical amperes.
- Type 3R welded enclosure for durable outdoor use.
- Enclosure constructed with galvanized 16 gauge steel.
- ANSI 61 grey polyester powder coat finish.
- Convenient concentric knock-out configurations and mounting embosses.
- Hub opening with closure plate allows for meter retrofit.
- Wire terminations accept copper or aluminum conductors for loop feed wiring. Line: (2) 1/0-#12 Ground: (2) 1/0-#14 & (4) #6-#14 Neutral: (2) 1/0-#14 & (4) #6-#14
- Six circuit plated copper interior accepts standard plug-in type circuit breakers. Rated up to 125 Amps.
- Three position self-grounded receptacle bridge accepts most standard NEMA receptacles with mounting plates.
- Components factory wired with stranded copper wire.
- Lockable hinge cover and dead front are removable for installation and maintenance. Stay-open hinge cover has safety interlock on dead front. Dead front cover must be removed before hinge cover can be removed.



Please consult serving utility for their requirements prior to ordering or installing, as specifications and approvals vary by utility, and may require local electrical inspector approval. All installations must be installed by a licensed electrician and must comply with all national and local codes, laws and regulations. Milbank reserves the right to make changes in specifications and features shown without notice or obligation.

Milbank Manufacturing | 4801 Deramus Ave., Kansas City, MO 64120 | 877.483.5314 | milbankworks.c

Surface Mount Power Outlet

125 Amps | Unmetered | 120/240 VAC



125 Amps | Surface Mount Power Outlets

Catalog	Receptacle	Circuit Breaker	Loop	Connectors -	Dimensions			Knockouts		
Number	Configuration	Configuration	onfiguration Feed Line		D"	W"	H"	1	2	3
U5000-XL	: — :		Yes	(2) 1/0-#12	8½	81⁄s	19¼	2	11/2	11/4
U5000-XL-332	A	W	Yes	(2) 1/0-#12	5½	81/8	19¼	2	11/2	11/4
U5000-XL-41	В	X	Yes	(2) 1/0-#12	5⅓	81/8	19¼	2	1½	11⁄4
U5000-XL-55	С	Y	Yes	(2) 1/0-#12	5⅓	81/8	191⁄4	2	11/2	11/4
U5000-XL-75	D	Z	Yes	(2) 1/0-#12	5⅓	81/8	191⁄4	2	11/2	11/4

Receptacle Configurations

А	В	С	D
(2) TT30R, (1) 5-20R GFI	(1) TT30R, (1) 5-20R GFI	(1) 14-50R, (1) 5-20R GFI	(1) 14-50R, (1) TT30R, (1) 5-20R GFI

Circuit Breaker Configurations

W	X	Y	Z
(2) 30A, 1P, 120V (1) 20A, 1P, 120V	(1) 30A, 1P, 120V (1) 20A, 1P, 120V	(1) 50A, 2P, 120/240V (1) 20A, 1P, 120V	(1) 50A, 2P, 120/240V (1) 30A, 1P, 120V (1) 20A, 1P, 120V

Notes

• 20 Amps GFI receptacles are weather resistant and tamper resistant.

Please consult serving utility for their requirements prior to ordering or installing, as specifications and approvals vary by utility, and may require local electrical inspector approval. All installations must be installed by a licensed electrician and must comply with all national and local codes, laws and regulations. Milbank reserves the right to make changes in specifications and features shown without notice or obligation.

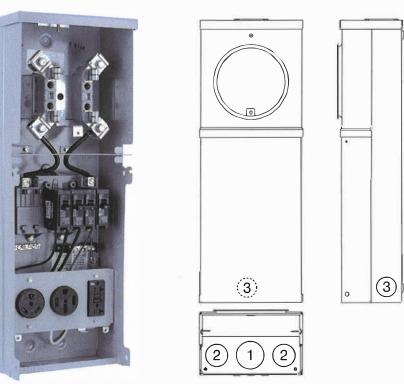


Milbank Manufacturing | 4801 Deramus Ave., Kansas City, MO 64120 | 877,483.5314 | milbankworks.com

MILLENNIUM SERIES SURFACE MOUNT POWER OUTLETS

Surface Mount Power Outlets

125 Amps | Metered | 120/240 VAC



Loop feed not available

U5100-XL-75

Specifications

- UL listed 125 Amps, 120/240 Volt—1Ø power outlet.
- Short circuit current withstand rating 10,000 RMS symmetrical amperes.
- Type 3R welded enclosure for durable outdoor use.
- Enclosure constructed with galvanized 16 gauge steel.
- ANSI 61 grey polyester powder coat finish.
- Convenient concentric knock-out configurations and mounting embosses.
- Hub opening with closure plate.
- Wire terminations accept copper or aluminum conductors. Loop feed not available.
- Line: (2) #6-250 kcmil Ground: (2) 1/0-#14 & (4) #6-#14 Neutral: (2) 1/0-#14 & (4) #6-#14
- Six circuit plated copper interior accepts standard plug-in type circuit breakers. Rated up to 125 Amps.
- Three position self-grounded receptacle bridge accepts most standard NEMA receptacles with mounting plates.
- Four terminal, ring type meter socket with aluminum sealing ring. Ringless type meter socket available. Use U5101 prefix.
- Components factory wired with stranded copper wire.
- Lockable hinge cover and dead front are removable for installation and maintenance. Stay-open hinge cover has safety interlock on dead front. Dead front must be removed before hinge cover can be removed.
- LED or fluorescent site light kits available. Factory or field installable. See accessories page.
- Unit weight: 26 lbs.



Please consult serving utility for their requirements prior to ordering or installing, as specifications and approvals vary by utility, and may require local electrical inspector approval. All installations must be installed by a licensed electrician and must comply with all national and local codes, laws and regulations. Milbank reserves the right to make changes in specifications and features shown without notice or obligation.

Milbank Manufacturing | 4801 Deramus Ave., Kansas City, MO 64120 | 877.483.5314 | milbankworks.com

Surface Mount Power Outlets

125 Amps | Metered | 120/240 VAC

125 Amps | Surface Mount Power Outlets

Catalog	Meter	Receptacle	Circuit Breaker	Loop	Loop	eaker Loop	Connectors -	Dir	mensi	ons	Kn	ocko	uts
Number	Туре	Configuration	Configuration	Feed	Feed Line		W"	H"	1	2	3		
U5100-XL	Ring Type			No	#6-250	5⅓	81/8	25	2	1½	11/4		
U5101-XL	Ringless			No	#6-250	5⅓	81/8	25	2	1½	11/4		
U5100-XL-41	Ring Type	А	х	No	#6-250	51⁄s	81/8	25	2	1½	11/4		
U5100-XL-55	Ring Type	В	Y	No	#6-250	51⁄s	81/8	25	2	1½	11/4		
U5100-XL-75	Ring Type	С	Z	No	#6-250	51⁄s	81/8	25	2	1½	11/4		

Receptacle Configurations

A	В	С
(1) TT30R, (1) 5-20R GFI	(1) 14-50R, (1) 5-20R GFI	(1) 14-50R, (1) TT30R, (1) 5-20R GFI

Circuit Breaker Configurations

Х	Υ	Z		
(1) 30A, 1P, 120V (1) 20A, 1P, 120V	(1) 50A, 2P, 120/240V (1) 20A, 1P, 120V	(1) 50A, 2P, 120/240V (1) 30A, 1P, 120V (1) 20A, 1P, 120V		

Notes

- 20 Amps GFI receptacles are weather resistant and tamper resistant.
- 20 Amps GFI required at each RV site by UL and NEC 551-71.
- LED or fluorescent site light kits available. Factory or field installable. See accessories page.
- Contact factory for additional configurations not shown here.

Please consult serving utility for their requirements prior to ordering or installing, as specifications and approvals vary by utility, and may require local electrical inspector approval. All installations must be installed by a licensed electrician and must comply with all national and local codes, laws and regulations. Milbank reserves the right to make changes in specifications and features shown without notice or obligation.



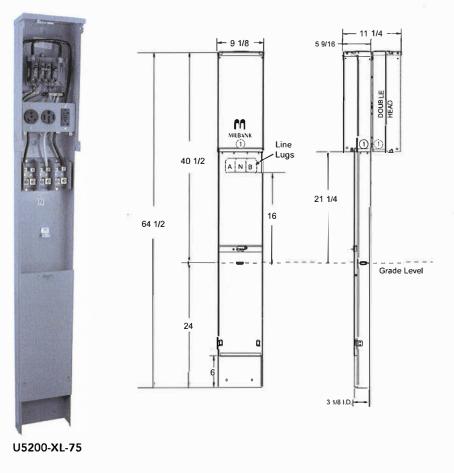
Milbank Manufacturing | 4801 Deramus Ave., Kansas City, MO 64120 | 877.483.5314 | milbankwoi

MILLENNIUM

SERIES SURFACE MOUNT POWER OUTLETS MILLENNIUM SERIES POWER OUTLET PEDESTALS

Power Outlet Pedestals

125 Amps | Unmetered | 120/240 VAC



Specifications

- UL listed 125 Amps, 120/240 Volt—1Ø power outlet.
- Short circuit current withstand rating 10,000 RMS symmetrical amperes.
- Type 3R welded enclosure for durable outdoor use.
- Enclosure constructed with galvanized 16 gauge steel.
- Direct burial or pad mounted post constructed with 16 gauge galvanized steel. Two removable front covers for ease of installation. Accepts up to (3) 2 1/2" conduits.
- ANSI 61 grey polyester powder coat finish.
- Convenient concentric knock-out configurations.
- Hub opening with closure plate allows for meter retrofit.
- Wire terminations accept copper or aluminum conductors for loop feed wiring.

- Line: (2) #6-350 kcmil per phase, ground: (2) #14-2/0, neutral: (2) #6-350 kcmil
- Six circuit plated copper interior accepts standard plug-in type circuit breakers. Rated up to 125 Amps.
- Three position self-grounded receptacle bridge accepts most standard NEMA receptacles with mounting plates.
- Components factory wired with stranded copper wire.
- Lockable hinge cover and dead front are removable for installation and maintenance. Stay-open hinge cover has safety interlock on dead front. Deadfront must be removed before hinge cover can be removed.
- LED or fluorescent site light kits available. Factory or field installable. See accessories page.
- Unit weight single: 48 lbs., double: 70 lbs.



Please consult serving utility for their requirements prior to ordering or installing, as specifications and approvals vary by utility, and may require local electrical inspector approval. All installations must be installed by a licensed electrician and must comply with all national and local codes, laws and regulations. Milbank reserves the right to make changes in specifications and features shown without notice or obligation.

Milbank Manufacturing | 4801 Deramus Ave., Kansas City, MO 64120 | 877.483.5314 | milbankworks.

Power Outlet Pedestals

125 Amps | Unmetered | 120/240 VAC



125 Amps | Unmetered Power Outlet Pedestals

Catalog	Mounting	Powerheads	Receptacle	Circuit Breaker	Loop	Connectors (Line)	Dimensions			Knockouts
Number	Туре	Powerneads	Configuration	Configuration	Feed		D"	W"	H"	1
U5200-XL	Direct Burial	Single	-		Yes	#6-350	5%16	811/16	64½	11⁄4
U5200-XL-332	Direct Burial	Single	A	W	Yes	#6-350	5%16	811/16	64½	11⁄4
U5200-XL-41	Direct Burial	Single	В	Х	Yes	#6-350	5%16	8' <i>1</i> /16	64½	11⁄4
U5200-XL-55	Direct Burial	Single	С	Y	Yes	#6-350	5%16	8' <i>1</i> /16	64½	11⁄4
U5200-XL-75	Direct Burial	Single	D	Z	Yes	#6-350	5%16	811⁄16	64½	11⁄4
U5210-XL	Pad Mount	Single	<u></u> *		Yes	#6-350	5%16	811⁄16	40½	11⁄4
U5220-XL	Direct Burial	Double	Ĩ,	—	Yes	#6-350	111⁄4	811/16	64½	11⁄4
U5220-XL-41	Direct Burial	Double	В	Х	Yes	#6-350	111⁄4	811/16	64½	1¼
U5220-XL-75	Direct Burial	Double	D	Z	Yes	#6-350	11¼	811⁄16	64½	1¼
U5230-XL	Pad Mount	Double			Yes	#6-350	111⁄4	811/16	40½	1¼

Receptacle Configurations

A	В	C	D	
(2) TT30R, (1) 5-20R GFI	(1) TT30R, (1) 5-20R GFI	(1) 14-50R, (1) 5-20R GFI	(1) 14-50R, (1) TT30R, (1) 5-20R GFI	

Circuit Breaker Configurations

W	X	Y	Z		
(2) 30A, 1P, 120V (1) 20A, 1P, 120V			(1) 50A, 2P, 120/240V (1) 30A, 1P, 120V (1) 20A, 1P, 120V		

Notes

- 20 Amps GFI receptacles are weather resistant and tamper resistant.
- 20 Amps GFI required at each RV site by UL and NEC 551-71.
- LED or fluorescent site light kits available. Factory or field installable. See accessories page.
- Contact factory for additional configurations not shown here.

Please consult serving utility for their requirements prior to ordering or installing, as specifications and approvals vary by utility, and may require local electrical inspector approval. All installations must be installed by a licensed electrician and must comply with all national and local codes, laws and regulations. Milbank reserves the right to make changes in specifications and features shown without notice or obligation.

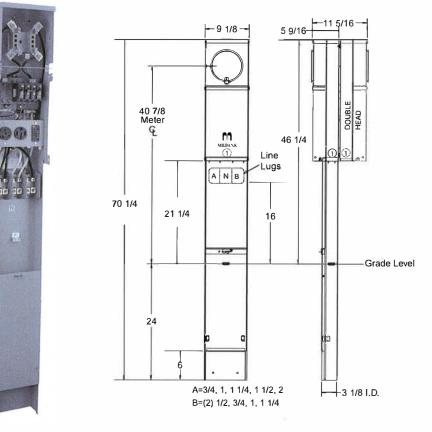


Milbank Manufacturing | 4801 Deramus Ave., Kansas City, MO 64120 | 877.483.5314 | milbankworks.c

1O MILLENNIUM SERIES POWER OUTLET PEDESTALS

Power Outlet Pedestals

125 Amps | Metered | 120/240 VAC



U5300-O-75

Specifications

- UL listed 125 Amps, 120/240 volts—1Ø power outlet.
- Short circuit current withstand rating 10,000 RMS symmetrical amperes.
- Type 3R welded enclosure for durable outdoor use.
- Enclosure constructed with galvanized 16 gauge steel.
- Direct burial or pad mounted post constructed with 16 gauge galvanized steel. Two removable front covers for ease of installation. Accepts up to (3) 2 1/2" conduits.
- ANSI 61 grey polyester powder coat finish.
- Wire terminations accept copper or aluminum conductors for loop feed wiring. Line: (2) #6-350 kcmil per phase Ground: (2) #14-2/0 Neutral: (2) #6-350 kcmil
- Six circuit plated copper interior accepts standard plug-in type circuit breakers. Rated up to 125 Amps.

- Three position self-grounded receptacle bridge accepts most standard NEMA receptacles with mounting plates.
- Four terminal, drawn ring type meter socket with aluminum sealing ring.
- Components factory wired with stranded copper wire.
- Lockable hinge cover and dead front are removable for installation and maintenance. Stay-open hinge cover has safety interlock on dead front. Dead front must be removed before hinge cover can be removed.
- LED or fluorescent site light kits available. Factory or field installable. See accessories page.
- Unit weight single: 53 lbs., double: 80 lbs.



Please consult serving utility for their requirements prior to ordering or installing, as specifications and approvals vary by utility, and may require local electrical inspector approval. All installations must be installed by a licensed electrician and must comply with all national and local codes, laws and regulations. Milbank reserves the right to make changes in specifications and features shown without notice or obligation.

Milbank Manufacturing | 4801 Deramus Ave., Kansas City, MO 64120 | 877.483.5314 | milbankw

Power Outlet Pedestals

125 Amps | Metered | 120/240 VAC

125 Amps | Metered Power Outlet Pedestals

Catalog	Mounting	Powerheads	Receptacle	Circuit Breaker	Loop	op Connectors ed (Line)	Dimensions			Knockouts
Number	Туре	Powerneads	Configuration	Configuration	Feed		D"	W"	H"	1
U5300-O	Direct Burial	Single	_		Yes	#6-350	5¥1₀	811/16	70¼	11⁄4
U5300-O-41	Direct Burial	Single	А	Х	Yes	#6-350	55⁄16	81 <i>1</i> /16	70¼	1¼
U5300-O-55	Direct Burial	Single	В	Y	Yes	#6-350	55/16	811/16	70¼	1¼
U5300-O-75	Direct Burial	Single	С	Z	Yes	#6-350	5⁵⁄1₀	81 <i>1</i> /16	70¼	1¼
U5310-O	Pad Mount	Single	—		Yes	#6-350	55/16	8 ¹ 1⁄16	46¼	1¼
U5320-O	Direct Burial	Double		-	Yes	#6-350	113/16	811/16	701⁄4	1¼
U5320-O-75	Direct Burial	Double	С	Z	Yes	#6-350	113/16	811/16	701/4	11⁄4
U5330-O	Pad Mount	Double	-	ľ	Yes	#6-350	113/16	811/16	461/4	11⁄4

Receptacle Configurations

A	В	С
(1) TT30R, (1) 5-20R GFI	(1) 14-50R, (1) 5-20R GFI	(1) 14-50R, (1) TT30R, (1) 5-20R GFI

Circuit Breaker Configurations

X	Υ	Z			
(1) 30A, 1P, 120V (1) 20A, 1P, 120V	(1) 50A, 2P, 120/240V (1) 20A, 1P, 120V	(1) 50A, 2P, 120/240V (1) 30A, 1P, 120V (1) 20A, 1P, 120V			


Notes


- 20 Amps GFI receptacles are weather resistant and tamper resistant.
- 20 Amps GFI required at each RV site by UL and NEC 551-71.
- LED or fluorescent site light kits available. Factory or field installable. See accessories page.
- Contact factory for additional configurations not shown here.

Please consult serving utility for their requirements prior to ordering or installing, as specifications and approvals vary by utility, and may require local electrical inspector approval. All installations must be installed by a licensed electrician and must comply with all national and local codes, laws and regulations. Milbank reserves the right to make changes in specifications and features shown without notice or obligation.



Milbank Manufacturing | 4801 Deramus Ave., Kansas City, MO 64120 | 877.483.5314 | milbank

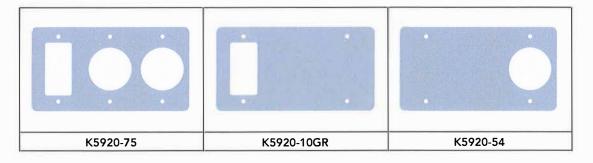


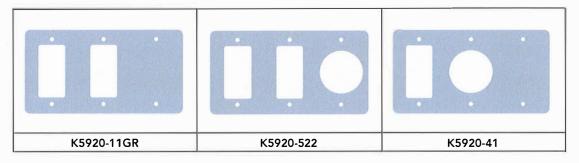


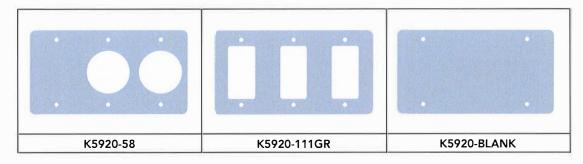
14 REPLACEMENT RECEPTACLE PLATES

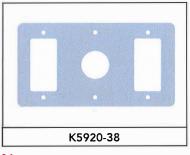
Replacement Receptacle Plates

For Millennium Series RV Products









Notes

• For application details, consult factory.



Lighting Accessories For Millennium Series RV Products

Internal Light Kits for Unmetered Power Outlets (U5000 & U5200)

Application	Internal light kit for unmetered power outlets					
Features	Includes 5-watt fluorescent or LED lamps, socket, lamp shield and opaque hinge cover lens. Factory wired to 20 Amps GFI circuit. May be wired to separate 20 Amps circuit breaker. Order Q120 separately. Cover on unmetered power outlet is 19%" in height.					
Ordering	Order with -L suffix (after catalog number) for factory installed fluorescent and -LD for factory installed LED. Order catalog number K5411 for field installed 5-watt fluorescent lamps. Order catalog number K6212 for field installed LED lamps.					



Ìđ

Internal Light Kits for Metered Power Outlets (U5100 & U5300)

Application	Internal light kit for metered power outlets	
Features	Includes 5-watt fluorescent or LED lamps, socket, lamp shield and opaque hinge cover lens. Factory wired to 20 Amps GFI circuit. May be wired to separate 20 Amps circuit breaker. Order Q120 separately. Cover on unmetered power outlet is 15¼" in height.	
Ordering	Order with -L suffix (after catalog number) for factory installed fluorescent and -LD for factory installed LED. Order catalog number K5412 for field installed 5-watt fluorescent lamps. Order catalog number K6213 for field installed LED lamps.	

Photoelectric Light Control Kit

Application	Photoelectric light control kit for K5411 , K5412 , K6212 , K6213 light kits.	
Features	2.5 Amps, 120 volt photo electrical control wired in series with K5411, K5412, K6212, K6213 light kits.	A
Ordering	Order with -LPC suffix for factory installed fluorescent light and PE control. Order with -LDP suffix for factor installed LED light and PE control Order catalog number K5413 for field installed.	

WARNING!

Always disconnect power prior to installing these devices.

Please consult serving utility for their requirements prior to ordering or installing, as specifications and approvals vary by utility, and may require local electrical inspector approval. All installations must be installed by a licensed electrician and must comply with all national and local codes, laws and regulations. Milbank reserves the right to make changes in specifications and features shown without notice or obligation.



Milbank Manufacturing | 4801 Deramus Ave., Kansas City, MO 64120 | 877.483.5314 | milbankwo

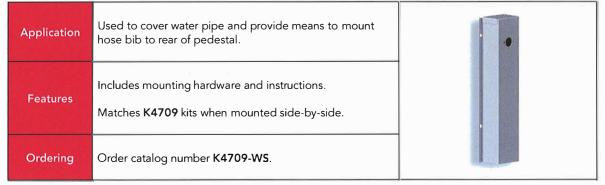
Telecom and Pedestal Accessories

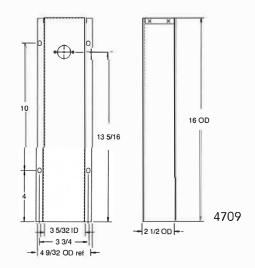
For Millennium Series RV Products

Telephone and Cable TV Kit

Application	Mounts to rear of pedestal series U5200 and U5300 . May also be adaptable to a wooden or similar structure.	
Features	Single: 16" galvanized raceway, (1) RJ11 telephone jack and (1) Type F coaxial CATV jack. (K4709-02) Dual: 16" galvanized raceway, (2) RJ11 telephone jacks and (1) Type F coaxial CATV jack. (K4709-03) Includes mounting hardware and instructions.	
Ordering	Single line telephone and cable TV kit order K4709-02.	
Note	Confirm acceptability with Cable TV and Telephone provider before ordering or installing these devices.	K4709-02-3R K4709-02

Water Shroud with Hardware







Please consult serving utility for their requirements prior to ordering or installing, as specifications and approvals vary by utility, and may require local electrical inspector approval. All installations must be installed by a licensed electrician and must comply with all national and local codes, laws and regulations. Milbank reserves the right to make changes in specifications and features shown without notice or obligation.

Milbank Manufacturing | 4801 Deramus Ave., Kansas City, MO 64120 | 877.483.5314 | milbankworks.com

Pedestal Mounting Accessories

For Millennium Series RV Products



Field-Installed Pad Mount Kit

Application	Field installed pad mount kit with (6) $\%$ " mounting holes.	
Features	Includes ¼-20 stainless steel hardware to attach pad mount base to post. Anchor bolt kit sold separately (order catalog number K5421).	
Ordering	Order catalog number K5410 .	

Stabilizer Foot with Hardware

Application	Stabilizes direct burial type posts in unstable soil	
	conditions.	
Features	Includes ¼-20 hardware to attach to U5200 and U5300 pedestals.	• •
Ordering	Order catalog number K5415 .	

Anchor Bolt Kit

Application	Concrete anchor bolt kit designed to attach pad mount base to concrete.	
Features	(4) sets of zinc-plated %-11 x 10" bolt with 2" toe. Includes nut and flat washer.	
Ordering	Order catalog number K5421 .	

Please consult serving utility for their requirements prior to ordering or installing, as specifications and approvals vary by utility, and may require local electrical inspector approval. All installations must be installed by a licensed electrician and must comply with all national and local codes, laws and regulations. Milbank reserves the right to make changes in specifications and features shown without notice or obligation.



Milbank Manufacturing | 4801 Deramus Ave., Kansas City, MO 64120 | 877,483,5314 | milbankworks.co



Metering & Receptacle Accessories

For Millennium Series RV Products

Field-Installed Meter Kits

Application	Field installed meter kit for U5000 and U5200 power outlets.			
Features	 100 Amps cast meter socket, CL200 E-Z Read Meter, sealing ring, security seal, 1" Milbank hub, nipple and mounting screws. See CL200 for Watt-hour meter specification. 			
Ordering	Order catalog number K4800-01 for analog meters, and K4800-D for digital meters.	K4800-01 subject to availability		

E-Z Read Watt-Hour Meters

Application	200 Amps E-Z read watt-hour meter designed to be field installed on the U5100 and U5300 metered power outlets.		
Features	 200 Amps form 2S 120/240 volt. Numeric readout in full kilowatt increments. No "tenths" dial. Remanufactured to 1% accuracy. 	Constraint	
Ordering	Order catalog number CL200 for analog meters, and CL200-D for digital meters.	CL200 subject to availability	

Single Receptacle Only Power Outlet

Application		ground power out emporary service, a		
Features	 Lockable cover 	40 volt single pha : luded (in receptac		
Ordering	Order catalog nu	mber from chart b	elow.	
Receptacle Options	P-10GWR 20A 5-20GR 120V GFI	P-13 30A TT-30R 120V	A Contract of the second secon	

WARNING!

Always disconnect power prior to installing these devices.



Please consult serving utility for their requirements prior to ordering or installing, as specifications and approvals vary by utility, and may require local electrical inspector approval. All installations must be installed by a licensed electrician and must comply with all national and local codes, laws and regulations. Milbank reserves the right to make changes in specifications and features shown without notice or obligation.

nk Manufacturing | 4801 Deramus Ave., Kansas City, MO 64120 | 877.483.5314 | milbankworks

Replacement Parts & Accessories

For Millennium Series RV Products



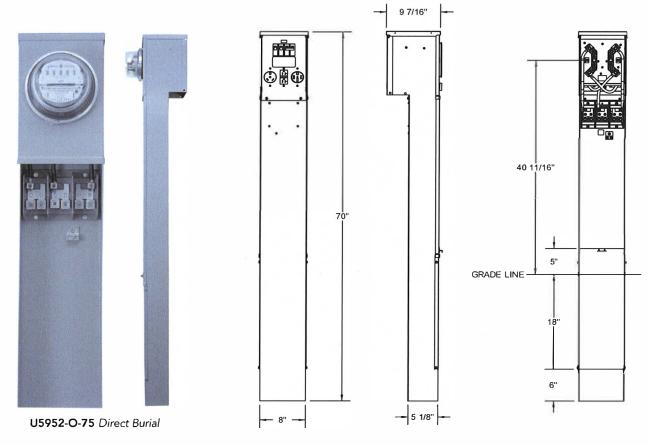
				C			aCaa Ca
Z918449-AC (19" unmetered) Z918447-AC (15" metered) Hinge cover		Z818052-SC (19" unmetered) Z818480-SC (15" metered) <i>Deadfront</i>			1R-2 n sealing ring	(Z7 conn	al assembly shown with 2 insulator supports (06230-MO), a ground ector (Z705790-AC) and ling screw (Z707365-SC)
			- defet	90 0 1	50 50 50 10 10 10 10 10 10 10 10 10 10 10 10 10		
Q120 20 Amps, 1 pole circuit breaker	20	708784-MO) Amps, 1 pole I circuit breaker	30 Amj	130 os, 1 pole breaker	Q250 50 Amps, 2 circuit brea		1
				C			
Z918466-AC Lug landing base		-2917602 Circuit breake (6-circuit	er base	Left or righ	141-AC It meter block embly		
		Z701776-I 30 Amps rece NEMA TT-	ptacle	50 Amps	767-MO s receptacle A 14-50R		

Please consult serving utility for their requirements prior to ordering or installing, as specifications and approvals vary by utility, and may require local electrical inspector approval. All installations must be installed by a licensed electrician and must comply with all national and local codes, laws and regulations. Milbank reserves the right to make changes in specifications and features shown without notice or obligation.



Milbank Manufacturing | 4801 Deramus Ave., Kansas City, MO 64120 | 877,483.5314 | milbankworks.com

20 VOYAGER SERIES PEDESTAL POWER DUTLETS VOYAGER Series Pedestal Power Outlet 100 Amps | 120/240 VAC



Specifications

- UL listed 100 Amps, 120/240 volts—1Ø power outlet.
- Ring-type version only.
- Metered and unmetered versions available.
- Short circuit current withstand rating 10,000 RMS symmetrical amperes.
- Type 3R welded enclosure for durable outdoor use.
- Direct burial or pad mounted post constructed with 14 gauge galvanized steel. Removable covers for ease of installation.
- ANSI 61 grey polyester powder coat finish.
- Wire terminations accept copper or aluminum conductors for loop feed wiring. Line: (4) #6-350 kcmil Ground: (2) #14-2/0 Neutral: (2) #6-350 kcmil
- Four circuit plated copper interior accepts standard plug-in type circuit breakers. Rated up to 100 Amps.
- Components factory wired with stranded aluminum wire.
- Lockable hinge cover and dead front are removable for installation and maintenance.
- Unit weights: direct burial, metered (55 lbs.); direct burial, unmetered (37 lbs.); pad mount, metered (44 lbs.); pad mount, unmetered (26 lbs.).



Please consult serving utility for their requirements prior to ordering or installing, as specifications and approvals vary by utility, and may require local electrical inspector approval. All installations must be installed by a licensed electrician and must comply with all national and local codes, laws and regulations. Milbank reserves the right to make changes in specifications and features shown without notice or obligation.

Milbank Manufacturing | 4801 Deramus Ave., Kansas City, MO 64120 | 877.483.5314 | milbankworks.com

Voyager Series Pedestal Power Outlet

100 Amps | 120/240 VAC

Circuit **Dimensions** Catalog Metered/ Mounting Receptacle Loop Connectors Breaker Number Unmetered Method Config. Feed (Line) D" W" H" Config. U5950-O-41 Unmetered Direct Burial А W Yes #6-350 31⁄4 8 60 U5950-O-55 Unmetered **Direct Burial** В Х Yes #6-350 31/4 8 60 U5950-O-332 Unmetered С Υ **Direct Burial** Yes #6-350 31⁄4 8 60 U5950-O-75 Unmetered **Direct Burial** D Ζ Yes #6-350 31/4 8 60 U5951-O-41 Pad Mount W #6-350 Unmetered А Yes 31/4 8 36 U5951-O-55 Unmetered Pad Mount В Х Yes #6-350 31⁄4 8 36 U5951-O-332 Pad Mount С Υ #6-350 Unmetered Yes 31/4 8 36 U5951-O-75 D Ζ Unmetered Pad Mount Yes #6-350 31/4 8 36 U5952-O-41 Metered **Direct Burial** А W 51/8 8 70 Yes #6-350 U5952-O-55 Metered **Direct Burial** В Х 70 #6-350 51/8 8 Yes U5952-O-332 Metered **Direct Burial** С Υ Yes #6-350 51/8 8 70 U5952-O-75 Direct Burial Ζ Metered D Yes #6-350 51/8 8 70 U5953-O-41 Metered Pad Mount W А #6-350 8 Yes 51/8 46 U5953-O-55 Pad Mount В Х 51/8 Metered Yes #6-350 8 46 С U5953-O-332 Metered Pad Mount Υ Yes #6-350 51/8 8 46 46 U5953-O-75 Metered Pad Mount D Ζ #6-350 8 Yes 51⁄8

100 Amps | Voyager Series Pedestal Power Outlets

Receptacle Configurations

Α	В	C	D
(1) TT30R, (1) 5-20R GFI	(1) 14-50R, (1) 5-20R GFI	(2) TT30R, (1) 5-20R GFI	(1) 14-50R, (1) TT30R, (1) 5-20R GFI

Circuit Breaker Configurations

W	X	Y	Z
(1) 30A, 1P, 120V (1) 20A, 1P, 120V	(1) 50A, 2P, 120/240V (1) 20A, 1P, 120V	(1) 50A, 2P, 120/240V (1) 30A, 1P, 120V (1) 20A, 1P, 120V	(1) 50A, 2P, 120/240V (1) 30A, 1P, 120V (1) 20A, 1P, 120V

Please consult serving utility for their requirements prior to ordering or installing, as specifications and approvals vary by utility, and may require local electrical inspector approval. All installations must be installed by a licensed electrician and must comply with all national and local codes, laws and regulations. Milbank reserves the right to make changes in specifications and features shown without notice or obligation.

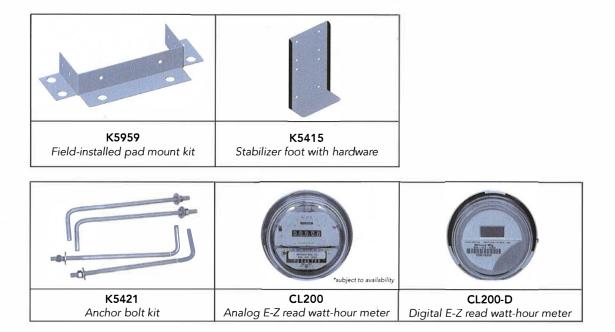


Milbank Manufacturing | 4801 Deramus Ave., Kansas City, MO 64120 | 877.483.5314 | milbankworks.co

ZZ VOYAGER SERIES ACCESSORIES & REPLACEMENT PARTS

Voyager Series Pedestal Power Outlet

Accessories and Replacement Parts



Z708080-MO 20 Amps GFI receptacle NEMA 520	Z701776-MO 30 Amps receptacle NEMA TT30	Z708767-MO 50 Amps receptacle NEMA 1450		

Q120	Q130	Q250
20 Amps, 1 pole circuit breaker	30 Amps, 1 pole circuit breaker	50 Amps, 2 pole circuit breaker

Please consult serving utility for their requirements prior to ordering or installing, as specifications and approvals vary by utility, and may require local electrical inspector approval. All installations must be installed by a licensed electrician and must comply with all national and local codes, laws and regulations. Milbank reserves the right to make changes in specifications and features shown without notice or obligation.

Milbank Manufacturing | 4801 Deramus Ave., Kansas City, MO 64120 | 877.483.5314. | milbankworks.com

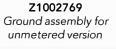
Voyager Series Pedestal Power Outlet

Accessories and Replacement Parts





Neutral assembly shown with 2 insulator supports (Z706230-MO) and 1 ground connector (Z705790-AC) for metered version





Z1144618 (unmetered, shown) Z1147928 (metered) Lug landing base

Please consult serving utility for their requirements prior to ordering or installing, as specifications and approvals vary by utility, and may require local electrical inspector approval. All installations must be installed by a licensed electrician and must comply with all national and local codes, laws and regulations. Milbank reserves the right to make changes in specifications and features shown without notice or obligation.



Milbank Manufacturing | 4801 Deramus Ave., Kansas City, MO 64120 | 877.483.5314 | milbankworks.co



Dry Type Transformers

With distribution for RV & mobile home park applications



Specifications

- Built in accordance with NEMA, ASA and AIEEE standards. Designed and tested to withstand 150% of rated load for two hours continuously.
- Integrated design of the enclosure, core and coil, and secondary distribution panel permits convenient vertical line and load terminations.
- Primary and/or secondary main circuit breaker protection available. Single fuse primary overcurrent protection provided on 2400 volt and above units. Second primary line fuse available if required.
- Other primary voltages available: 4160, 4800, 7200, 7960, & 12,470. Consult factory.

Core and Coil

- Aluminum wound (copper available)
- Standard voltage taps @ 2FCAN and 4FCBN
- Rated at 150°C temperature rise

Distribution Bus

- 1600 Amps tin plated aluminum
- Space available for up to (12) circuit breakers (1600 Amps maximum)
- Uses Milbank type UQFP-100 through 200 Amps circuit breakers

Enclosure


- Type 3R enclosure
- Powder coated galvanized steel (aluminum available)
- Lockable primary and secondary doors
- Fork lift slots provided

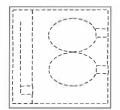


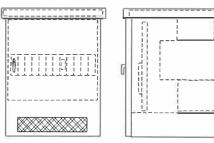
Dry Type Transformers

With distribution for RV & mobile home park applications









Distribution Transformers

Catalog	KVA	Volts to	UL Listed	Weight	Dimensions			
Number	NVA	120/240 1Ø	UL LISTED	(lbs.)	D"	W"	H"	
7URMD	75	480	Yes	850	40	38	48	
10URMD	100	480	Yes	1050	40	38	48	
16URMD	167½	480	Yes	1400	40	38	48	
20URMD	200	480	Yes	1650	40	38	48	
25URMD	250	480	No	2200	40	38	48	
7URMD24	75	2400	No	1050	53	41	48	
10URMD24	100	2400	No	1200	53	41	48	
16URMD24	167½	2400	No	1650	53	41	48	
20URMD24	200	2400	No	1900	53	41	48	
25URMD24	250	2400	No	2200	53	41	48	

Notes

• Replacement Bus Kit: For a replacement bus kit, order K5425.


Please consult serving utility for their requirements prior to ordering or installing, as specifications and approvals vary by utility, and may require local electrical inspector approval. All installations must be installed by a licensed electrician and must comply with all national and local codes, laws and regulations. Milbank reserves the right to make changes in specifications and features shown without notice or obligation.



Milbank Manufacturing | 4801 Deramus Ave., Kansas City, MO 64120 | 877.483.5314 | milbankw

Pad Mounted Panel Boards

600/1200 Amps | 120/240 VAC



Specifications

- 600 to 1200 Amps, 120/240 volts, 1Ø distribution bus accepts up to (6) 2 pole, 200 Amps circuit breakers. Order from chart below.
- Costly main breaker not required per NEC 230-71.
- Economical alternative to costly wall hung or strut-mounted panel boards and load centers.
- Low profile, aesthetic design can be located near utility transformers or fed from a main service to a convenient location.
- Pad mounted Type 3R powder coated aluminum enclosure—standard color is gray.
- Hinge door and lift off rear service door are lockable and sealable for security.
- Note: Consult local code enforcement for pad size requirements. Order CP-24-PDMNT-CALT pad mount base or CP-ABK5/8 anchor bolt kit separately.

Pad Mounted Panel Boards

Catalog Number	A.m.n.c	Phase	e Volts Connectors		Di	mensic	ons
	Amps	Fnase	voits	(Line)	D"	W"	H"
CP3B-AUX-1200	1200	1Ø	Yes	(3) 1-600 per phase or (3) 2-250 per phase	17	24	41



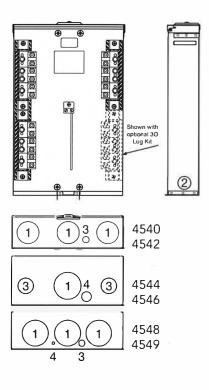


Plug-In Circuit Breakers | 200 Amps Frame | 10K AIC | Two Pole Common Trip

Catalog Number	2-Pole Rating	Poskono Overtitu	Wire Range			
Catalog Number	2-Pole Rating	Package Quantity	CU	AL		
UQFP-100	100	1	#3-#1	#1-1/0		
UQFP-125	125	1	#3-#1	#1-1/0		
UQFP-150	150	1	1/0-300 kcmil	2/0-300 kcmil		
UQFP-175	175	1	1/0-300 kcmil	2/0-300 kcmil		
UQFP-200	200	1	1/0-300 kcmil	2/0-300 kcmil		

Terminal Box 100–400 Amps | 120/240 Volts





Terminal Boxes | 120/240 Volts

Catalog	A	Phase	Volts	Hub	Connectors	1Ø to	Di	mensio	ns		Knoc	kouts	
Number	Amps	Phase	VOITS	HUD	CU7AL	3Ø Kit	D"	W"	H"	1	2	3	4
U4544-XL	100	1	120/240	C.P.	(6) #12-1/0	K4543	41⁄8	9 ¹³ /16	18	2	1	1/4,1/2	-
U4546-XL	100	3	600	C.P.	(6) #12-1/0	N/A	41⁄8	913/16	18	2	1	1/4,1/2	
U4540-XL	200	1	120/240	C.P.	(6) #6-350	K4539	41⁄8	14 ¹³ ⁄16	23	21/2	21⁄2	11⁄4	1/4,1/2
U4542-XL	200	3	600	C.P.	(6) #6-350	N/A	41⁄8	1413/16	23	21/2	21⁄2	11⁄4	1/4,1/2
U4548-RXL	400	1	120/240	C.P.	(3) #6-350 or (2) #4-600	K4547	5	15½	27	3	3	1/4,1/2	1/4
U4549-RXL	400	3	600	C.P.	(3) #6-350 or (2) #4-600	N/A	5	15½	27	3	3	1/4,1/2	1/4

Notes

• Hub: Standard hub opening on top with closing plate attached.

- Features: UL Listed pad lockable Type 3R enclosure.
- 3Ø 120/240V Application: Field installable 3Ø lug kit converts 1Ø unit to 3Ø unit.

Please consult serving utility for their requirements prior to ordering or installing, as specifications and approvals vary by utility, and may require local electrical inspector approval. All installations must be installed by a licensed electrician and must comply with all national and local codes, laws and regulations. Milbank reserves the right to make changes in specifications and features shown without notice or obligation.



Milbank Manufacturing | 4801 Deramus Ave., Kansas City, MO 64120, | 877.483.5314 | milbankworks.com



Energization of Electrical Equipment

Important Information for Installers

Important Note

In addition to national and local electrical codes, many utilities have specific requirements for metering equipment. Always consult the serving utility for their specifications and requirements prior to ordering or installing Milbank meter mounting equipment.

Before Energizing

A. Give equipment a thorough visual examination to determine that:

- 1) No shipping or installation damage exists.
 - Proper clearances have been maintained.
- 3) All connections have been made.
- 4) Equipment is clean and dry.

B. Make a thorough examination to:

- 1) Verify tightness of all bolted connections (see table below).
- 2) Manually operate all circuit breakers, switches, relays, etc.
- 3) Check rigidity of all mountings, bus bars and components.
- Use test equipment to check continuity of circuitry and integrity of insulation.
- C. All switches and circuit breakers should be in the "off" position.
- D. Verify that manual meter bypass (if applicable) is in non-bypass position.
- E. Install cover and/or close doors.
- F. If installation is not being energized at this time, follow "after-energizing" steps listed below. These steps will secure the installation in case of accidental energization.

When Energizing

A. Use caution and follow established safety procedures:

- 1) Wear safety apparel.
- 2) Use safety equipment.
- 3) Take action to prevent injury to yourself and others in the event of failure of the installation.
- 4) Take action to prevent/decrease damage to property in the event of failure of the installation.
- 5) If you are unsure how to safely energize the installation, get someone who is knowledgeable to do it.

After Energizing

- A. Secure the installation:
 - 1) To prevent accidental contact with energized parts, cover all openings with approved filler devices.
 - 2) To prevent unauthorized access, secure all covers and/or doors with approved security devices.
 - 3) Attach/post information to advise others of potential hazards associated with the installation.

Recommended Torque for General Applications*

Nominal		Joint Description	Line of These	Torque
Size	Screw	Nut	Head Type	(Inch Lbs.)
10	Brass	Brass Nut or Extruded Hole	All	20-25 inch lbs.
10	Steel	Copper or Aluminum Busbar ≤ 1/8"	All	25-30 inch lbs.
10	Steel	Steel Nut or Extruded Hole; CU or AL Busbar > 1/8"	All	30-35 inch lbs.
12	Steel	Aluminum Extruded Hole	Ali	30-35 inch lbs.
12	Steel	Steel Nut or Extruded Hole	All	40-50 inch lbs.
1/4	Steel	Aluminum Extruded Hole	All	40-50 inch lbs.
1/4	Steel	Steel Nut or Extruded Hole; CU or AL Busbar	All	50-60 inch !bs.
5/16	Steel	Aluminum Extruded Hole	Hex	60-70 inch lbs.
5/16	Steel	Steel Nut or Extruded Hole; CU or AL Busbar	Hex	100-150 inch lbs.
3/8	Steel	Steel Nut	Hex	150-200 inch lbs.
1/2	Steel	Steel Nut	Hex	200-250 inch lbs.

* Interior labels typically indicate the required torque for wire connectors and studs, and should be referenced first. **CU:** Copper **AL:** Aluminum



Index

10URMD	25
10URMD24	25
16URMD	25
16URMD24	25
20URMD	25
20URMD24	25
25URMD	25
25URMD24	25
708784-MO	19
7URMD	
7URMD24	25
CL200	. 18,22
CL200-D	22
CP3B-AUX-1200	26
K4709-02	16
K4709-02-3R	16
K4709-WS	16
K4800-01	18
K5410	17
K5413	15
K5415	22
K5415	17
K5421	22
K5421	17
K5920	22
K5920-10GR	14
K5920-111GR	14
K5920-11GR	14
K5920-38	14
K5920-41	14
K5920-522	14
K5920-54	14
K5920-58	14

K5920-75 14
K5920-BLANK 14
K5959 22
K621215
K6213 15
MR-2
MR-2
P-10GWR18
P-13
P-5418
Q1207,19
Q13019,22
Q25019,22
U4540-XL27
U4542-XL27
U4544-XL27
U4546-XL 27
U4548-RXL 27
U4549-RXL27
U5000-XL5
U5000-XL-3325
U5000-XL-415
U5000-XL-555
U5000-XL-755
U5100-XL7
U5100-XL-417
U5100-XL-557
U5100-XL-75.,7
U5101-XL7
U5200-XL9
U5200-XL-3329
U5200-XL-419

U5200-XL-55.....9

U5200-XL-759
U5210-XL9
U5220-XL9
U5220-XL-419
U5220-XL-75
U5230-XL9
U5300-O 11
U5300-O-4111
U5300-O-5511
U5300-O-7511
U5310-O 11
U5320-O 11
U5320-O-7511
U5330-O 11
U5950-O-33221
U5950-O-4121
U5950-O-5521
U5950-O-75
U5951-O-332
U5951-O-4121
U5951-O-5521
U5951-O-7521
U5952-O-33221
U5952-O-4121
U5952-O-5521
U5952-O-7521
U5953-O-33221
U5953-O-4121
U5953-O-5521
U5953-O-7521
UQPF-10026

UQPF-125......26

UQPF-150......26

UQPF-175	26
UQPF-200	
Z1002769	23
Z1050761	23
Z1144586	23
Z1144587	23
Z1144588	23
Z1144618	23
Z1144921	23
Z1144946	23
Z1144947	23
Z1147928	23
Z701776-MO	19,22
Z705790-AC	19,23
Z706230-MO	19,23
Z707365-SC	19
Z708080-MO	19,22
Z708767-MO	19,22
Z818052-SC	19
Z818480-SC	19
Z915141-AC	19,23
Z917602-AC	19
Z918447-AC	19
Z918449-AC	19
Z918466-AC	19

Please consult serving utility for their requirements prior to ordering or installing, as specifications and approvals vary by utility, and may require local electrical inspector approval. All installations must be installed by a licensed electrician and must comply with all national and local codes, laws and regulations. Milbank reserves the right to make changes in specifications and features shown without notice or obligation.



Milbank Manufacturing | 4801 Deramus Ave., Kansas City, MO 64120 | 877.483.5314 | milbankworks.com

2°		
		~
		~
		7
		<i>y</i>
		У.

comply with all national and local codes, laws and regulations. Milbank reserves the right to make changes in specifications and features shown without notice or obligation.



Notes	31 NOTES
2	, «
3	
Please consult serving utility for their requirements prior to ordering or installing, as specifications and approvals vary by utility, and may require local electrical inspector approval. All installations must be installed by a licensed electrician and must comply with all national and local codes, laws and regulations. Milbank reserves the right to make changes in specifications and features shown without notice or obligation.	

Milbank Manufacturing | 4801 Deramus Ave., Kansas City, MO 64120 | 877.483.5314 | milbankw





Milbank Manufacturing | 4801 Deramus Ave , Kansas City, MO 64120 | 877.483.5314 | milbar

RV 4/19