

ADDENDUM NO 1

Project: OJAI UNIFIED SCHOOL DISTRICT

CAMPUS-WIDE EXTERIOR PAINTING

MATILIJA MIDDLE SCHOOL OUSD JOB # 2021-1600

Hartmann Project No.: 2021.010

Date: July 8, 2021

To all bidders submitting proposals for the above captioned project. This Addendum is hereby included in the Contract Documents to the same extent as though it were originally included therein. The following items modify, add to, delete from, or explain the drawings and/or specifications. The contents of this Addendum shall take precedence over the original specifications and plans.

<u>Item #1.1</u>: Revise sheets listed below. Primarily change is to include repainting of all doors, door frames, windows, window frames, trim and all building features currently painted gray with color number two.


Item #1.2: Contract time adjusted. See Bidding Documents.

ATTACHMENTS:

Revised sheets A-102, A-103, A-104, A-105, A-106, A-107-A-108, A-109, A-110, A-111, A-112, A-113, A-115, A-116, A-117, A-118, A-119, A-201.

Martin Hartmann, Architect CA License C-37789

Hartmann Architecture Studio
430 S. Carrillo Rd.
Ojai, CA 93023
(805) 530-5559
martin@hartmannarchitecturestudio.com



1. BUILDING PLANS ARE SCHEMATIC TO ONLY SHOW APPROXIMATE OVERALL BUILDING DIMENSIONS, DOOR QUANTITIES AND APPROXIMATE DOOR LOCATIONS AND ARE PROVIDED AS A CONVENIENCE FOR BIDDING. FIELD VERIFY CONDITIONS PRIOR TO BID. REFER TO SHEET KEYNOTES, PHOTOS, AND LEGENDS FOR ADDITIONAL INFORMATION.

2. ALL EXISTING PAINTED EXTERIOR WALLS OF BUILDING, PAINTED ROOF EAVES, OVERHANGS, CONDUITS, CABINTES, LOUVERS, VENTS, DUCTS AND ROOF EAVES AND GABLES INCLUDED IN THE SCOPE OF WORK ARE TO BE REPAINTED COLORS AS LISTED AND AS DETAILED IN THESE DRAWINGS AND SPECIFICATIONS UNLESS NOTED OTHERWISE.

3. ALL EXISTING UNPAINTED EXTERIOR SURFACES ARE TO REMAIN UNPAINTED UNLESS NOTED OTHERWISE. PROTECT IN PLACE ALL UNPAINTED SURFACES. 4. CAREFULLY PRUNE SHRUBS AND PLANTS AND REMOVE WEEDS AND PLANTINGS AT BASE OF WALL TO BARE EARTH TO ALLOW FOR COMPLETE WALL COVERAGE.

5. PAINT ALL DOORS, DOOR FRAMES, WINDOWS AND TRIM THROUGHOUT. DO NOT PAINT ALUMINUM WINDOWS. PROTECT IN PLACE. 6. TYPICAL WORK AT EXISTING SIGNS TO REMAIN: REMOVE SIGN, PAINT BEHIND SIGN,

CLEAN SIGN, REINSTALL SIGN UNLESS NOTED OTHERWISE. 7. REMOVE AND DISCRO ALL CLASSROOM SIGNS. FIELD VERIFY LOCATIONS WITH DISTRICT.\(\)

COLOR LEGEND AND NOTES

COLOR 1 - SWISS COFFEE DUNN EDWARDS DEW341 DUNN EDWARDS, MATCH EXISTING COLOR 2 - ROYAL GREY COLOR 3 - WILD CURRANT SHERWIN WILLIAMS SW7583

COLOR 4 - MATCH TERRA COTTA ROOF TILE, FIELD VERIFY

1. PHOTOS WITH KEYNOTES ARE CREATED ELECTRONICALLY AND ARE INTENDED TO BE VIEWED IN COLOR TO SEE LOCATIONS OF COLORS ON THE BUILDINGS. CONTRACTOR SHALL FIELD VERIFY ACTUAL LOCATIONS AND DIMENSIONS OF COLORS PRIOR TO BID.

SHEET KEYNOTES

NOTE: NOT ALL KEYNOTES **USED ON EVERY SHEET**

1. PAINT COLOR 1

2. PAINT COLOR 2

3. PAINT COLOR 3 4. PAINT COLOR 4

5. REMOVE / PAINT WALL / REINSTALL: EXISTING SIGN

6. PROTECT IN PLACE: EXISTING SECURITY CAMERA TYPICAL AT ALL LOCATIONS

7. PREP / PAINT: UTILITY CONDUITS, CABINETS & HVAC TO MATCH WALL BEYOND. 8. PREP / PAINT: EXISTING SIGNAGE IN PLACE

9. PREP / PAINT: EXISTING LOUVERS AND/OR VENTS, TYPICAL

10. REMOVE / PAINT WALL / REINSTALL: LIGHT FIXTURE ESCUTCHEON PLATE OR LIGHT FIXTURE ITSELF TO WALL SURFACE BEHIND. TYPICAL AT ALL LIGHT FIXTURES U.N.O. 11. PREP / PAINT: EXISTING GUTTERS AND DOWNSPOUTS. PAINT COLOR 4

12. PROTECT IN PLACE: EXISTING GUTTERS AND LEADERHEADS 13. PROTECT IN PLACE: EXISTING LIGHT FIXTURE / SPEAKER / FIRE ALARM DEVICE 14. PREP / PAINT: EXISTING HVAC DUCTWORK WHERE ALREADY PAINTED. U.N.O. 15. PROTECT IN PLACE: EXISTING MURAL. PAINT WALLS AROUND MURAL TO MATCH EXISTING BUILDING COLOR SCHEME. TOUCH-UP/REPAINT MURALS WHERE PAINTED

TO MATCH EXISTING. 16. PROTECT IN PLACE: EXISTING DRINKING FOUNTAIN

17. PREP / PAINT: EXISTING PAINTED DRINKING FOUNTAIN CANE DETECTION RAILS 18. PREP/STAIN/SEAL: EXISTING WOOD DISPLAY CASES, FIELD VERIFY STAIN COLOR + SEALER SHEEN

19. REMOVE / DISCARD: EXISTING SIGN 20. REMOVE / SALVAGE TO ARCHITECT: EXISTING SIGN

21. REMOVE ACCESSIBLE SIGN / PAINT WALL / REINSTALL 22. PROTECT IN PLACE: EXISTING CONCRETE, CMU OR TILE

23. PREP / PAINT: EXISTING CONCRETE / CMU WALL

24. PREP / PAINT: EXISTING METAL FENCE & GATE 25. PROTECT IN PLACE: EXISTING MECHANICAL EQUIPMENT

26. PREP / PAINT: EXISTING ROLL-UP DOOR

27. PREP / PAINT: EXISTING STORAGE CONTAINER, ALL SIDES AND TOP, PAINT COLOR 2 28. PREP / PAINT: EXISTING WOOD BENCH / SEATS AND SLEEERS.

29. PREP / PAINT: EXISTING CMU WALLS. PAINT INSIDE AND OUTSIDE OF ENCLOSURE AND DOORS.

30. PREP / PRIME / PAINT: PAVILION PLASTERED SURFACES & EAVES 31. PREP / PAINT: EXISTING DOOR OR WINDOW METAL SECURITY GRATING 32. PATCH / REPAIR / PREP / PRIME / PAINT: EXISTING PLASTER, SEE 1&3/A-201

33. PREP / PAINT: METAL PARAPET WALL CAP 34. PREP / PAINT: PLASTERED ROOF TOP EOUIPMENT SCREEN WALLS INSIDE AND OUT 35. CONTINUE WAINSCOAT AROUND ENTIRE PERIMETER OF BUILDING INCLUDING

RECESSED DOOR AND WINDOW RETURNS 36. PREP / PAINT: EXISTING RAIL 37. REMOVE / REPLACE CEILING LIGHTS, OWNER PROVIDED

38. EXISTING MURAL, PAINT OVER MURAL

39. REMOVE AND REPLACE EXISTING EQUIPMENT CLOSET DOOR, FRAME, HARDWARE AND LOUVER, PAINT COLOR 2

40. PROTECT IN PLACE: EXISTING SIGN/PLAQUE 41. REMOVE EXISTING STRUCTURE

42. PREP/PAINT SAFETY YELLOW

43. REMOVE/PAINT/REINSTALL EQUIPMENT

44. REPAIR/REPLACE/PAINT: DAMAGED WOOD EAVE 45. PREP/PAINT: EXISTING WINDOW FRAMES & MUNTINS

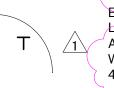
46. REMOVE/DISCARD AS NOTED

SYMBOL LEGEND

47. PROTECT IN PLACE AS NOTED

EXISTING DOOR: FIELD VERIFY SIZES AND CONDITIONS, PAINT DOOR WARNING STRIPING ON LANDING AT ALL OUTSWINGING EXTERIOR DOORS U.N.O. PREP/PAINT EXTERIOR DOOR, DOOR FRAME, TRIM. SEE 5/A-201. PAINT DOOR EDGES, TOPS, AND EXTERIOR HALF OF JAMBS AND FRAMES.

EXISTING RESTROOM DOOR: FIELD VERIFY SIZES AND CONDITIONS, PAINT DOOR WARNING STRIPING ON LANDING AT ALL OUTSWINGING EXTERIOR DOORS U.N.O. PAINT EXTERIOR DOOR FACE, FRAME EXTERIOR AND INTERIOR JAMB TO FACE OF DOOR STOP, APPLY RESTROOM IDENTIFICATION DOOR SIGNAGE ON EXTERIOR AND INTERIOR WHERE DOORS ARE PROPPED OPEN. SEE



EXISTING CLASSROOM DOOR, PAINT WARNING STRIPING ON LANDING AT ALL OUTSWINGING EXTERIOR DOORS U.N.O., REMOVE AND REPLACE TRANSOM DOOR LOUVERS AND INFILL WITH SOLID WOOD PANEL. PAINT ENTIRE DOOR AND FRAME COLOR 2. SEE

HARTMANNARCHITECTURESTUDIO.COM 430 S. CARRILLO RD. OJAI, CALIFORNIA 93023 (805) 530-5559

CONSULTANTS:

AGENCY APPROVAL:

SEALS:



MATILIJA MS CAMPUS -WIDE EXTERIOR PAINTING

OWNER:

OJAI UNIFIED SCHOOL DISTRICT 414 EAST OJAI AVENUE OJAI, CA 93023 (805) 640-4300 CONTACT: ADAM DUTTER EMAIL: adutter@ojaiusd.org

PROJECT ADDRESS:

MATILIJA MIDDLE SCHOOL 703 EL PASEO ROAD OJAI, CA 93023

OJAI USD PROJECT NO.: 2021-1600

ISSUE:

DATE DESCRIPTION 7/8/2021 | ADDENDUM #1

2021.010

PROJECT INFORMATION: PROJECT NUMBER: PROJECT PHASE:

DRAWN BY: **REVIEWED BY:**

THE ORIGINAL SIZE OF THIS SHEET IS 36"x24". IF THE CURRENT SIZE IS OTHER THAN 36"x24", THEN ADJUST THE SCALE OF THE DRAWINGS ACCORDINGLY.

SHEET TITLE:


SITE PLAN

SHEET NUMBER:

A-102







COLOR LEGEND AND NOTES

COLORS PRIOR TO BID.

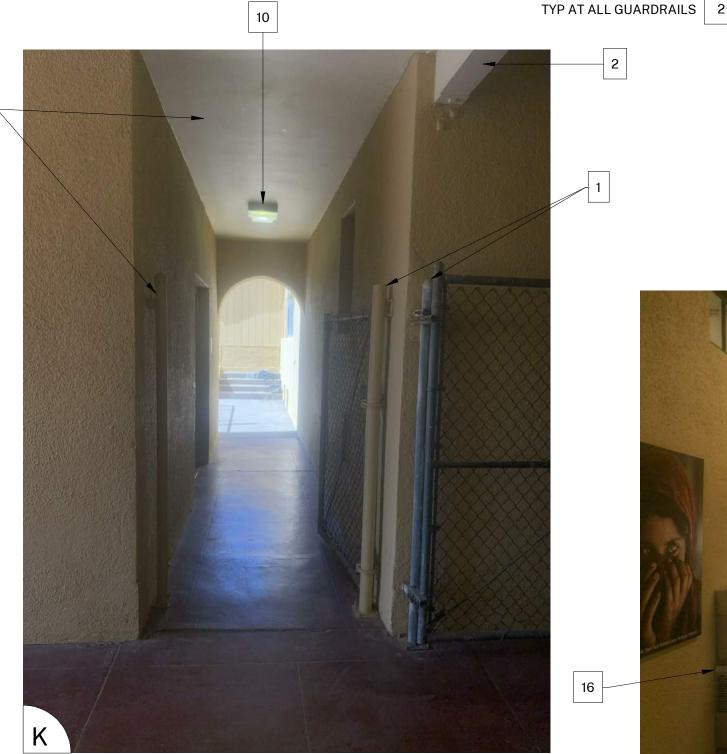
DUNN EDWARDS DEW341 COLOR 1 - SWISS COFFEE DUNN EDWARDS, MATCH EXISTING COLOR 2 - ROYAL GREY WILD CURRANT SHERWIN WILLIAMS SW7583


1. PHOTOS WITH KEYNOTES ARE CREATED ELECTRONICALLY AND ARE INTENDED TO BE VIEWED IN COLOR TO SEE LOCATIONS OF COLORS ON THE BUILDINGS. CONTRACTOR SHALL FIELD VERIFY ACTUAL LOCATIONS AND DIMENSIONS OF

- MATCH TERRA COTTA ROOF TILE, FIELD VERIFY











1. BUILDING PLANS ARE SCHEMATIC TO ONLY SHOW APPROXIMATE OVERALL BUILDING DIMENSIONS, DOOR QUANTITIES AND APPROXIMATE DOOR LOCATIONS AND ARE PROVIDED AS A CONVENIENCE FOR BIDDING. FIELD VERIFY CONDITIONS PRIOR TO BID. REFER TO SHEET KEYNOTES, PHOTOS, AND LEGENDS FOR ADDITIONAL INFORMATION.

2. ALL EXISTING PAINTED EXTERIOR WALLS OF BUILDING, PAINTED ROOF EAVES, OVERHANGS, CONDUITS, CABINTES, LOUVERS, VENTS, DUCTS AND ROOF EAVES AND GABLES INCLUDED IN THE SCOPE OF WORK ARE TO BE REPAINTED COLORS AS LISTED AND AS DETAILED IN THESE DRAWINGS AND SPECIFICATIONS UNLESS NOTED OTHERWISE.

3. ALL EXISTING UNPAINTED EXTERIOR SURFACES ARE TO REMAIN UNPAINTED UNLESS NOTED OTHERWISE. PROTECT IN PLACE ALL UNPAINTED SURFACES. 4. CAREFULLY PRUNE SHRUBS AND PLANTS AND REMOVE WEEDS AND PLANTINGS AT BASE OF WALL TO BARE EARTH TO ALLOW FOR COMPLETE WALL COVERAGE. 5. PAINT ALL DOORS, DOOR FRAMES, WINDOWS AND TRIM THROUGHOUT. DO NOT

PAINT ALUMINUM WINDOWS. PROTECT IN PLACE. 6. TYPICAL WORK AT EXISTING SIGNS TO REMAIN: REMOVE SIGN, PAINT BEHIND SIGN,

CLEAN SIGN, REINSTALL SIGN UNLESS NOTED OTHERWISE. 7. REMOVE AND DISCRO ALL CLASSROOM SIGNS. FIELD VERIFY LOCATIONS WITH DISTRICT.

SHEET KEYNOTES

NOTE: NOT ALL KEYNOTES **USED ON EVERY SHEET**

1. PAINT COLOR 1 2. PAINT COLOR 2 3. PAINT COLOR 3

4. PAINT COLOR 4 5. REMOVE / PAINT WALL / REINSTALL: EXISTING SIGN

8. PREP / PAINT: EXISTING SIGNAGE IN PLACE

6. PROTECT IN PLACE: EXISTING SECURITY CAMERA TYPICAL AT ALL LOCATIONS 7. PREP / PAINT: UTILITY CONDUITS, CABINETS & HVAC TO MATCH WALL BEYOND.

9. PREP / PAINT: EXISTING LOUVERS AND/OR VENTS, TYPICAL 10. REMOVE / PAINT WALL / REINSTALL: LIGHT FIXTURE ESCUTCHEON PLATE OR LIGHT

FIXTURE ITSELF TO WALL SURFACE BEHIND. TYPICAL AT ALL LIGHT FIXTURES U.N.O. 11. PREP / PAINT: EXISTING GUTTERS AND DOWNSPOUTS. PAINT COLOR 4 12. PROTECT IN PLACE: EXISTING GUTTERS AND LEADERHEADS 13. PROTECT IN PLACE: EXISTING LIGHT FIXTURE / SPEAKER / FIRE ALARM DEVICE

14. PREP / PAINT: EXISTING HVAC DUCTWORK WHERE ALREADY PAINTED. U.N.O. 15. PROTECT IN PLACE: EXISTING MURAL. PAINT WALLS AROUND MURAL TO MATCH EXISTING BUILDING COLOR SCHEME. TOUCH-UP/REPAINT MURALS WHERE PAINTED TO MATCH EXISTING.

16. PROTECT IN PLACE: EXISTING DRINKING FOUNTAIN 17. PREP / PAINT: EXISTING PAINTED DRINKING FOUNTAIN CANE DETECTION RAILS

18. PREP/STAIN/SEAL: EXISTING WOOD DISPLAY CASES, FIELD VERIFY STAIN COLOR + SEALER SHEEN

19. REMOVE / DISCARD: EXISTING SIGN 20. REMOVE / SALVAGE TO ARCHITECT: EXISTING SIGN 21. REMOVE ACCESSIBLE SIGN / PAINT WALL / REINSTALL

22. PROTECT IN PLACE: EXISTING CONCRETE, CMU OR TILE 23. PREP / PAINT: EXISTING CONCRETE / CMU WALL

24. PREP / PAINT: EXISTING METAL FENCE & GATE 25. PROTECT IN PLACE: EXISTING MECHANICAL EQUIPMENT

26. PREP / PAINT: EXISTING ROLL-UP DOOR

27. PREP / PAINT: EXISTING STORAGE CONTAINER, ALL SIDES AND TOP, PAINT COLOR 2 28. PREP / PAINT: EXISTING WOOD BENCH / SEATS AND SLEEERS. 29. PREP / PAINT: EXISTING CMU WALLS. PAINT INSIDE AND OUTSIDE OF ENCLOSURE

30. PREP / PRIME / PAINT: PAVILION PLASTERED SURFACES & EAVES 31. PREP / PAINT: EXISTING DOOR OR WINDOW METAL SECURITY GRATING 32. PATCH / REPAIR / PREP / PRIME / PAINT: EXISTING PLASTER, SEE 1&3/A-201

33. PREP / PAINT: METAL PARAPET WALL CAP 34. PREP / PAINT: PLASTERED ROOF TOP EQUIPMENT SCREEN WALLS INSIDE AND OUT 35. CONTINUE WAINSCOAT AROUND ENTIRE PERIMETER OF BUILDING INCLUDING RECESSED DOOR AND WINDOW RETURNS

36. PREP / PAINT: EXISTING RAIL 37. REMOVE / REPLACE CEILING LIGHTS, OWNER PROVIDED

38. EXISTING MURAL, PAINT OVER MURAL 39. REMOVE AND REPLACE EXISTING EQUIPMENT CLOSET DOOR, FRAME, HARDWARE AND LOUVER, PAINT COLOR 2


40. PROTECT IN PLACE: EXISTING SIGN/PLAQUE 41. REMOVE EXISTING STRUCTURE

42. PREP/PAINT SAFETY YELLOW 43. REMOVE/PAINT/REINSTALL EQUIPMENT 44. REPAIR/REPLACE/PAINT: DAMAGED WOOD EAVE

45. PREP/PAINT: EXISTING WINDOW FRAMES & MUNTINS

46. REMOVE/DISCARD AS NOTED 47. PROTECT IN PLACE AS NOTED

TYP AT ALL CABINETS DOORS & TRIM IN BEAMS IN [19 CORRIDOR 3






HARTMANNARCHITECTURESTUDIO.COM 430 S. CARRILLO RD. OJAI, CALIFORNIA 93023 (805) 530-5559

CONSULTANTS:

AGENCY APPROVAL:

SEALS:



MATILIJA MS CAMPUS -WIDE EXTERIOR PAINTING

OWNER:

OJAI UNIFIED SCHOOL DISTRICT 414 EAST OJAI AVENUE OJAI, CA 93023 (805) 640-4300 **CONTACT: ADAM DUTTER** EMAIL: adutter@ojaiusd.org

PROJECT ADDRESS: MATILIJA MIDDLE SCHOOL 703 EL PASEO ROAD

OJAI, CA 93023

OJAI USD PROJECT NO.: 2021-1600

ISSUE: DATE DESCRIPTION

7/8/2021 | ADDENDUM #1

2021.010

PROJECT INFORMATION: PROJECT NUMBER: PROJECT PHASE:

DRAWN BY: REVIEWED BY:

THE ORIGINAL SIZE OF THIS SHEET IS 36"x24". IF THE CURRENT SIZE IS OTHER THAN 36"x24", THEN ADJUST THE SCALE OF THE DRAWINGS ACCORDINGLY. SHEET TITLE:

BUILDING C

SHEET NUMBER:

A-104

18 < GENERAL NOTE: REMOVAL OF PHOTOGRAPHIC ARTWORK BY

COLOR 1

REPAIR LOOSE, DAMAGED, OR BROKEN

CEILING TILE, PAINT ENTIRE CEILING

PAINT (2)

NOT


TYP AT

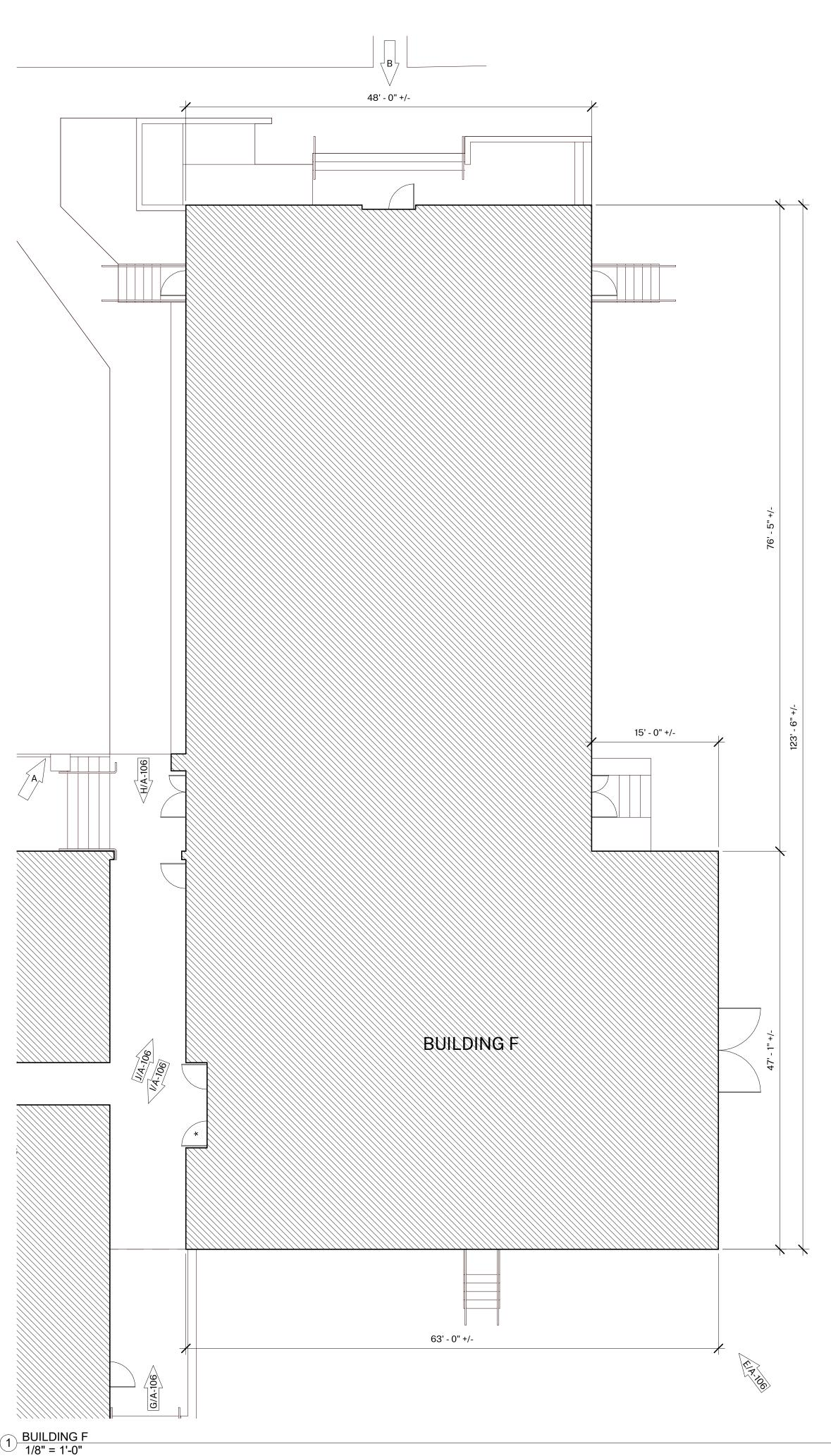
CONC

BEAMS IN

CORRIDOR

32 AT SKYLIGHT WELL





1. BUILDING PLANS ARE SCHEMATIC TO ONLY SHOW APPROXIMATE OVERALL BUILDING DIMENSIONS, DOOR QUANTITIES AND APPROXIMATE DOOR LOCATIONS AND ARE PROVIDED AS A CONVENIENCE FOR BIDDING. FIELD VERIFY CONDITIONS PRIOR TO BID. REFER TO SHEET KEYNOTES, PHOTOS, AND LEGENDS FOR ADDITIONAL INFORMATION.

2. ALL EXISTING PAINTED EXTERIOR WALLS OF BUILDING, PAINTED ROOF EAVES, OVERHANGS, CONDUITS, CABINTES, LOUVERS, VENTS, DUCTS AND ROOF EAVES AND GABLES INCLUDED IN THE SCOPE OF WORK ARE TO BE REPAINTED COLORS AS LISTED AND AS DETAILED IN THESE DRAWINGS AND SPECIFICATIONS UNLESS

NOTED OTHERWISE. 3. ALL EXISTING UNPAINTED EXTERIOR SURFACES ARE TO REMAIN UNPAINTED UNLESS NOTED OTHERWISE. PROTECT IN PLACE ALL UNPAINTED SURFACES. 4. CAREFULLY PRUNE SHRUBS AND PLANTS AND REMOVE WEEDS AND PLANTINGS AT

BASE OF WALL TO BARE EARTH TO ALLOW FOR COMPLETE WALL COVERAGE.

5. PAINT ALL DOORS, DOOR FRAMES, WINDOWS AND TRIM THROUGHOUT. DO NOT PAINT ALUMINUM WINDOWS. PROTECT IN PLACE. 6. TYPICAL WORK AT EXISTING SIGNS TO REMAIN: REMOVE SIGN, PAINT BEHIND SIGN,

CLEAN SIGN, REINSTALL SIGN UNLESS NOTED OTHERWISE. 7. REMOVE AND DISCRO ALL CLASSROOM SIGNS. FIELD VERIFY LOCATIONS WITH DISTRICT.\(\)

COLOR LEGEND AND NOTES

COLOR 1 - SWISS COFFEE DUNN EDWARDS DEW341 DUNN EDWARDS, MATCH EXISTING COLOR 2 - ROYAL GREY

COLOR 3 - WILD CURRANT SHERWIN WILLIAMS SW7583

COLOR 4 - MATCH TERRA COTTA ROOF TILE, FIELD VERIFY

1. PHOTOS WITH KEYNOTES ARE CREATED ELECTRONICALLY AND ARE INTENDED TO BE VIEWED IN COLOR TO SEE LOCATIONS OF COLORS ON THE BUILDINGS. CONTRACTOR SHALL FIELD VERIFY ACTUAL LOCATIONS AND DIMENSIONS OF COLORS PRIOR TO BID.

SHEET KEYNOTES

NOTE: NOT ALL KEYNOTES **USED ON EVERY SHEET**

1. PAINT COLOR 1

2. PAINT COLOR 2

3. PAINT COLOR 3

4. PAINT COLOR 4 5. REMOVE / PAINT WALL / REINSTALL: EXISTING SIGN

6. PROTECT IN PLACE: EXISTING SECURITY CAMERA TYPICAL AT ALL LOCATIONS 7. PREP / PAINT: UTILITY CONDUITS, CABINETS & HVAC TO MATCH WALL BEYOND.

8. PREP / PAINT: EXISTING SIGNAGE IN PLACE

9. PREP / PAINT: EXISTING LOUVERS AND/OR VENTS, TYPICAL

10. REMOVE / PAINT WALL / REINSTALL: LIGHT FIXTURE ESCUTCHEON PLATE OR LIGHT FIXTURE ITSELF TO WALL SURFACE BEHIND. TYPICAL AT ALL LIGHT FIXTURES U.N.O. 11. PREP / PAINT: EXISTING GUTTERS AND DOWNSPOUTS. PAINT COLOR 4

12. PROTECT IN PLACE: EXISTING GUTTERS AND LEADERHEADS 13. PROTECT IN PLACE: EXISTING LIGHT FIXTURE / SPEAKER / FIRE ALARM DEVICE 14. PREP / PAINT: EXISTING HVAC DUCTWORK WHERE ALREADY PAINTED. U.N.O. 15. PROTECT IN PLACE: EXISTING MURAL. PAINT WALLS AROUND MURAL TO MATCH

EXISTING BUILDING COLOR SCHEME. TOUCH-UP/REPAINT MURALS WHERE PAINTED TO MATCH EXISTING. 16. PROTECT IN PLACE: EXISTING DRINKING FOUNTAIN

17. PREP / PAINT: EXISTING PAINTED DRINKING FOUNTAIN CANE DETECTION RAILS 18. PREP/STAIN/SEAL: EXISTING WOOD DISPLAY CASES, FIELD VERIFY STAIN COLOR +

SEALER SHEEN 19. REMOVE / DISCARD: EXISTING SIGN

20. REMOVE / SALVAGE TO ARCHITECT: EXISTING SIGN 21. REMOVE ACCESSIBLE SIGN / PAINT WALL / REINSTALL

22. PROTECT IN PLACE: EXISTING CONCRETE, CMU OR TILE

23. PREP / PAINT: EXISTING CONCRETE / CMU WALL

24. PREP / PAINT: EXISTING METAL FENCE & GATE 25. PROTECT IN PLACE: EXISTING MECHANICAL EQUIPMENT

26. PREP / PAINT: EXISTING ROLL-UP DOOR

27. PREP / PAINT: EXISTING STORAGE CONTAINER, ALL SIDES AND TOP, PAINT COLOR 2 28. PREP / PAINT: EXISTING WOOD BENCH / SEATS AND SLEEERS.

29. PREP / PAINT: EXISTING CMU WALLS. PAINT INSIDE AND OUTSIDE OF ENCLOSURE AND DOORS.

30. PREP / PRIME / PAINT: PAVILION PLASTERED SURFACES & EAVES 31. PREP / PAINT: EXISTING DOOR OR WINDOW METAL SECURITY GRATING 32. PATCH / REPAIR / PREP / PRIME / PAINT: EXISTING PLASTER, SEE 1&3/A-201

33. PREP / PAINT: METAL PARAPET WALL CAP 34. PREP / PAINT: PLASTERED ROOF TOP EOUIPMENT SCREEN WALLS INSIDE AND OUT 35. CONTINUE WAINSCOAT AROUND ENTIRE PERIMETER OF BUILDING INCLUDING

RECESSED DOOR AND WINDOW RETURNS 36. PREP / PAINT: EXISTING RAIL

37. REMOVE / REPLACE CEILING LIGHTS, OWNER PROVIDED 38. EXISTING MURAL, PAINT OVER MURAL

39. REMOVE AND REPLACE EXISTING EQUIPMENT CLOSET DOOR, FRAME, HARDWARE

AND LOUVER, PAINT COLOR 2 40. PROTECT IN PLACE: EXISTING SIGN/PLAQUE 41. REMOVE EXISTING STRUCTURE

42. PREP/PAINT SAFETY YELLOW 43. REMOVE/PAINT/REINSTALL EQUIPMENT 44. REPAIR/REPLACE/PAINT: DAMAGED WOOD EAVE

45. PREP/PAINT: EXISTING WINDOW FRAMES & MUNTINS

46. REMOVE/DISCARD AS NOTED 47. PROTECT IN PLACE AS NOTED

SYMBOL LEGEND

EXISTING DOOR: FIELD VERIFY SIZES AND CONDITIONS, PAINT DOOR WARNING STRIPING ON LANDING AT ALL OUTSWINGING EXTERIOR DOORS U.N.O. PREP/PAINT EXTERIOR DOOR, DOOR FRAME, TRIM. SEE 5/A-201. PAINT DOOR EDGES, TOPS, AND EXTERIOR HALF OF JAMBS AND FRAMES.

EXISTING RESTROOM DOOR: FIELD VERIFY SIZES AND CONDITIONS, PAINT DOOR WARNING STRIPING ON LANDING AT ALL OUTSWINGING EXTERIOR DOORS U.N.O. PAINT EXTERIOR DOOR FACE, FRAME EXTERIOR AND INTERIOR JAMB TO FACE OF DOOR STOP, APPLY RESTROOM IDENTIFICATION DOOR SIGNAGE ON EXTERIOR AND INTERIOR WHERE DOORS ARE PROPPED OPEN. SEE

EXISTING CLASSROOM DOOR, PAINT WARNING STRIPING ON LANDING AT ALL OUTSWINGING EXTERIOR DOORS U.N.O., REMOVE AND REPLACE TRANSOM DOOR LOUVERS AND INFILL WITH SOLID WOOD PANEL. PAINT ENTIRE DOOR AND FRAME COLOR 2. SEE

HARTMANNARCHITECTURESTUDIO.COM 430 S. CARRILLO RD. OJAI, CALIFORNIA 93023 (805) 530-5559

CONSULTANTS:

AGENCY APPROVAL:



MATILIJA MS CAMPUS -WIDE EXTERIOR PAINTING

OWNER:

OJAI UNIFIED SCHOOL DISTRICT 414 EAST OJAI AVENUE OJAI, CA 93023 (805) 640-4300 **CONTACT: ADAM DUTTER** EMAIL: adutter@ojaiusd.org

PROJECT ADDRESS: MATILIJA MIDDLE SCHOOL

703 EL PASEO ROAD OJAI, CA 93023

OJAI USD PROJECT NO.: 2021-1600

ISSUE:

DATE DESCRIPTION 7/8/2021 | ADDENDUM #1

2021.010

PROJECT INFORMATION:

PROJECT NUMBER: PROJECT PHASE:

DRAWN BY:

REVIEWED BY:

THE ORIGINAL SIZE OF THIS SHEET IS 36"x24". IF THE CURRENT SIZE IS OTHER THAN 36"x24", THEN ADJUST THE SCALE OF THE DRAWINGS ACCORDINGLY. SHEET TITLE:

BUILDING F

A-105

DATE: 05/14/21

SHEET NUMBER:


REMOVE AND REPLACE DAMAGED


SHEET METAL ACCESS DOOR MATCH EXISTING, PAINT COLOR 1

TYP AT

BEAMS IN

CORRIDOR







1. PAINT COLOR 1

2. PAINT COLOR 2

3. PAINT COLOR 3 4. PAINT COLOR 4

5. REMOVE / PAINT WALL / REINSTALL: EXISTING SIGN

6. PROTECT IN PLACE: EXISTING SECURITY CAMERA TYPICAL AT ALL LOCATIONS 7. PREP / PAINT: UTILITY CONDUITS, CABINETS & HVAC TO MATCH WALL BEYOND.

8. PREP / PAINT: EXISTING SIGNAGE IN PLACE 9. PREP / PAINT: EXISTING LOUVERS AND/OR VENTS, TYPICAL

10. REMOVE / PAINT WALL / REINSTALL: LIGHT FIXTURE ESCUTCHEON PLATE OR LIGHT FIXTURE ITSELF TO WALL SURFACE BEHIND. TYPICAL AT ALL LIGHT FIXTURES U.N.O. 11. PREP / PAINT: EXISTING GUTTERS AND DOWNSPOUTS. PAINT COLOR 4

12. PROTECT IN PLACE: EXISTING GUTTERS AND LEADERHEADS 13. PROTECT IN PLACE: EXISTING LIGHT FIXTURE / SPEAKER / FIRE ALARM DEVICE

14. PREP / PAINT: EXISTING HVAC DUCTWORK WHERE ALREADY PAINTED. U.N.O. 15. PROTECT IN PLACE: EXISTING MURAL, PAINT WALLS AROUND MURAL TO MATCH EXISTING BUILDING COLOR SCHEME. TOUCH-UP/REPAINT MURALS WHERE PAINTED TO MATCH EXISTING.

16. PROTECT IN PLACE: EXISTING DRINKING FOUNTAIN

17. PREP / PAINT: EXISTING PAINTED DRINKING FOUNTAIN CANE DETECTION RAILS 18. PREP/STAIN/SEAL: EXISTING WOOD DISPLAY CASES, FIELD VERIFY STAIN COLOR + SEALER SHEEN

19. REMOVE / DISCARD: EXISTING SIGN 20. REMOVE / SALVAGE TO ARCHITECT: EXISTING SIGN

21. REMOVE ACCESSIBLE SIGN / PAINT WALL / REINSTALL 22. PROTECT IN PLACE: EXISTING CONCRETE, CMU OR TILE

23. PREP / PAINT: EXISTING CONCRETE / CMU WALL 24. PREP / PAINT: EXISTING METAL FENCE & GATE

25. PROTECT IN PLACE: EXISTING MECHANICAL EQUIPMENT 26. PREP / PAINT: EXISTING ROLL-UP DOOR 27. PREP / PAINT: EXISTING STORAGE CONTAINER, ALL SIDES AND TOP, PAINT COLOR 2

28. PREP / PAINT: EXISTING WOOD BENCH / SEATS AND SLEEERS. 29. PREP / PAINT: EXISTING CMU WALLS. PAINT INSIDE AND OUTSIDE OF ENCLOSURE

AND DOORS. 30. PREP / PRIME / PAINT: PAVILION PLASTERED SURFACES & EAVES 31. PREP / PAINT: EXISTING DOOR OR WINDOW METAL SECURITY GRATING 32. PATCH / REPAIR / PREP / PRIME / PAINT: EXISTING PLASTER, SEE 1&3/A-201

33. PREP / PAINT: METAL PARAPET WALL CAP 34. PREP / PAINT: PLASTERED ROOF TOP EQUIPMENT SCREEN WALLS INSIDE AND OUT 35. CONTINUE WAINSCOAT AROUND ENTIRE PERIMETER OF BUILDING INCLUDING

RECESSED DOOR AND WINDOW RETURNS 36. PREP / PAINT: EXISTING RAIL

37. REMOVE / REPLACE CEILING LIGHTS, OWNER PROVIDED 38. EXISTING MURAL, PAINT OVER MURAL

39. REMOVE AND REPLACE EXISTING EQUIPMENT CLOSET DOOR, FRAME, HARDWARE AND LOUVER, PAINT COLOR 2

40. PROTECT IN PLACE: EXISTING SIGN/PLAQUE 41. REMOVE EXISTING STRUCTURE

42. PREP/PAINT SAFETY YELLOW 43. REMOVE/PAINT/REINSTALL EQUIPMENT

44. REPAIR/REPLACE/PAINT: DAMAGED WOOD EAVE 45. PREP/PAINT: EXISTING WINDOW FRAMES & MUNTINS

47. PROTECT IN PLACE AS NOTED

46. REMOVE/DISCARD AS NOTED

GENERAL NOTES

1. BUILDING PLANS ARE SCHEMATIC TO ONLY SHOW APPROXIMATE OVERALL BUILDING DIMENSIONS, DOOR QUANTITIES AND APPROXIMATE DOOR LOCATIONS AND ARE PROVIDED AS A CONVENIENCE FOR BIDDING. FIELD VERIFY CONDITIONS PRIOR TO BID. REFER TO SHEET KEYNOTES, PHOTOS, AND LEGENDS FOR ADDITIONAL INFORMATION.

2. ALL EXISTING PAINTED EXTERIOR WALLS OF BUILDING, PAINTED ROOF EAVES, OVERHANGS, CONDUITS, CABINTES, LOUVERS, VENTS, DUCTS AND ROOF EAVES AND GABLES INCLUDED IN THE SCOPE OF WORK ARE TO BE REPAINTED COLORS AS LISTED AND AS DETAILED IN THESE DRAWINGS AND SPECIFICATIONS UNLESS

4. CAREFULLY PRUNE SHRUBS AND PLANTS AND REMOVE WEEDS AND PLANTINGS AT

NOTED OTHERWISE. 3. ALL EXISTING UNPAINTED EXTERIOR SURFACES ARE TO REMAIN UNPAINTED UNLESS NOTED OTHERWISE. PROTECT IN PLACE ALL UNPAINTED SURFACES.

\ BASE OF WALL TO BARE EARTH TO ALLOW FOR COMPLETE WALL COVERAGE. 5. PAINT ALL DOORS, DOOR FRAMES, WINDOWS AND TRIM THROUGHOUT. DO NOT PAINT ALUMINUM WINDOWS. PROTECT IN PLACE.

6. TYPICAL WORK AT EXISTING SIGNS TO REMAIN: REMOVE SIGN, PAINT BEHIND SIGN, CLEAN SIGN, REINSTALL SIGN UNLESS NOTED OTHERWISE.

7. REMOVE AND DISCRO ALL CLASSROOM SIGNS. FIELD VERIFY LOCATIONS WITH DISTRICT.

COLOR LEGEND AND NOTES

COLOR 1 - SWISS COFFEE **DUNN EDWARDS DEW341** COLOR 2 - ROYAL GREY DUNN EDWARDS, MATCH EXISTING COLOR 3 - WILD CURRANT SHERWIN WILLIAMS SW7583

COLOR 4 - MATCH TERRA COTTA ROOF TILE, FIELD VERIFY

1. PHOTOS WITH KEYNOTES ARE CREATED ELECTRONICALLY AND ARE INTENDED TO BE VIEWED IN COLOR TO SEE LOCATIONS OF COLORS ON THE BUILDINGS. CONTRACTOR SHALL FIELD VERIFY ACTUAL LOCATIONS AND DIMENSIONS OF COLORS PRIOR TO BID.

AGENCY APPROVAL:



HARTMANNARCHITECTURESTUDIO.COM 430 S. CARRILLO RD. OJAI, CALIFORNIA 93023

CONSULTANTS:



MATILIJA MS CAMPUS -WIDE EXTERIOR PAINTING

OWNER:

1 ALL SIDES & EAVES

OJAI UNIFIED SCHOOL DISTRICT 414 EAST OJAI AVENUE OJAI, CA 93023 (805) 640-4300 CONTACT: ADAM DUTTER EMAIL: adutter@ojaiusd.org

PROJECT ADDRESS: MATILIJA MIDDLE SCHOOL 703 EL PASEO ROAD

OJAI, CA 93023

OJAI USD PROJECT NO.: 2021-1600

DATE DESCRIPTION 7/8/2021 ADDENDUM #1

PROJECT INFORMATION:

PROJECT NUMBER: PROJECT PHASE: DRAWN BY:

REVIEWED BY: THE ORIGINAL SIZE OF THIS SHEET IS 36"x24". IF THE CURRENT SIZE IS OTHER THAN 36"x24", THEN ADJUST THE SCALE OF THE DRAWINGS ACCORDINGLY.

SHEET TITLE:

BUILDING F

2021.010

SHEET NUMBER:


A-106

SIGNS AND REPLACE

46 BRACKETS

DATE: 05/14/21

(805) 530-5559



- 1. BUILDING PLANS ARE SCHEMATIC TO ONLY SHOW APPROXIMATE OVERALL BUILDING DIMENSIONS, DOOR QUANTITIES AND APPROXIMATE DOOR LOCATIONS AND ARE PROVIDED AS A CONVENIENCE FOR BIDDING. FIELD VERIFY CONDITIONS PRIOR TO BID. REFER TO SHEET KEYNOTES, PHOTOS, AND LEGENDS FOR
- 2. ALL EXISTING PAINTED EXTERIOR WALLS OF BUILDING, PAINTED ROOF EAVES, OVERHANGS, CONDUITS, CABINTES, LOUVERS, VENTS, DUCTS AND ROOF EAVES AND GABLES INCLUDED IN THE SCOPE OF WORK ARE TO BE REPAINTED COLORS AS LISTED AND AS DETAILED IN THESE DRAWINGS AND SPECIFICATIONS UNLESS
- 3. ALL EXISTING UNPAINTED EXTERIOR SURFACES ARE TO REMAIN UNPAINTED UNLESS NOTED OTHERWISE. PROTECT IN PLACE ALL UNPAINTED SURFACES. 4. CAREFULLY PRUNE SHRUBS AND PLANTS AND REMOVE WEEDS AND PLANTINGS AT
- 5. PAINT ALL DOORS, DOOR FRAMES, WINDOWS AND TRIM THROUGHOUT, DO NOT PAINT ALUMINUM WINDOWS. PROTECT IN PLACE.
- CLEAN SIGN, REINSTALL SIGN UNLESS NOTED OTHERWISE. 7. REMOVE AND DISCRO ALL CLASSROOM SIGNS. FIELD VERIFY LOCATIONS WITH

DUNN EDWARDS DEW341

SHERWIN WILLIAMS SW7583

1. PHOTOS WITH KEYNOTES ARE CREATED ELECTRONICALLY AND ARE INTENDED TO BE VIEWED IN COLOR TO SEE LOCATIONS OF COLORS ON THE BUILDINGS. CONTRACTOR SHALL FIELD VERIFY ACTUAL LOCATIONS AND DIMENSIONS OF

DUNN EDWARDS, MATCH EXISTING

NOTE: NOT ALL KEYNOTES **USED ON EVERY SHEET**

5. REMOVE / PAINT WALL / REINSTALL: EXISTING SIGN

6. PROTECT IN PLACE: EXISTING SECURITY CAMERA TYPICAL AT ALL LOCATIONS

7. PREP / PAINT: UTILITY CONDUITS, CABINETS & HVAC TO MATCH WALL BEYOND. 8. PREP / PAINT: EXISTING SIGNAGE IN PLACE

9. PREP / PAINT: EXISTING LOUVERS AND/OR VENTS, TYPICAL

10. REMOVE / PAINT WALL / REINSTALL: LIGHT FIXTURE ESCUTCHEON PLATE OR LIGHT FIXTURE ITSELF TO WALL SURFACE BEHIND. TYPICAL AT ALL LIGHT FIXTURES U.N.O. 11. PREP / PAINT: EXISTING GUTTERS AND DOWNSPOUTS. PAINT COLOR 4

13. PROTECT IN PLACE: EXISTING LIGHT FIXTURE / SPEAKER / FIRE ALARM DEVICE 14. PREP / PAINT: EXISTING HVAC DUCTWORK WHERE ALREADY PAINTED. U.N.O. 15. PROTECT IN PLACE: EXISTING MURAL. PAINT WALLS AROUND MURAL TO MATCH EXISTING BUILDING COLOR SCHEME. TOUCH-UP/REPAINT MURALS WHERE PAINTED

17. PREP / PAINT: EXISTING PAINTED DRINKING FOUNTAIN CANE DETECTION RAILS 18. PREP/STAIN/SEAL: EXISTING WOOD DISPLAY CASES, FIELD VERIFY STAIN COLOR +

19. REMOVE / DISCARD: EXISTING SIGN

20. REMOVE / SALVAGE TO ARCHITECT: EXISTING SIGN

22. PROTECT IN PLACE: EXISTING CONCRETE, CMU OR TILE

24. PREP / PAINT: EXISTING METAL FENCE & GATE

25. PROTECT IN PLACE: EXISTING MECHANICAL EQUIPMENT

26. PREP / PAINT: EXISTING ROLL-UP DOOR

28. PREP / PAINT: EXISTING WOOD BENCH / SEATS AND SLEEERS.

29. PREP / PAINT: EXISTING CMU WALLS. PAINT INSIDE AND OUTSIDE OF ENCLOSURE

30. PREP / PRIME / PAINT: PAVILION PLASTERED SURFACES & EAVES

31. PREP / PAINT: EXISTING DOOR OR WINDOW METAL SECURITY GRATING

32. PATCH / REPAIR / PREP / PRIME / PAINT: EXISTING PLASTER. SEE 1&3/A-201

34. PREP / PAINT: PLASTERED ROOF TOP EOUIPMENT SCREEN WALLS INSIDE AND OUT 35. CONTINUE WAINSCOAT AROUND ENTIRE PERIMETER OF BUILDING INCLUDING

37. REMOVE / REPLACE CEILING LIGHTS, OWNER PROVIDED

39. REMOVE AND REPLACE EXISTING EQUIPMENT CLOSET DOOR, FRAME, HARDWARE

40. PROTECT IN PLACE: EXISTING SIGN/PLAQUE

44. REPAIR/REPLACE/PAINT: DAMAGED WOOD EAVE

45. PREP/PAINT: EXISTING WINDOW FRAMES & MUNTINS

EXISTING DOOR: FIELD VERIFY SIZES AND CONDITIONS, PAINT DOOR WARNING STRIPING ON LANDING AT ALL OUTSWINGING EXTERIOR DOORS U.N.O. PREP/PAINT EXTERIOR DOOR, DOOR FRAME, TRIM. SEE 5/A-201. PAINT DOOR EDGES, TOPS, AND EXTERIOR HALF OF JAMBS AND FRAMES.

EXISTING RESTROOM DOOR: FIELD VERIFY SIZES AND CONDITIONS, PAINT DOOR WARNING STRIPING ON LANDING AT ALL OUTSWINGING EXTERIOR DOORS U.N.O. PAINT EXTERIOR DOOR FACE, FRAME EXTERIOR AND INTERIOR JAMB TO FACE OF DOOR STOP, APPLY RESTROOM IDENTIFICATION DOOR SIGNAGE ON EXTERIOR AND INTERIOR WHERE DOORS ARE PROPPED OPEN. SEE

EXISTING CLASSROOM DOOR, PAINT WARNING STRIPING ON LANDING AT ALL OUTSWINGING EXTERIOR DOORS U.N.O., REMOVE AND REPLACE TRANSOM DOOR LOUVERS AND INFILL WITH SOLID WOOD PANEL. PAINT ENTIRE DOOR AND FRAME COLOR 2. SEE

HARTMANNARCHITECTURESTUDIO.COM 430 S. CARRILLO RD. OJAI, CALIFORNIA 93023 (805) 530-5559

CONSULTANTS:

AGENCY APPROVAL:

SEALS:



MATILIJA MS CAMPUS -WIDE EXTERIOR PAINTING

OWNER:

OJAI UNIFIED SCHOOL DISTRICT 414 EAST OJAI AVENUE OJAI, CA 93023 (805) 640-4300 CONTACT: ADAM DUTTER EMAIL: adutter@ojaiusd.org

PROJECT ADDRESS:

MATILIJA MIDDLE SCHOOL 703 EL PASEO ROAD OJAI, CA 93023

OJAI USD PROJECT NO.: 2021-1600

ISSUE: DATE

DESCRIPTION 7/8/2021 | ADDENDUM #1

2021.010

PROJECT INFORMATION:

PROJECT NUMBER:

PROJECT PHASE:

DRAWN BY: REVIEWED BY:


THE ORIGINAL SIZE OF THIS SHEET IS 36"x24". IF THE CURRENT SIZE IS OTHER THAN 36"x24", THEN ADJUST THE SCALE OF THE DRAWINGS ACCORDINGLY.

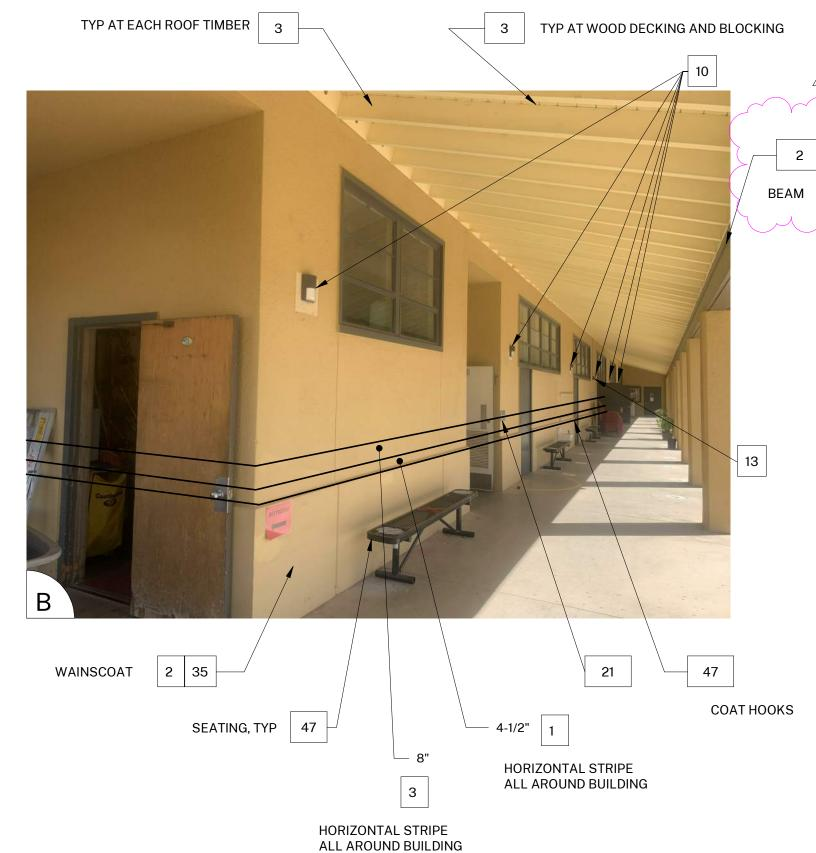
SHEET TITLE:

BUILDING B

SHEET NUMBER:

A-107





NOTE: NOT ALL KEYNOTES **SHEET KEYNOTES** USED ON EVERY SHEET

1. PAINT COLOR 1

2. PAINT COLOR 2

3. PAINT COLOR 3 4. PAINT COLOR 4

5. REMOVE / PAINT WALL / REINSTALL: EXISTING SIGN

6. PROTECT IN PLACE: EXISTING SECURITY CAMERA TYPICAL AT ALL LOCATIONS 7. PREP / PAINT: UTILITY CONDUITS, CABINETS & HVAC TO MATCH WALL BEYOND.

8. PREP / PAINT: EXISTING SIGNAGE IN PLACE 9. PREP / PAINT: EXISTING LOUVERS AND/OR VENTS, TYPICAL

10. REMOVE / PAINT WALL / REINSTALL: LIGHT FIXTURE ESCUTCHEON PLATE OR LIGHT FIXTURE ITSELF TO WALL SURFACE BEHIND. TYPICAL AT ALL LIGHT FIXTURES U.N.O. 11. PREP / PAINT: EXISTING GUTTERS AND DOWNSPOUTS. PAINT COLOR 4

12. PROTECT IN PLACE: EXISTING GUTTERS AND LEADERHEADS 13. PROTECT IN PLACE: EXISTING LIGHT FIXTURE / SPEAKER / FIRE ALARM DEVICE

14. PREP / PAINT: EXISTING HVAC DUCTWORK WHERE ALREADY PAINTED. U.N.O. 15. PROTECT IN PLACE: EXISTING MURAL. PAINT WALLS AROUND MURAL TO MATCH EXISTING BUILDING COLOR SCHEME. TOUCH-UP/REPAINT MURALS WHERE PAINTED

TO MATCH EXISTING. 16. PROTECT IN PLACE: EXISTING DRINKING FOUNTAIN

17. PREP / PAINT: EXISTING PAINTED DRINKING FOUNTAIN CANE DETECTION RAILS 18. PREP/STAIN/SEAL: EXISTING WOOD DISPLAY CASES, FIELD VERIFY STAIN COLOR +

SEALER SHEEN 19. REMOVE / DISCARD: EXISTING SIGN 20. REMOVE / SALVAGE TO ARCHITECT: EXISTING SIGN

21. REMOVE ACCESSIBLE SIGN / PAINT WALL / REINSTALL 22. PROTECT IN PLACE: EXISTING CONCRETE, CMU OR TILE 23. PREP / PAINT: EXISTING CONCRETE / CMU WALL 24. PREP / PAINT: EXISTING METAL FENCE & GATE

25. PROTECT IN PLACE: EXISTING MECHANICAL EQUIPMENT 26. PREP / PAINT: EXISTING ROLL-UP DOOR 27. PREP / PAINT: EXISTING STORAGE CONTAINER, ALL SIDES AND TOP, PAINT COLOR 2

28. PREP / PAINT: EXISTING WOOD BENCH / SEATS AND SLEEERS. 29. PREP / PAINT: EXISTING CMU WALLS. PAINT INSIDE AND OUTSIDE OF ENCLOSURE

AND DOORS. 30. PREP / PRIME / PAINT: PAVILION PLASTERED SURFACES & EAVES 31. PREP / PAINT: EXISTING DOOR OR WINDOW METAL SECURITY GRATING 32. PATCH / REPAIR / PREP / PRIME / PAINT: EXISTING PLASTER, SEE 1&3/A-201

33. PREP / PAINT: METAL PARAPET WALL CAP 34. PREP / PAINT: PLASTERED ROOF TOP EQUIPMENT SCREEN WALLS INSIDE AND OUT 35. CONTINUE WAINSCOAT AROUND ENTIRE PERIMETER OF BUILDING INCLUDING

RECESSED DOOR AND WINDOW RETURNS 36. PREP / PAINT: EXISTING RAIL 37. REMOVE / REPLACE CEILING LIGHTS, OWNER PROVIDED

38. EXISTING MURAL, PAINT OVER MURAL 39. REMOVE AND REPLACE EXISTING EQUIPMENT CLOSET DOOR, FRAME, HARDWARE AND LOUVER, PAINT COLOR 2

40. PROTECT IN PLACE: EXISTING SIGN/PLAQUE 41. REMOVE EXISTING STRUCTURE 42. PREP/PAINT SAFETY YELLOW

43. REMOVE/PAINT/REINSTALL EQUIPMENT 44. REPAIR/REPLACE/PAINT: DAMAGED WOOD EAVE 45. PREP/PAINT: EXISTING WINDOW FRAMES & MUNTINS

46. REMOVE/DISCARD AS NOTED 47. PROTECT IN PLACE AS NOTED **GENERAL NOTES**

1. BUILDING PLANS ARE SCHEMATIC TO ONLY SHOW APPROXIMATE OVERALL BUILDING DIMENSIONS, DOOR QUANTITIES AND APPROXIMATE DOOR LOCATIONS AND ARE PROVIDED AS A CONVENIENCE FOR BIDDING. FIELD VERIFY CONDITIONS PRIOR TO BID. REFER TO SHEET KEYNOTES, PHOTOS, AND LEGENDS FOR

ADDITIONAL INFORMATION. 2. ALL EXISTING PAINTED EXTERIOR WALLS OF BUILDING, PAINTED ROOF EAVES, OVERHANGS, CONDUITS, CABINTES, LOUVERS, VENTS, DUCTS AND ROOF EAVES AND GABLES INCLUDED IN THE SCOPE OF WORK ARE TO BE REPAINTED COLORS AS

LISTED AND AS DETAILED IN THESE DRAWINGS AND SPECIFICATIONS UNLESS NOTED OTHERWISE. 3. ALL EXISTING UNPAINTED EXTERIOR SURFACES ARE TO REMAIN UNPAINTED UNLESS NOTED OTHERWISE. PROTECT IN PLACE ALL UNPAINTED SURFACES.

\ BASE OF WALL TO BARE EARTH TO ALLOW FOR COMPLETE WALL COVERAGE. 5. PAINT ALL DOORS, DOOR FRAMES, WINDOWS AND TRIM THROUGHOUT, DO NOT PAINT ALUMINUM WINDOWS. PROTECT IN PLACE.

6. TYPICAL WORK AT EXISTING SIGNS TO REMAIN: REMOVE SIGN, PAINT BEHIND SIGN, CLEAN SIGN, REINSTALL SIGN UNLESS NOTED OTHERWISE.

4. CAREFULLY PRUNE SHRUBS AND PLANTS AND REMOVE WEEDS AND PLANTINGS AT

7. REMOVE AND DISCRO ALL CLASSROOM SIGNS. FIELD VERIFY LOCATIONS WITH DISTRICT.

COLOR LEGEND AND NOTES

COLOR 1 - SWISS COFFEE DUNN EDWARDS DEW341 DUNN EDWARDS, MATCH EXISTING COLOR 2 - ROYAL GREY COLOR 3 - WILD CURRANT SHERWIN WILLIAMS SW7583

COLOR 4 - MATCH TERRA COTTA ROOF TILE, FIELD VERIFY

1. PHOTOS WITH KEYNOTES ARE CREATED ELECTRONICALLY AND ARE INTENDED

TO BE VIEWED IN COLOR TO SEE LOCATIONS OF COLORS ON THE BUILDINGS. CONTRACTOR SHALL FIELD VERIFY ACTUAL LOCATIONS AND DIMENSIONS OF COLORS PRIOR TO BID.

SYMBOL LEGEND

EXISTING DOOR: FIELD VERIFY SIZES AND CONDITIONS, PAINT DOOR WARNING STRIPING ON LANDING AT ALL OUTSWINGING EXTERIOR DOORS U.N.O. PREP/PAINT EXTERIOR DOOR, DOOR FRAME, TRIM. SEE 5/A-201. PAINT DOOR EDGES, TOPS, AND EXTERIOR HALF OF JAMBS AND FRAMES.

EXISTING RESTROOM DOOR: FIELD VERIFY SIZES AND CONDITIONS, PAINT DOOR WARNING STRIPING ON LANDING AT ALL OUTSWINGING EXTERIOR DOORS U.N.O. PAINT EXTERIOR DOOR FACE, FRAME EXTERIOR AND INTERIOR JAMB TO FACE OF DOOR STOP, APPLY RESTROOM IDENTIFICATION DOOR SIGNAGE ON EXTERIOR AND INTERIOR WHERE DOORS ARE PROPPED OPEN. SEE 2/A-201.



EXISTING CLASSROOM DOOR, PAINT WARNING STRIPING ON LANDING AT ALL OUTSWINGING EXTERIOR DOORS U.N.O., REMOVE AND REPLACE TRANSOM DOOR LOUVERS AND INFILL WITH SOLID WOOD PANEL. PAINT ENTIRE DOOR AND FRAME COLOR 2. SEE 4/A-201.



HARTMANNARCHITECTURESTUDIO.COM 430 S. CARRILLO RD. OJAI, CALIFORNIA 93023 (805) 530-5559

CONSULTANTS:

AGENCY APPROVAL:

SEALS:



MATILIJA MS CAMPUS -WIDE EXTERIOR PAINTING

OWNER:

OJAI UNIFIED SCHOOL DISTRICT 414 EAST OJAI AVENUE OJAI, CA 93023 (805) 640-4300 CONTACT: ADAM DUTTER EMAIL: adutter@ojaiusd.org

PROJECT ADDRESS: MATILIJA MIDDLE SCHOOL 703 EL PASEO ROAD OJAI, CA 93023

OJAI USD PROJECT NO.: 2021-1600

DATE DESCRIPTION 7/8/2021 | ADDENDUM #1

PROJECT INFORMATION: PROJECT NUMBER:

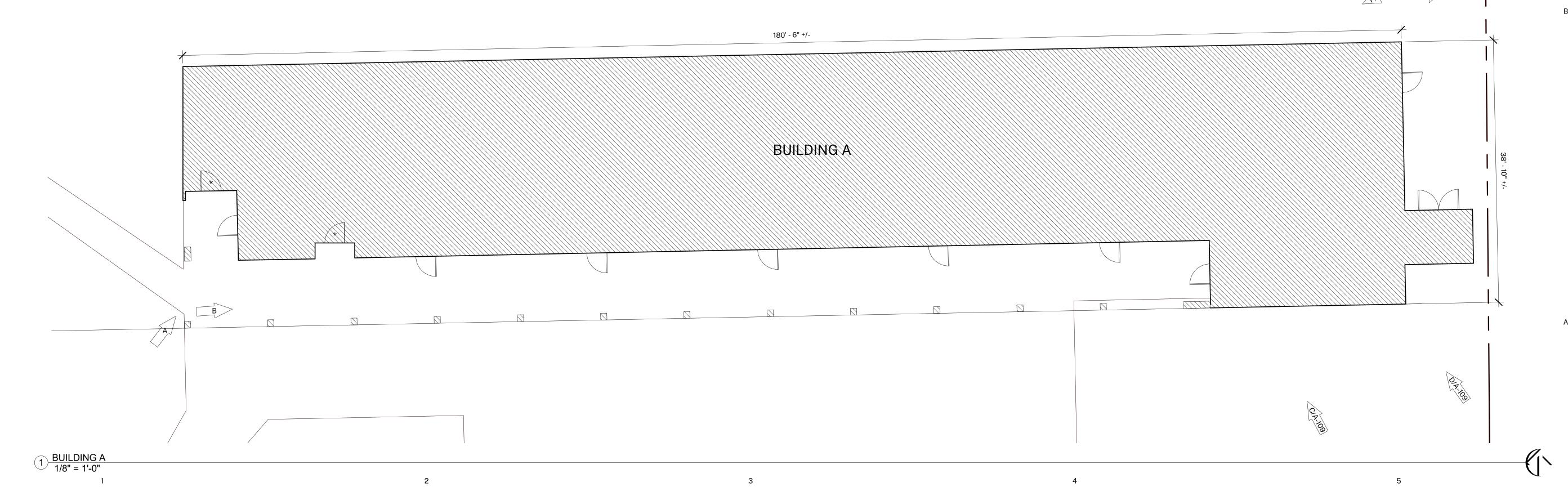
PROJECT PHASE: DRAWN BY: **REVIEWED BY:**

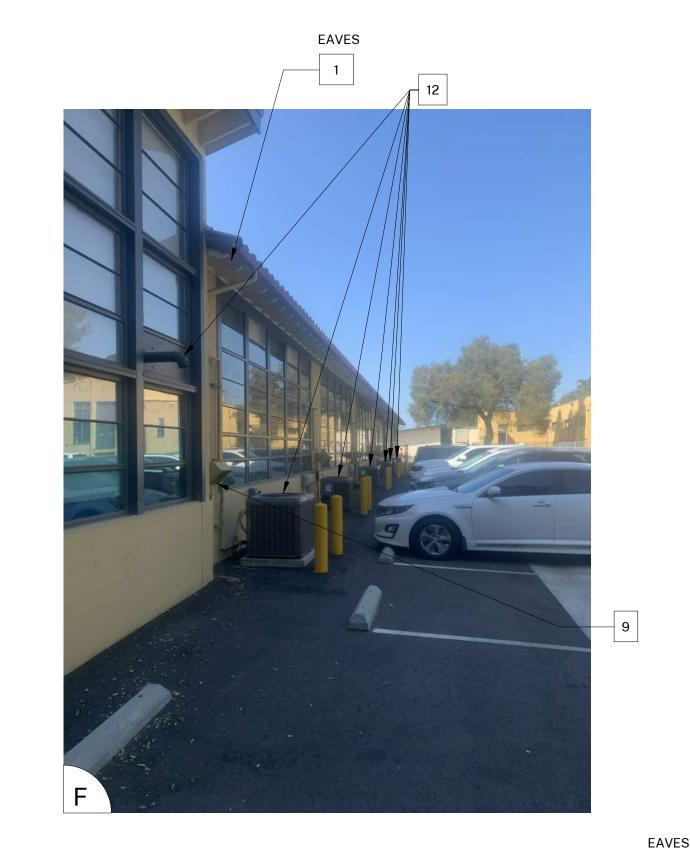
THE ORIGINAL SIZE OF THIS SHEET IS 36"x24". IF THE CURRENT SIZE IS OTHER THAN 36"x24", THEN ADJUST THE SCALE OF THE DRAWINGS ACCORDINGLY. SHEET TITLE:

BUILDING A

2021.010

SHEET NUMBER: A-108









2 35 WAINSCOAT **SHEET KEYNOTES**

NOTE: NOT ALL KEYNOTES USED ON EVERY SHEET

 PAINT COLOR 1 2. PAINT COLOR 2

3. PAINT COLOR 3

4. PAINT COLOR 4

5. REMOVE / PAINT WALL / REINSTALL: EXISTING SIGN 6. PROTECT IN PLACE: EXISTING SECURITY CAMERA TYPICAL AT ALL LOCATIONS

7. PREP / PAINT: UTILITY CONDUITS, CABINETS & HVAC TO MATCH WALL BEYOND. 8. PREP / PAINT: EXISTING SIGNAGE IN PLACE 9. PREP / PAINT: EXISTING LOUVERS AND/OR VENTS, TYPICAL

10. REMOVE / PAINT WALL / REINSTALL: LIGHT FIXTURE ESCUTCHEON PLATE OR LIGHT FIXTURE ITSELF TO WALL SURFACE BEHIND. TYPICAL AT ALL LIGHT FIXTURES U.N.O.

11. PREP / PAINT: EXISTING GUTTERS AND DOWNSPOUTS. PAINT COLOR 4 12. PROTECT IN PLACE: EXISTING GUTTERS AND LEADERHEADS 13. PROTECT IN PLACE: EXISTING LIGHT FIXTURE / SPEAKER / FIRE ALARM DEVICE

14. PREP / PAINT: EXISTING HVAC DUCTWORK WHERE ALREADY PAINTED. U.N.O. 15. PROTECT IN PLACE: EXISTING MURAL. PAINT WALLS AROUND MURAL TO MATCH EXISTING BUILDING COLOR SCHEME. TOUCH-UP/REPAINT MURALS WHERE PAINTED TO MATCH EXISTING.

16. PROTECT IN PLACE: EXISTING DRINKING FOUNTAIN 17. PREP / PAINT: EXISTING PAINTED DRINKING FOUNTAIN CANE DETECTION RAILS

18. PREP/STAIN/SEAL: EXISTING WOOD DISPLAY CASES, FIELD VERIFY STAIN COLOR + SEALER SHEEN

19. REMOVE / DISCARD: EXISTING SIGN 20. REMOVE / SALVAGE TO ARCHITECT: EXISTING SIGN 21. REMOVE ACCESSIBLE SIGN / PAINT WALL / REINSTALL 22. PROTECT IN PLACE: EXISTING CONCRETE, CMU OR TILE

23. PREP / PAINT: EXISTING CONCRETE / CMU WALL 24. PREP / PAINT: EXISTING METAL FENCE & GATE 25. PROTECT IN PLACE: EXISTING MECHANICAL EQUIPMENT

26. PREP / PAINT: EXISTING ROLL-UP DOOR 27. PREP / PAINT: EXISTING STORAGE CONTAINER, ALL SIDES AND TOP, PAINT COLOR 2 28. PREP / PAINT: EXISTING WOOD BENCH / SEATS AND SLEEERS.

29. PREP / PAINT: EXISTING CMU WALLS. PAINT INSIDE AND OUTSIDE OF ENCLOSURE AND DOORS. 30. PREP / PRIME / PAINT: PAVILION PLASTERED SURFACES & EAVES 31. PREP / PAINT: EXISTING DOOR OR WINDOW METAL SECURITY GRATING

32. PATCH / REPAIR / PREP / PRIME / PAINT: EXISTING PLASTER, SEE 1&3/A-201 33. PREP / PAINT: METAL PARAPET WALL CAP 34. PREP / PAINT: PLASTERED ROOF TOP EQUIPMENT SCREEN WALLS INSIDE AND OUT

35. CONTINUE WAINSCOAT AROUND ENTIRE PERIMETER OF BUILDING INCLUDING RECESSED DOOR AND WINDOW RETURNS 36. PREP / PAINT: EXISTING RAIL

37. REMOVE / REPLACE CEILING LIGHTS, OWNER PROVIDED 38. EXISTING MURAL, PAINT OVER MURAL 39. REMOVE AND REPLACE EXISTING EQUIPMENT CLOSET DOOR, FRAME, HARDWARE

AND LOUVER, PAINT COLOR 2 40. PROTECT IN PLACE: EXISTING SIGN/PLAQUE 41. REMOVE EXISTING STRUCTURE

42. PREP/PAINT SAFETY YELLOW 43. REMOVE/PAINT/REINSTALL EQUIPMENT 44. REPAIR/REPLACE/PAINT: DAMAGED WOOD EAVE 45. PREP/PAINT: EXISTING WINDOW FRAMES & MUNTINS

46. REMOVE/DISCARD AS NOTED 47. PROTECT IN PLACE AS NOTED

> **WINDOW** MUNTINS, MULLIONS, AND TRIM THIS BUILDING.

GENERAL NOTES

1. BUILDING PLANS ARE SCHEMATIC TO ONLY SHOW APPROXIMATE OVERALL BUILDING DIMENSIONS, DOOR QUANTITIES AND APPROXIMATE DOOR LOCATIONS AND ARE PROVIDED AS A CONVENIENCE FOR BIDDING. FIELD VERIFY CONDITIONS PRIOR TO BID. REFER TO SHEET KEYNOTES, PHOTOS, AND LEGENDS FOR ADDITIONAL INFORMATION.

2. ALL EXISTING PAINTED EXTERIOR WALLS OF BUILDING, PAINTED ROOF EAVES, OVERHANGS, CONDUITS, CABINTES, LOUVERS, VENTS, DUCTS AND ROOF EAVES AND GABLES INCLUDED IN THE SCOPE OF WORK ARE TO BE REPAINTED COLORS AS LISTED AND AS DETAILED IN THESE DRAWINGS AND SPECIFICATIONS UNLESS NOTED OTHERWISE.

3. ALL EXISTING UNPAINTED EXTERIOR SURFACES ARE TO REMAIN UNPAINTED UNLESS NOTED OTHERWISE. PROTECT IN PLACE ALL UNPAINTED SURFACES. 4. CAREFULLY PRUNE SHRUBS AND PLANTS AND REMOVE WEEDS AND PLANTINGS AT \ BASE OF WALL TO BARE EARTH TO ALLOW FOR COMPLETE WALL COVERAGE.

5. PAINT ALL DOORS, DOOR FRAMES, WINDOWS AND TRIM THROUGHOUT. DO NOT PAINT ALUMINUM WINDOWS PROTECT IN PLACE. 6. TYPICAL WORK AT EXISTING SIGNS TO REMAIN: REMOVE SIGN, PAINT BEHIND SIGN,

CLEAN SIGN, REINSTALL SIGN UNLESS NOTED OTHERWISE. 7. REMOVE AND DISCRO ALL CLASSROOM SIGNS. FIELD VERIFY LOCATIONS WITH

DISTRICT.\(\)

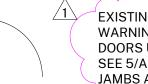
COLOR LEGEND AND NOTES

COLOR 1 - SWISS COFFEE **DUNN EDWARDS DEW341** COLOR 2 - ROYAL GREY DUNN EDWARDS, MATCH EXISTING COLOR 3 - WILD CURRANT SHERWIN WILLIAMS SW7583

COLOR 4 - MATCH TERRA COTTA ROOF TILE, FIELD VERIFY

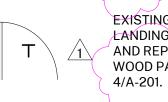
1. PHOTOS WITH KEYNOTES ARE CREATED ELECTRONICALLY AND ARE INTENDED TO BE VIEWED IN COLOR TO SEE LOCATIONS OF COLORS ON THE BUILDINGS. CONTRACTOR SHALL FIELD VERIFY ACTUAL LOCATIONS AND DIMENSIONS OF COLORS PRIOR TO BID.

SYMBOL LEGEND



EXISTING DOOR: FIELD VERIFY SIZES AND CONDITIONS, PAINT DOOR WARNING STRIPING ON LANDING AT ALL OUTSWINGING EXTERIOR DOORS U.N.O. PREP/PAINT EXTERIOR DOOR, DOOR FRAME, TRIM. SEE 5/A-201. PAINT DOOR EDGES, TOPS, AND EXTERIOR HALF OF JAMBS AND FRAMES.

EXISTING RESTROOM DOOR: FIELD VERIFY SIZES AND CONDITIONS, PAINT DOOR WARNING STRIPING ON LANDING AT ALL OUTSWINGING EXTERIOR DOORS U.N.O. PAINT EXTERIOR DOOR FACE, FRAME EXTERIOR AND INTERIOR JAMB TO FACE OF DOOR STOP, APPLY RESTROOM IDENTIFICATION DOOR SIGNAGE ON EXTERIOR AND INTERIOR WHERE DOORS ARE PROPPED OPEN. SEE 2/A-201.\



EXISTING CLASSROOM DOOR, PAINT WARNING STRIPING ON LANDING AT ALL OUTSWINGING EXTERIOR DOORS U.N.O., REMOVE AND REPLACE TRANSOM DOOR LOUVERS AND INFILL WITH SOLID WOOD PANEL. PAINT ENTIRE DOOR AND FRAME COLOR 2. SEE



HARTMANNARCHITECTURESTUDIO.COM 430 S. CARRILLO RD. OJAI, CALIFORNIA 93023 (805) 530-5559

CONSULTANTS:

AGENCY APPROVAL:

SEALS:



MATILIJA MS CAMPUS -WIDE EXTERIOR PAINTING

OWNER:

OJAI UNIFIED SCHOOL DISTRICT 414 EAST OJAI AVENUE OJAI, CA 93023 (805) 640-4300 CONTACT: ADAM DUTTER EMAIL: adutter@ojaiusd.org

PROJECT ADDRESS:

MATILIJA MIDDLE SCHOOL 703 EL PASEO ROAD OJAI, CA 93023

OJAI USD PROJECT NO.: 2021-1600

DATE 7/8/2021 | ADDENDUM #1

PROJECT INFORMATION:

PROJECT NUMBER: PROJECT PHASE: DRAWN BY:

REVIEWED BY:

THE ORIGINAL SIZE OF THIS SHEET IS 36"x24". IF THE CURRENT SIZE IS OTHER THAN 36"x24", THEN ADJUST THE SCALE OF THE DRAWINGS ACCORDINGLY.

SHEET TITLE:

BUILDING A


DESCRIPTION

2021.010

SHEET NUMBER:

A-109

DATE: 05/14/21



TYP COLUMNS THIS WING 3



1. BUILDING PLANS ARE SCHEMATIC TO ONLY SHOW APPROXIMATE OVERALL BUILDING DIMENSIONS, DOOR QUANTITIES AND APPROXIMATE DOOR LOCATIONS AND ARE PROVIDED AS A CONVENIENCE FOR BIDDING. FIELD VERIFY CONDITIONS PRIOR TO BID. REFER TO SHEET KEYNOTES, PHOTOS, AND LEGENDS FOR ADDITIONAL INFORMATION.

2. ALL EXISTING PAINTED EXTERIOR WALLS OF BUILDING, PAINTED ROOF EAVES, OVERHANGS, CONDUITS, CABINTES, LOUVERS, VENTS, DUCTS AND ROOF EAVES AND GABLES INCLUDED IN THE SCOPE OF WORK ARE TO BE REPAINTED COLORS AS LISTED AND AS DETAILED IN THESE DRAWINGS AND SPECIFICATIONS UNLESS NOTED OTHERWISE.

NOTED OTHERWISE.

3. ALL EXISTING UNPAINTED EXTERIOR SURFACES ARE TO REMAIN UNPAINTED UNLESS NOTED OTHERWISE. PROTECT IN PLACE ALL UNPAINTED SURFACES.

4. CAREFULLY PRUNE SHRUBS AND PLANTS AND REMOVE WEEDS AND PLANTINGS AT BASE OF WALL TO BARE EARTH TO ALLOW FOR COMPLETE WALL COVERAGE.

5. PAINT ALL DOORS, DOOR FRAMES, WINDOWS AND TRIM THROUGHOUT. DO NOT PAINT ALUMINUM WINDOWS. PROTECT IN PLACE.

6. TYPICAL WORK AT EXISTING SIGNS TO REMAIN: REMOVE SIGN, PAINT BEHIND SIGN,

CLEÁN SIĞN, REINSTÄLL SIĞN UNLESS NOTED OTHERWISE.

7. REMOVE AND DISCRD ALL CLASSROOM SIĞNS. FIELD VERIFY LOCATIONS WITH DISTRICT.

1

COLOR LEGEND AND NOTES

COLOR 1 - SWISS COFFEE DUNN EDWARDS DEW341

COLOR 2 - ROYAL GREY DUNN EDWARDS, MATCH EXISTING

SHERWIN WILLIAMS SW7583

COLOR 4 - MATCH TERRA COTTA ROOF TILE, FIELD VERIFY

1. PHOTOS WITH KEYNOTES ARE CREATED ELECTRONICALLY AND ARE INTENDED

SHEET KEYNOTES

NOTE: NOT ALL KEYNOTES
USED ON EVERY SHEET

1. PAINT COLOR 1

2. PAINT COLOR 2

3. PAINT COLOR 3

COLOR 3 - WILD CURRANT

COLORS PRIOR TO BID.

4. PAINT COLOR 45. REMOVE / PAINT WALL / REINSTALL: EXISTING SIGN

6. PROTECT IN PLACE: EXISTING SECURITY CAMERA TYPICAL AT ALL LOCATIONS

TO BE VIEWED IN COLOR TO SEE LOCATIONS OF COLORS ON THE BUILDINGS.

CONTRACTOR SHALL FIELD VERIFY ACTUAL LOCATIONS AND DIMENSIONS OF

PREP / PAINT: UTILITY CONDUITS, CABINETS & HVAC TO MATCH WALL BEYOND.
 PREP / PAINT: EXISTING SIGNAGE IN PLACE

9. PREP / PAINT: EXISTING LOUVERS AND/OR VENTS, TYPICAL

10. REMOVE / PAINT WALL / REINSTALL: LIGHT FIXTURE ESCUTCHEON PLATE OR LIGHT FIXTURE ITSELF TO WALL SURFACE BEHIND. TYPICAL AT ALL LIGHT FIXTURES U.N.O. 11. PREP / PAINT: EXISTING GUTTERS AND DOWNSPOUTS. PAINT COLOR 4

12. PROTECT IN PLACE: EXISTING GUTTERS AND LEADERHEADS
13. PROTECT IN PLACE: EXISTING LIGHT FIXTURE / SPEAKER / FIRE ALARM DEVICE
14. PREP / PAINT: EXISTING HVAC DUCTWORK WHERE ALREADY PAINTED, U.N.O.

14. PREP / PAINT: EXISTING HVAC DUCTWORK WHERE ALREADY PAINTED. U.N.O.
 15. PROTECT IN PLACE: EXISTING MURAL. PAINT WALLS AROUND MURAL TO MATCH EXISTING BUILDING COLOR SCHEME. TOUCH-UP/REPAINT MURALS WHERE PAINTED TO MATCH EXISTING.

16. PROTECT IN PLACE: EXISTING DRINKING FOUNTAIN
17. PREP / PAINT: EXISTING PAINTED DRINKING FOUNTAIN CANE DETECTION RAILS

18. PREP/STAIN/SEAL: EXISTING WOOD DISPLAY CASES, FIELD VERIFY STAIN COLOR + SEALER SHEEN

19. REMOVE / DISCARD: EXISTING SIGN

20. REMOVE / SALVAGE TO ARCHITECT: EXISTING SIGN

21. REMOVE ACCESSIBLE SIGN / PAINT WALL / REINSTALL 22. PROTECT IN PLACE: EXISTING CONCRETE, CMU OR TILE

23. PREP / PAINT: EXISTING CONCRETE / CMU WALL

24. PREP / PAINT: EXISTING METAL FENCE & GATE

25. PROTECT IN PLACE: EXISTING MECHANICAL EQUIPMENT

26. PREP / PAINT: EXISTING ROLL-UP DOOR
27. PREP / PAINT: EXISTING STORAGE CONTAINER, ALL SIDES AND TOP, PAINT COLOR 2

28. PREP / PAINT: EXISTING WOOD BENCH / SEATS AND SLEEERS.
29. PREP / PAINT: EXISTING CMU WALLS. PAINT INSIDE AND OUTSIDE OF ENCLOSURE

AND DOORS.
30. PREP / PRIME / PAINT: PAVILION PLASTERED SURFACES & EAVES

30. PREP / PRIME / PAINT: PAVILION PLASTERED SURFACES & EAVES
31. PREP / PAINT: EXISTING DOOR OR WINDOW METAL SECURITY GRATING

32. PATCH / REPAIR / PREP / PRIME / PAINT: EXISTING PLASTER, SEE 1&3/A-201
33. PREP / PAINT: METAL PARAPET WALL CAP
34. PREP / PAINT: PLASTERED ROOF TOP EQUIPMENT SCREEN WALLS INSIDE AND OUT

34. PREP / PAIN I: PLASTERED ROOF TOP EQUIPMENT SCREEN WALLS INSIDE AND C 35. CONTINUE WAINSCOAT AROUND ENTIRE PERIMETER OF BUILDING INCLUDING RECESSED DOOR AND WINDOW RETURNS 36. PREP / PAINT: EXISTING RAIL

37. REMOVE / REPLACE CEILING LIGHTS, OWNER PROVIDED 38. EXISTING MURAL, PAINT OVER MURAL

39. REMOVE AND REPLACE EXISTING EQUIPMENT CLOSET DOOR, FRAME, HARDWARE

AND LOUVER, PAINT COLOR 2
40. PROTECT IN PLACE: EXISTING SIGN/PLAQUE
41. REMOVE EXISTING STRUCTURE

42. PREP/PAINT SAFETY YELLOW
43. REMOVE/PAINT/REINSTALL EQUIPMENT

44. REPAIR/REPLACE/PAINT: DAMAGED WOOD EAVE 45. PREP/PAINT: EXISTING WINDOW FRAMES & MUNTINS

46. REMOVE/DISCARD AS NOTED
47. PROTECT IN PLACE AS NOTED

SYMBOL LEGEND

EXISTING DOOR: FIELD VERIFY SIZES AND CONDITIONS, PAINT DOOR WARNING STRIPING ON LANDING AT ALL OUTSWINGING EXTERIOR DOORS U.N.O. PREP/PAINT EXTERIOR DOOR, DOOR FRAME, TRIM. SEE 5/A-201. PAINT DOOR EDGES, TOPS, AND EXTERIOR HALF OF JAMBS AND FRAMES.

EXISTING RESTROOM DOOR: FIELD VERIFY SIZES AND CONDITIONS, PAINT DOOR WARNING STRIPING ON LANDING AT ALL OUTSWINGING EXTERIOR DOORS U.N.O. PAINT EXTERIOR DOOR FACE, FRAME EXTERIOR AND INTERIOR JAMB TO FACE OF DOOR STOP. APPLY RESTROOM IDENTIFICATION DOOR SIGNAGE ON EXTERIOR AND INTERIOR WHERE DOORS ARE PROPPED OPEN. SEE

EXISTING CLASSROOM DOOR, PAINT WARNING STRIPING ON LANDING AT ALL OUTSWINGING EXTERIOR DOORS U.N.O., REMOVE AND REPLACE TRANSOM DOOR LOUVERS AND INFILL WITH SOLID WOOD PANEL. PAINT ENTIRE DOOR AND FRAME COLOR 2. SEE 4/A-201


HARTMANN

HARTMANNARCHITECTURESTUDIO.COM 430 S. CARRILLO RD. OJAI, CALIFORNIA 93023 (805) 530-5559

CONSULTANTS:

AGENCY APPROVAL:

SEALS:



MATILIJA MS CAMPUS - WIDE EXTERIOR PAINTING

OWNER:

OJAI UNIFIED SCHOOL DISTRICT 414 EAST OJAI AVENUE OJAI, CA 93023 (805) 640-4300 CONTACT: ADAM DUTTER EMAIL: adutter@ojaiusd.org

PROJECT ADDRESS:

MATILIJA MIDDLE SCHOOL 703 EL PASEO ROAD OJAI, CA 93023

OJAI USD PROJECT NO.: 2021-1600

ISSUE:

7/8/2021 ADDENDUM #1

2021.010

PROJECT INFORMATION:

PROJECT NUMBER: PROJECT PHASE: DRAWN BY:

REVIEWED BY:


THE ORIGINAL SIZE OF THIS SHEET IS 36"x24". IF THE CURRENT SIZE IS OTHER THAN 36"x24", THEN ADJUST THE SCALE OF THE DRAWINGS ACCORDINGLY.

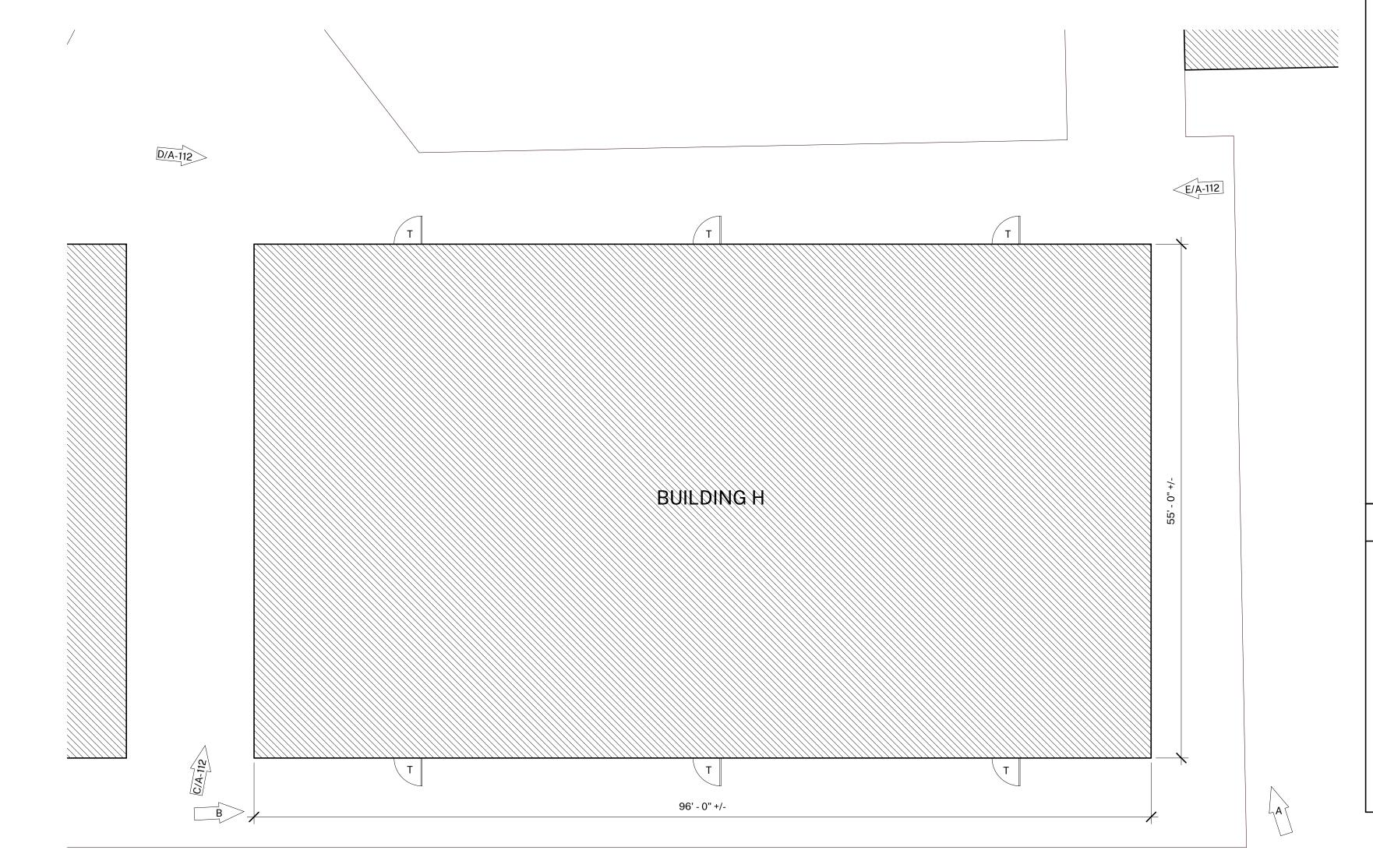
SHEET TITLE:

SHEET NUMBER:

A-110

BUILDING G





1. BUILDING PLANS ARE SCHEMATIC TO ONLY SHOW APPROXIMATE OVERALL BUILDING DIMENSIONS, DOOR QUANTITIES AND APPROXIMATE DOOR LOCATIONS AND ARE PROVIDED AS A CONVENIENCE FOR BIDDING. FIELD VERIFY CONDITIONS PRIOR TO BID. REFER TO SHEET KEYNOTES, PHOTOS, AND LEGENDS FOR

ADDITIONAL INFORMATION.

2. ALL EXISTING PAINTED EXTERIOR WALLS OF BUILDING, PAINTED ROOF EAVES, OVERHANGS, CONDUITS, CABINTES, LOUVERS, VENTS, DUCTS AND ROOF EAVES AND GABLES INCLUDED IN THE SCOPE OF WORK ARE TO BE REPAINTED COLORS AS LISTED AND AS DETAILED IN THESE DRAWINGS AND SPECIFICATIONS UNLESS

NOTED OTHERWISE.

3. ALL EXISTING UNPAINTED EXTERIOR SURFACES ARE TO REMAIN UNPAINTED UNLESS NOTED OTHERWISE. PROTECT IN PLACE ALL UNPAINTED SURFACES.

4. CAREFULLY PRUNE SHRUBS AND PLANTS AND REMOVE WEEDS AND PLANTINGS AT BASE OF WALL TO BARE EARTH TO ALLOW FOR COMPLETE WALL COVERAGE.

5. PAINT ALL DOORS, DOOR FRAMES, WINDOWS AND TRIM THROUGHOUT. DO NOT PAINT ALUMINUM WINDOWS. PROTECT IN PLACE.

6. TYPICAL WORK AT EXISTING SIGNS TO REMAIN: REMOVE SIGN, PAINT BEHIND SIGN,

CLEÁN SIGN, REINSTALL SIGN UNLESS NOTED OTHERWISE.

7. REMOVE AND DISCRD ALL CLASSROOM SIGNS. FIELD VERIFY LOCATIONS WITH DISTRICT.

1

COLOR LEGEND AND NOTES

COLOR 1 - SWISS COFFEE DUNN EDWARDS DEW341

COLOR 2 - ROYAL GREY DUNN EDWARDS, MATCH EXISTING

COLOR 3 - WILD CURRANT SHERWIN WILLIAMS SW7583

COLOR 4 - MATCH TERRA COTTA ROOF TILE, FIELD VERIFY

1. PHOTOS WITH KEYNOTES ARE CREATED ELECTRONICALLY AND ARE INTENDED TO BE VIEWED IN COLOR TO SEE LOCATIONS OF COLORS ON THE BUILDINGS. CONTRACTOR SHALL FIELD VERIFY ACTUAL LOCATIONS AND DIMENSIONS OF

SHEET KEYNOTES

COLORS PRIOR TO BID.

NOTE: NOT ALL KEYNOTES USED ON EVERY SHEET

1. PAINT COLOR 1

2. PAINT COLOR 2

3. PAINT COLOR 3

4. PAINT COLOR 45. REMOVE / PAINT WALL / REINSTALL: EXISTING SIGN

6. PROTECT IN PLACE: EXISTING SECURITY CAMERA TYPICAL AT ALL LOCATIONS
7. PREP / PAINT: UTILITY CONDUITS, CABINETS & HVAC TO MATCH WALL BEYOND.

8. PREP / PAINT: EXISTING SIGNAGE IN PLACE

9. PREP / PAINT: EXISTING LOUVERS AND/OR VENTS, TYPICAL
10. REMOVE / PAINT WALL / REINSTALL: LIGHT FIXTURE ESCUTCHEON PLATE OR LIGHT FIXTURE ITSELF TO WALL SURFACE BEHIND. TYPICAL AT ALL LIGHT FIXTURES U.N.O.

11. PREP / PAINT: EXISTING GUTTERS AND DOWNSPOUTS. PAINT COLOR 4
12. PROTECT IN PLACE: EXISTING GUTTERS AND LEADERHEADS
13. PROTECT IN PLACE: EXISTING LIGHT FIXTURE / SPEAKER / FIRE ALARM DEVICE

13. PROTECT IN PLACE: EXISTING LIGHT FIXTURE / SPEAKER / FIRE ALARM DEVICE
14. PREP / PAINT: EXISTING HVAC DUCTWORK WHERE ALREADY PAINTED. U.N.O.
15. PROTECT IN PLACE: EXISTING MURAL. PAINT WALLS AROUND MURAL TO MATCH
EXISTING BUILDING COLOR SCHEME. TOUCH-UP/REPAINT MURALS WHERE PAINTED
TO MATCH EXISTING.

16. PROTECT IN PLACE: EXISTING DRINKING FOUNTAIN
17. PREP / PAINT: EXISTING PAINTED DRINKING FOUNTAIN CANE DETECTION RAILS

17. PREP / PAINT: EXISTING PAINTED DRINKING FOUNTAIN CANE DETECTION RAILS

18. PREP/STAIN/SEAL: EXISTING WOOD DISPLAY CASES, FIELD VERIFY STAIN COLOR +

SEALER SHEEN

19. REMOVE / DISCARD: EXISTING SIGN

20. REMOVE / SALVAGE TO ARCHITECT: EXISTING SIGN
21. REMOVE ACCESSIBLE SIGN / PAINT WALL / REINSTALL
22. PROTECT IN PLACE: EXISTING CONCRETE, CMU OR TILE

23. PREP / PAINT: EXISTING CONCRETE / CMU WALL
24. PREP / PAINT: EXISTING METAL FENCE & GATE
25. PROTECT IN PLACE: EXISTING MECHANICAL EQUIPMENT

26. PREP / PAINT: EXISTING ROLL-UP DOOR
27. PREP / PAINT: EXISTING STORAGE CONTAINER, ALL SIDES AND TOP, PAINT COLOR 2

28. PREP / PAINT: EXISTING WOOD BENCH / SEATS AND SLEEERS.29. PREP / PAINT: EXISTING CMU WALLS. PAINT INSIDE AND OUTSIDE OF ENCLOSURE AND DOORS.

30. PREP / PRIME / PAINT: PAVILION PLASTERED SURFACES & EAVES
31. PREP / PAINT: EXISTING DOOR OR WINDOW METAL SECURITY GRATING
32. PATCH / REPAIR / PREP / PRIME / PAINT: EXISTING PLASTER, SEE 1&3/A-201

33. PREP / PAINT: METAL PARAPET WALL CAP
34. PREP / PAINT: PLASTERED ROOF TOP EQUIPMENT SCREEN WALLS INSIDE AND OUT
35. CONTINUE WAINSCOAT AROUND ENTIRE PERIMETER OF BUILDING INCLUDING
RECESSED DOOR AND WINDOW RETURNS

36. PREP / PAINT: EXISTING RAIL
37. REMOVE / REPLACE CEILING LIGHTS, OWNER PROVIDED
38. EXISTING MURAL PAINT OVER MURAL

38. EXISTING MURAL, PAINT OVER MURAL
39. REMOVE AND REPLACE EXISTING EQUIPMENT CLOSET DOOR, FRAME, HARDWARE
AND LOUVER, PAINT COLOR 2

40. PROTECT IN PLACE: EXISTING SIGN/PLAQUE
41. REMOVE EXISTING STRUCTURE
42. PREP/PAINT SAFETY YELLOW

43. REMOVE/PAINT/REINSTALL EQUIPMENT
44. REPAIR/REPLACE/PAINT: DAMAGED WOOD EAVE
45. PREP/PAINT: EXISTING WINDOW FRAMES & MUNTINS
46. REMOVE/DISCARD AS NOTED

47. PROTECT IN PLACE AS NOTED SYMBOL LEGEND

EXISTING DOOR: FIELD VERIFY SIZES AND CONDITIONS, PAINT DOOR WARNING STRIPING ON LANDING AT ALL OUTSWINGING EXTERIOR DOORS U.N.O. PREP/PAINT EXTERIOR DOOR, DOOR FRAME, TRIM. SEE 5/A-201. PAINT DOOR EDGES, TOPS, AND EXTERIOR HALF OF JAMBS AND FRAMES.

EXISTING RESTROOM DOOR: FIELD VERIFY SIZES AND CONDITIONS, PAINT DOOR WARNING STRIPING ON LANDING AT ALL OUTSWINGING EXTERIOR DOORS U.N.O. PAINT EXTERIOR DOOR FACE, FRAME EXTERIOR AND INTERIOR JAMB TO FACE OF DOOR STOP, APPLY RESTROOM IDENTIFICATION DOOR SIGNAGE ON EXTERIOR AND INTERIOR WHERE DOORS ARE PROPPED OPEN. SEE 2/A-201.

T AN WC 4/A

EXISTING CLASSROOM DOOR, PAINT WARNING STRIPING ON LANDING AT ALL OUTSWINGING EXTERIOR DOORS U.N.O., REMOVE AND REPLACE TRANSOM DOOR LOUVERS AND INFILL WITH SOLID WOOD PANEL. PAINT ENTIRE DOOR AND FRAME COLOR 2. SEE 4/A-201.

AGENCY APPROVAL:



HARTMANNARCHITECTURESTUDIO.COM 430 S. CARRILLO RD. OJAI, CALIFORNIA 93023 (805) 530-5559

CONSULTANTS:

SEALS:



MATILIJA MS CAMPUS - WIDE EXTERIOR PAINTING

OWNER:

OJAI UNIFIED SCHOOL DISTRICT 414 EAST OJAI AVENUE OJAI, CA 93023 (805) 640-4300 CONTACT: ADAM DUTTER EMAIL: adutter@ojaiusd.org

PROJECT ADDRESS:

MATILIJA MIDDLE SCHOOL
703 EL PASEO ROAD
OJAI, CA 93023

OJAI USD PROJECT NO.: 2021-1600

ISSUE:

MARK DATE

7/8/2021 ADDENDUM #1

2021.010

7/0/2021 ADDENDUM #1

DIFCT INFORMATION:

PROJECT INFORMATION: PROJECT NUMBER: PROJECT PHASE:

PROJECT PHASE:
DRAWN BY:
REVIEWED BY:

THE ORIGINAL SIZE OF THIS SHEET IS 36"x24". IF THE CURRENT SIZE IS OTHER THAN 36"x24", THEN ADJUST THE SCALE OF THE DRAWINGS ACCORDINGLY.

SHEET TITLE:

BUILDING H

SHEET NUMBER:

A-111

DATE: 05/14/21

1 BUILDING H 1/8" = 1'-0" —(I\

4

.

ENTIRE EAVES INCLUDING JOISTS, SHEATHING AND BLOCKING SEE SYMBOL LEGEND FOR WORK ON DOORS HORIZONTAL 16" 2 HORIZONTAL STRIPE STRIPE ALL ALL AROUND BUILDING AROUND BUILDING HORIZONTAL STRIPE ALL AROUND BUILDING

GENERAL NOTES

TYP AT ALL CLASSROOM

SIGNS THIS

NUMBER

BUILDING

. BUILDING PLANS ARE SCHEMATIC TO ONLY SHOW APPROXIMATE OVERALL BUILDING DIMENSIONS, DOOR QUANTITIES AND APPROXIMATE DOOR LOCATIONS AND ARE PROVIDED AS A CONVENIENCE FOR BIDDING. FIELD VERIFY CONDITIONS PRIOR TO BID. REFER TO SHEET KEYNOTES, PHOTOS, AND LEGENDS FOR ADDITIONAL INFORMATION.

2. ALL EXISTING PAINTED EXTERIOR WALLS OF BUILDING, PAINTED ROOF EAVES, OVERHANGS, CONDUITS, CABINTES, LOUVERS, VENTS, DUCTS AND ROOF EAVES AND GABLES INCLUDED IN THE SCOPE OF WORK ARE TO BE REPAINTED COLORS AS LISTED AND AS DETAILED IN THESE DRAWINGS AND SPECIFICATIONS UNLESS NOTED OTHERWISE.

3. ALL EXISTING UNPAINTED EXTERIOR SURFACES ARE TO REMAIN UNPAINTED UNLESS NOTED OTHERWISE. PROTECT IN PLACE ALL UNPAINTED SURFACES. 4. CAREFULLY PRUNE SHRUBS AND PLANTS AND REMOVE WEEDS AND PLANTINGS AT \ BASE OF WALL TO BARE EARTH TO ALLOW FOR COMPLETE WALL COVERAGE. 5. PAINT ALL DOORS, DOOR FRAMES, WINDOWS AND TRIM THROUGHOUT. DO NOT

PAINT ALUMINUM WINDOWS PROTECT IN PLACE. 6. TYPICAL WORK AT EXISTING SIGNS TO REMAIN: REMOVE SIGN, PAINT BEHIND SIGN, CLEÁN SIĞN, REINSTALL SÍGN UNLESS NOTED OTHERWISE.

7. REMOVE AND DISCRO ALL CLASSROOM SIGNS. FIELD VERIFY LOCATIONS WITH DISTRICT.

COLOR LEGEND AND NOTES

DUNN EDWARDS DEW341 COLOR 1 - SWISS COFFEE COLOR 2 - ROYAL GREY DUNN EDWARDS, MATCH EXISTING COLOR 3 - WILD CURRANT SHERWIN WILLIAMS SW7583

COLOR 4 - MATCH TERRA COTTA ROOF TILE, FIELD VERIFY

1. PHOTOS WITH KEYNOTES ARE CREATED ELECTRONICALLY AND ARE INTENDED TO BE VIEWED IN COLOR TO SEE LOCATIONS OF COLORS ON THE BUILDINGS. CONTRACTOR SHALL FIELD VERIFY ACTUAL LOCATIONS AND DIMENSIONS OF COLORS PRIOR TO BID.

SHEET KEYNOTES

NOTE: NOT ALL KEYNOTES

USED ON EVERY SHEET

1. PAINT COLOR 1

2. PAINT COLOR 2

3. PAINT COLOR 3 4. PAINT COLOR 4

SEALER SHEEN

5. REMOVE / PAINT WALL / REINSTALL: EXISTING SIGN

6. PROTECT IN PLACE: EXISTING SECURITY CAMERA TYPICAL AT ALL LOCATIONS

7. PREP / PAINT: UTILITY CONDUITS, CABINETS & HVAC TO MATCH WALL BEYOND.

8. PREP / PAINT: EXISTING SIGNAGE IN PLACE 9. PREP / PAINT: EXISTING LOUVERS AND/OR VENTS, TYPICAL

10. REMOVE / PAINT WALL / REINSTALL: LIGHT FIXTURE ESCUTCHEON PLATE OR LIGHT FIXTURE ITSELF TO WALL SURFACE BEHIND. TYPICAL AT ALL LIGHT FIXTURES U.N.O. 11. PREP / PAINT: EXISTING GUTTERS AND DOWNSPOUTS. PAINT COLOR 4

12. PROTECT IN PLACE: EXISTING GUTTERS AND LEADERHEADS 13. PROTECT IN PLACE: EXISTING LIGHT FIXTURE / SPEAKER / FIRE ALARM DEVICE 14. PREP / PAINT: EXISTING HVAC DUCTWORK WHERE ALREADY PAINTED. U.N.O. 15. PROTECT IN PLACE: EXISTING MURAL. PAINT WALLS AROUND MURAL TO MATCH

EXISTING BUILDING COLOR SCHEME. TOUCH-UP/REPAINT MURALS WHERE PAINTED TO MATCH EXISTING.

16. PROTECT IN PLACE: EXISTING DRINKING FOUNTAIN 17. PREP / PAINT: EXISTING PAINTED DRINKING FOUNTAIN CANE DETECTION RAILS 18. PREP/STAIN/SEAL: EXISTING WOOD DISPLAY CASES, FIELD VERIFY STAIN COLOR +

19. REMOVE / DISCARD: EXISTING SIGN 20. REMOVE / SALVAGE TO ARCHITECT: EXISTING SIGN 21. REMOVE ACCESSIBLE SIGN / PAINT WALL / REINSTALL

22. PROTECT IN PLACE: EXISTING CONCRETE, CMU OR TILE 23. PREP / PAINT: EXISTING CONCRETE / CMU WALL 24. PREP / PAINT: EXISTING METAL FENCE & GATE 25. PROTECT IN PLACE: EXISTING MECHANICAL EQUIPMENT

26. PREP / PAINT: EXISTING ROLL-UP DOOR 27. PREP / PAINT: EXISTING STORAGE CONTAINER, ALL SIDES AND TOP, PAINT COLOR 2

28. PREP / PAINT: EXISTING WOOD BENCH / SEATS AND SLEEERS. 29. PREP / PAINT: EXISTING CMU WALLS. PAINT INSIDE AND OUTSIDE OF ENCLOSURE

AND DOORS. 30. PREP / PRIME / PAINT: PAVILION PLASTERED SURFACES & EAVES 31. PREP / PAINT: EXISTING DOOR OR WINDOW METAL SECURITY GRATING 32. PATCH / REPAIR / PREP / PRIME / PAINT: EXISTING PLASTER, SEE 1&3/A-201

33. PREP / PAINT: METAL PARAPET WALL CAP 34. PREP / PAINT: PLASTERED ROOF TOP EQUIPMENT SCREEN WALLS INSIDE AND OUT 35. CONTINUE WAINSCOAT AROUND ENTIRE PERIMETER OF BUILDING INCLUDING RECESSED DOOR AND WINDOW RETURNS

36. PREP / PAINT: EXISTING RAIL 37. REMOVE / REPLACE CEILING LIGHTS, OWNER PROVIDED

38. EXISTING MURAL, PAINT OVER MURAL 39. REMOVE AND REPLACE EXISTING EQUIPMENT CLOSET DOOR, FRAME, HARDWARE

AND LOUVER, PAINT COLOR 2 40. PROTECT IN PLACE: EXISTING SIGN/PLAQUE 41. REMOVE EXISTING STRUCTURE 42. PREP/PAINT SAFETY YELLOW

43. REMOVE/PAINT/REINSTALL EQUIPMENT 44. REPAIR/REPLACE/PAINT: DAMAGED WOOD EAVE 45. PREP/PAINT: EXISTING WINDOW FRAMES & MUNTINS

46. REMOVE/DISCARD AS NOTED 47. PROTECT IN PLACE AS NOTED

ENTIRE EAVES INCLUDING JOISTS, SHEATHING AND BLOCKING

HARTMANNARCHITECTURESTUDIO.COM 430 S. CARRILLO RD. OJAI, CALIFORNIA 93023 (805) 530-5559

CONSULTANTS:

AGENCY APPROVAL:

SEALS:



MATILIJA MS CAMPUS -WIDE EXTERIOR PAINTING

OWNER:

OJAI UNIFIED SCHOOL DISTRICT 414 EAST OJAI AVENUE OJAI, CA 93023 (805) 640-4300 CONTACT: ADAM DUTTER EMAIL: adutter@ojaiusd.org

PROJECT ADDRESS:

MATILIJA MIDDLE SCHOOL 703 EL PASEO ROAD OJAI, CA 93023

OJAI USD PROJECT NO.: 2021-1600

ISSUE: DATE DESCRIPTION 7/8/2021 | ADDENDUM #1

PROJECT INFORMATION: PROJECT NUMBER: PROJECT PHASE:

DRAWN BY:

REVIEWED BY:

THE ORIGINAL SIZE OF THIS SHEET IS 36"x24". IF THE CURRENT SIZE IS OTHER THAN 36"x24", THEN ADJUST THE SCALE OF THE DRAWINGS ACCORDING! Y SHEET TITLE:


BUILDING H

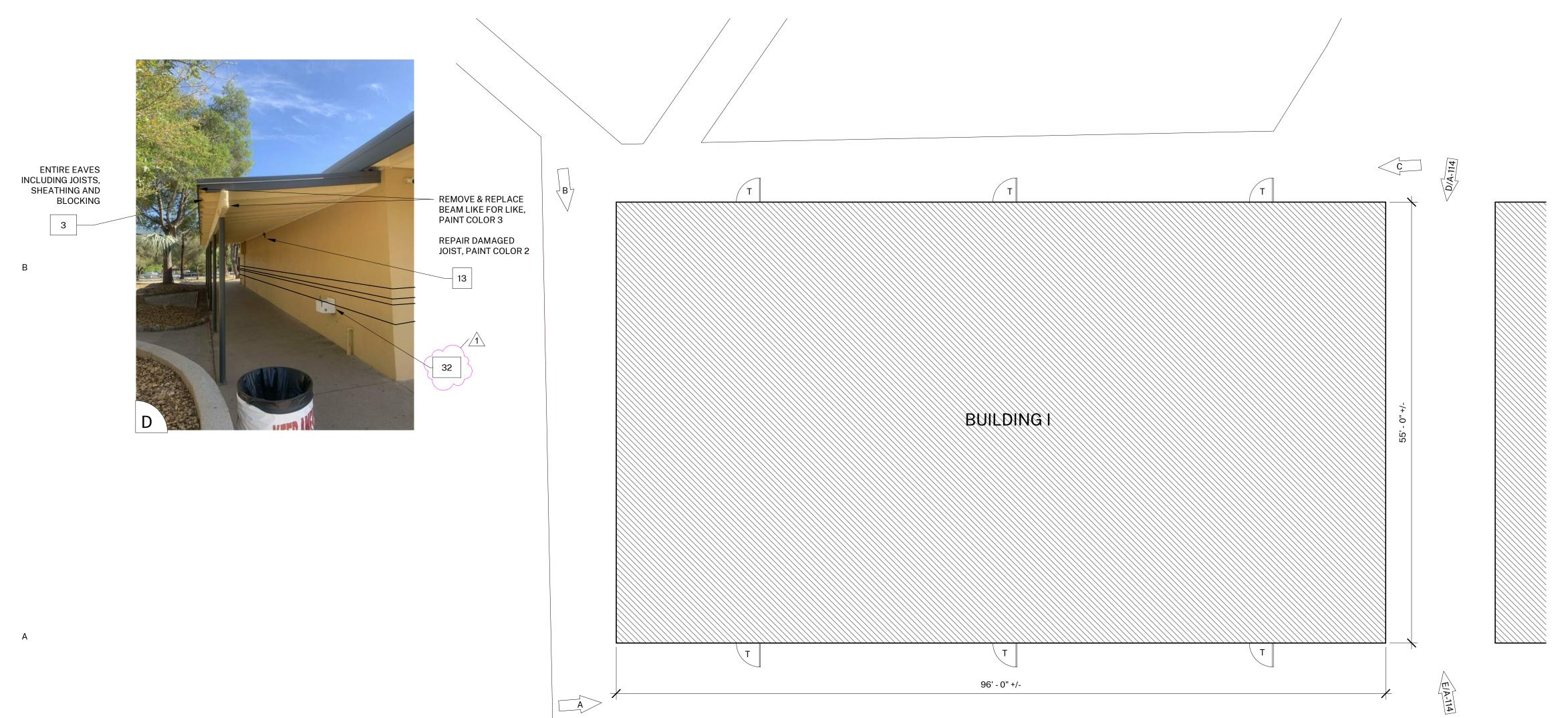
2021.010

PBS

DATE: 05/14/21

SHEET NUMBER:





1. BUILDING PLANS ARE SCHEMATIC TO ONLY SHOW APPROXIMATE OVERALL BUILDING DIMENSIONS, DOOR QUANTITIES AND APPROXIMATE DOOR LOCATIONS AND ARE PROVIDED AS A CONVENIENCE FOR BIDDING. FIELD VERIFY CONDITIONS PRIOR TO BID. REFER TO SHEET KEYNOTES, PHOTOS, AND LEGENDS FOR ADDITIONAL INFORMATION.

2. ALL EXISTING PAINTED EXTERIOR WALLS OF BUILDING, PAINTED ROOF EAVES, OVERHANGS, CONDUITS, CABINTES, LOUVERS, VENTS, DUCTS AND ROOF EAVES AND GABLES INCLUDED IN THE SCOPE OF WORK ARE TO BE REPAINTED COLORS AS LISTED AND AS DETAILED IN THESE DRAWINGS AND SPECIFICATIONS UNLESS NOTED OTHERWISE

NOTED OTHERWISE.

3. ALL EXISTING UNPAINTED EXTERIOR SURFACES ARE TO REMAIN UNPAINTED UNLESS NOTED OTHERWISE. PROTECT IN PLACE ALL UNPAINTED SURFACES.

4. CAREFULLY PRUNE SHRUBS AND PLANTS AND REMOVE WEEDS AND PLANTINGS AT

5. PAINT ALL DOORS, DOOR FRAMES, WINDOWS AND TRIM THROUGHOUT. DO NOT PAINT ALUMINUM WINDOWS. PROTECT IN PLACE.

6. TYPICAL WORK AT EXISTING SIGNS TO REMAIN: REMOVE SIGN, PAINT BEHIND SIGN,

BASE OF WALL TO BARE EARTH TO ALLOW FOR COMPLETE WALL COVERAGE.

CLEAN SIGN, REINSTALL SIGN UNLESS NOTED OTHERWISE.

7. REMOVE AND DISCRD ALL CLASSROOM SIGNS. FIELD VERIFY LOCATIONS WITH

DISTRICT.

COLOR LEGEND AND NOTES

COLOR 1 - SWISS COFFEE DUNN EDWARDS DEW341

COLOR 2 - ROYAL GREY DUNN EDWARDS, MATCH EXISTING

COLOR 3 - WILD CURRANT SHERWIN WILLIAMS SW7583

COLOR 4 - MATCH TERRA COTTA ROOF TILE, FIELD VERIFY

1. PHOTOS WITH KEYNOTES ARE CREATED ELECTRONICALLY AND ARE INTENDED TO BE VIEWED IN COLOR TO SEE LOCATIONS OF COLORS ON THE BUILDINGS. CONTRACTOR SHALL FIELD VERIFY ACTUAL LOCATIONS AND DIMENSIONS OF COLORS PRIOR TO BID.

SHEET KEYNOTES

NOTE: NOT ALL KEYNOTES
USED ON EVERY SHEET

PAINT COLOR 1
 PAINT COLOR 2

2. PAINT COLOR 2
3. PAINT COLOR 3

3. PAINT COLOR 34. PAINT COLOR 4

5. REMOVE / PAINT WALL / REINSTALL: EXISTING SIGN

6. PROTECT IN PLACE: EXISTING SECURITY CAMERA TYPICAL AT ALL LOCATIONS
7. PREP / PAINT: UTILITY CONDUITS, CABINETS & HVAC TO MATCH WALL BEYOND.

8. PREP / PAINT: EXISTING SIGNAGE IN PLACE9. PREP / PAINT: EXISTING LOUVERS AND/OR VENTS, TYPICAL

10. REMOVE / PAINT WALL / REINSTALL: LIGHT FIXTURE ESCUTCHEON PLATE OR LIGHT FIXTURE ITSELF TO WALL SURFACE BEHIND. TYPICAL AT ALL LIGHT FIXTURES U.N.O. 11. PREP / PAINT: EXISTING GUTTERS AND DOWNSPOUTS. PAINT COLOR 4

12. PROTECT IN PLACE: EXISTING GUTTERS AND LEADERHEADS
13. PROTECT IN PLACE: EXISTING LIGHT FIXTURE / SPEAKER / FIRE ALARM DEVICE
14. PREP / PAINT: EXISTING HVAC DUCTWORK WHERE ALREADY PAINTED. U.N.O.
15. PROTECT IN PLACE: EXISTING MURAL. PAINT WALLS AROUND MURAL TO MATCH EXISTING BUILDING COLOR SCHEME. TOUCH-UP/REPAINT MURALS WHERE PAINTED

TO MATCH EXISTING.

16. PROTECT IN PLACE: EXISTING DRINKING FOUNTAIN

17. PREP / PAINT: EXISTING PAINTED DRINKING FOUNTAIN CANE DETECTION RAILS
18. PREP/STAIN/SEAL: EXISTING WOOD DISPLAY CASES, FIELD VERIFY STAIN COLOR + SEALER SHEEN
19. REMOVE / DISCARD: EXISTING SIGN

20. REMOVE / SALVAGE TO ARCHITECT: EXISTING SIGN
21. REMOVE ACCESSIBLE SIGN / PAINT WALL / REINSTALL

22. PROTECT IN PLACE: EXISTING CONCRETE, CMU OR TILE
23. PREP / PAINT: EXISTING CONCRETE / CMU WALL

24. PREP / PAINT: EXISTING METAL FENCE & GATE 25. PROTECT IN PLACE: EXISTING MECHANICAL EQUIPMENT

26. PREP / PAINT: EXISTING ROLL-UP DOOR
27. PREP / PAINT: EXISTING STORAGE CONTAINER, ALL SIDES AND TOP, PAINT COLOR 2

28. PREP / PAINT: EXISTING WOOD BENCH / SEATS AND SLEEERS.
29. PREP / PAINT: EXISTING CMU WALLS. PAINT INSIDE AND OUTSIDE OF ENCLOSURE

AND DOORS.

30. PREP / PRIME / PAINT: PAVILION PLASTERED SURFACES & EAVES

31. PREP / PAINT: EXISTING DOOR OR WINDOW METAL SECURITY GRATING

32. PATCH / REPAIR / PREP / PRIME / PAINT: EXISTING PLASTER, SEE 1&3/A-201
33. PREP / PAINT: METAL PARAPET WALL CAP
34. PREP / PAINT: PLASTERED ROOF TOP EQUIPMENT SCREEN WALLS INSIDE AND OUT
35. CONTINUE WAINSCOAT AROUND ENTIRE PERIMETER OF BUILDING INCLUDING

RECESSED DOOR AND WINDOW RETURNS

36. PREP / PAINT: EXISTING RAIL

37. REMOVE / REPLACE CEILING LIGHTS, OWNER PROVIDED

38. EXISTING MURAL, PAINT OVER MURAL
39. REMOVE AND REPLACE EXISTING EQUIPMENT CLOSET DOOR, FRAME, HARDWARE
AND LOUVER, PAINT COLOR 2

40. PROTECT IN PLACE: EXISTING SIGN/PLAQUE
41. REMOVE EXISTING STRUCTURE
42. PREP/PAINT SAFETY YELLOW

43. REMOVE/PAINT/REINSTALL EQUIPMENT
44. REPAIR/REPLACE/PAINT: DAMAGED WOOD EAVE
45. PREP/PAINT: EXISTING WINDOW FRAMES & MUNTINS

46. REMOVE/DISCARD AS NOTED 47. PROTECT IN PLACE AS NOTED

SYMBOL LEGEND

EXISTING DOOR: FIELD VERIFY SIZES AND CONDITIONS, PAINT DOOR WARNING STRIPING ON LANDING AT ALL OUTSWINGING EXTERIOR DOORS U.N.O. PREP/PAINT EXTERIOR DOOR, DOOR FRAME, TRIM. SEE 5/A-201. PAINT DOOR EDGES, TOPS, AND EXTERIOR HALF OF JAMBS AND FRAMES.

EXISTING RESTROOM DOOR: FIELD VERIFY SIZES AND CONDITIONS,

EXISTING RESTROOM DOOR: FIELD VERIFY SIZES AND CONDITIONS, PAINT DOOR WARNING STRIPING ON LANDING AT ALL OUTSWINGING EXTERIOR DOORS U.N.O. PAINT EXTERIOR DOOR FACE, FRAME EXTERIOR AND INTERIOR JAMB TO FACE OF DOOR STOP. APPLY RESTROOM IDENTIFICATION DOOR SIGNAGE ON EXTERIOR AND INTERIOR WHERE DOORS ARE PROPPED OPEN. SEE 2/A-201.

T

EXISTING CLASSROOM DOOR, PAINT WARNING STRIPING ON LANDING AT ALL OUTSWINGING EXTERIOR DOORS U.N.O., REMOVE AND REPLACE TRANSOM DOOR LOUVERS AND INFILL WITH SOLID WOOD PANEL. PAINT ENTIRE DOOR AND FRAME COLOR 2. SEE

HARTMANN

HARTMANNARCHITECTURESTUDIO.COM 430 S. CARRILLO RD. OJAI, CALIFORNIA 93023 (805) 530-5559

CONSULTANTS:

AGENCY APPROVAL:

SEALS:



MATILIJA MS CAMPUS - WIDE EXTERIOR PAINTING

OWNER:

OJAI UNIFIED SCHOOL DISTRICT 414 EAST OJAI AVENUE OJAI, CA 93023 (805) 640-4300 CONTACT: ADAM DUTTER EMAIL: adutter@ojaiusd.org

PROJECT ADDRESS:

MATILIJA MIDDLE SCHOOL
703 EL PASEO ROAD

OJAI, CA 93023

OJAI USD PROJECT NO.: 2021-1600

ISSUE:
MARK DATE

7/8/2021 ADDENDUM #1

2021.010

PBS

770/2021 ADDENDOW#1

PROJECT INFORMATION: PROJECT NUMBER:

PROJECT NUMBER: PROJECT PHASE: DRAWN BY:

REVIEWED BY:

THE ORIGINAL SIZE OF THIS SHEET IS 36"x24". IF THE CURRENT SIZE IS OTHER THAN 36"x24". THEN ADJUST THE SCALE OF THE DRAWINGS ACCORDINGLY.

36"x24", THEN ADJUST THE SCALE OF THE DRAWINGS ACCORDINGLY.

SHEET TITLE:

BUILDING I

A-113

DATE: 05/14/21

SHEET NUMBER:

1) BUILDING I 1/8" = 1'-0"

TYP AT ALL CLASSROOM

5



1 BUILDING J 1/8" = 1'-0"

AGENCY APPROVAL:

NOTE: NOT ALL KEYNOTES

HARTMANNARCHITECTURESTUDIO.COM 430 S. CARRILLO RD. OJAI, CALIFORNIA 93023 (805) 530-5559

CONSULTANTS:

SEALS:

MATILIJA MS CAMPUS -WIDE EXTERIOR PAINTING

OWNER: OJAI UNIFIED SCHOOL DISTRICT

414 EAST OJAI AVENUE OJAI, CA 93023 (805) 640-4300 CONTACT: ADAM DUTTER EMAIL: adutter@ojaiusd.org

PROJECT ADDRESS: MATILIJA MIDDLE SCHOOL 703 EL PASEO ROAD OJAI, CA 93023

OJAI USD PROJECT NO.: 2021-1600

ISSUE: DATE DESCRIPTION 7/8/2021 | ADDENDUM #1

PROJECT INFORMATION: PROJECT NUMBER: PROJECT PHASE:

DRAWN BY: **REVIEWED BY:** THE ORIGINAL SIZE OF THIS SHEET IS 36"x24". IF THE CURRENT SIZE IS OTHER THAN 36"x24", THEN ADJUST THE SCALE OF THE DRAWINGS ACCORDINGLY.

SHEET TITLE:


BUILDING J

2021.010

PBS

SHEET NUMBER:

A-115







1. BUILDING PLANS ARE SCHEMATIC TO ONLY SHOW APPROXIMATE OVERALL BUILDING DIMENSIONS, DOOR QUANTITIES AND APPROXIMATE DOOR LOCATIONS AND ARE PROVIDED AS A CONVENIENCE FOR BIDDING. FIELD VERIFY CONDITIONS PRIOR TO BID. REFER TO SHEET KEYNOTES, PHOTOS, AND LEGENDS FOR ADDITIONAL INFORMATION.

2. ALL EXISTING PAINTED EXTERIOR WALLS OF BUILDING, PAINTED ROOF EAVES, OVERHANGS, CONDUITS, CABINTES, LOUVERS, VENTS, DUCTS AND ROOF EAVES AND GABLES INCLUDED IN THE SCOPE OF WORK ARE TO BE REPAINTED COLORS AS LISTED AND AS DETAILED IN THESE DRAWINGS AND SPECIFICATIONS UNLESS

NOTED OTHERWISE. 3. ALL EXISTING UNPAINTED EXTERIOR SURFACES ARE TO REMAIN UNPAINTED UNLESS NOTED OTHERWISE. PROTECT IN PLACE ALL UNPAINTED SURFACES. 4. CAREFULLY PRUNE SHRUBS AND PLANTS AND REMOVE WEEDS AND PLANTINGS AT \ BASE OF WALL TO BARE EARTH TO ALLOW FOR COMPLETE WALL COVERAGE.

5. PAINT ALL DOORS, DOOR FRAMES, WINDOWS AND TRIM THROUGHOUT. DO NOT PAINT ALUMINUM WINDOWS. PROTECT IN PLACE. 6. TYPICAL WORK AT EXISTING SIGNS TO REMAIN: REMOVE SIGN, PAINT BEHIND SIGN,

CLEÁN SIĞN, REINSTALL SÍGN UNLESS NOTED OTHERWISE. 7. REMOVE AND DISCRO ALL CLASSROOM SIGNS. FIELD VERIFY LOCATIONS WITH DISTRICT.

COLOR LEGEND AND NOTES

COLOR 1 - SWISS COFFEE DUNN EDWARDS DEW341

DUNN EDWARDS, MATCH EXISTING COLOR 2 - ROYAL GREY COLOR 3 - WILD CURRANT SHERWIN WILLIAMS SW7583

COLOR 4 - MATCH TERRA COTTA ROOF TILE, FIELD VERIFY

1. PHOTOS WITH KEYNOTES ARE CREATED ELECTRONICALLY AND ARE INTENDED TO BE VIEWED IN COLOR TO SEE LOCATIONS OF COLORS ON THE BUILDINGS. CONTRACTOR SHALL FIELD VERIFY ACTUAL LOCATIONS AND DIMENSIONS OF COLORS PRIOR TO BID.

SHEET KEYNOTES

NOTE: NOT ALL KEYNOTES **USED ON EVERY SHEET**

1. PAINT COLOR 1

2. PAINT COLOR 2

3. PAINT COLOR 3

4. PAINT COLOR 4 5. REMOVE / PAINT WALL / REINSTALL: EXISTING SIGN

6. PROTECT IN PLACE: EXISTING SECURITY CAMERA TYPICAL AT ALL LOCATIONS

7. PREP / PAINT: UTILITY CONDUITS, CABINETS & HVAC TO MATCH WALL BEYOND. 8. PREP / PAINT: EXISTING SIGNAGE IN PLACE

9. PREP / PAINT: EXISTING LOUVERS AND/OR VENTS, TYPICAL

10. REMOVE / PAINT WALL / REINSTALL: LIGHT FIXTURE ESCUTCHEON PLATE OR LIGHT FIXTURE ITSELF TO WALL SURFACE BEHIND. TYPICAL AT ALL LIGHT FIXTURES U.N.O.

11. PREP / PAINT: EXISTING GUTTERS AND DOWNSPOUTS. PAINT COLOR 4 12. PROTECT IN PLACE: EXISTING GUTTERS AND LEADERHEADS 13. PROTECT IN PLACE: EXISTING LIGHT FIXTURE / SPEAKER / FIRE ALARM DEVICE

14. PREP / PAINT: EXISTING HVAC DUCTWORK WHERE ALREADY PAINTED. U.N.O. 15. PROTECT IN PLACE: EXISTING MURAL. PAINT WALLS AROUND MURAL TO MATCH EXISTING BUILDING COLOR SCHEME. TOUCH-UP/REPAINT MURALS WHERE PAINTED TO MATCH EXISTING.

16. PROTECT IN PLACE: EXISTING DRINKING FOUNTAIN 17. PREP / PAINT: EXISTING PAINTED DRINKING FOUNTAIN CANE DETECTION RAILS

18. PREP/STAIN/SEAL: EXISTING WOOD DISPLAY CASES, FIELD VERIFY STAIN COLOR + SEALER SHEEN 19. REMOVE / DISCARD: EXISTING SIGN

20. REMOVE / SALVAGE TO ARCHITECT: EXISTING SIGN 21. REMOVE ACCESSIBLE SIGN / PAINT WALL / REINSTALL

22. PROTECT IN PLACE: EXISTING CONCRETE, CMU OR TILE

23. PREP / PAINT: EXISTING CONCRETE / CMU WALL

24. PREP / PAINT: EXISTING METAL FENCE & GATE

25. PROTECT IN PLACE: EXISTING MECHANICAL EQUIPMENT

26. PREP / PAINT: EXISTING ROLL-UP DOOR 27. PREP / PAINT: EXISTING STORAGE CONTAINER, ALL SIDES AND TOP, PAINT COLOR 2

28. PREP / PAINT: EXISTING WOOD BENCH / SEATS AND SLEEERS.

29. PREP / PAINT: EXISTING CMU WALLS. PAINT INSIDE AND OUTSIDE OF ENCLOSURE AND DOORS. 30. PREP / PRIME / PAINT: PAVILION PLASTERED SURFACES & EAVES

31. PREP / PAINT: EXISTING DOOR OR WINDOW METAL SECURITY GRATING

32. PATCH / REPAIR / PREP / PRIME / PAINT: EXISTING PLASTER. SEE 1&3/A-201 33. PREP / PAINT: METAL PARAPET WALL CAP 34. PREP / PAINT: PLASTERED ROOF TOP EOUIPMENT SCREEN WALLS INSIDE AND OUT

35. CONTINUE WAINSCOAT AROUND ENTIRE PERIMETER OF BUILDING INCLUDING RECESSED DOOR AND WINDOW RETURNS 36. PREP / PAINT: EXISTING RAIL

37. REMOVE / REPLACE CEILING LIGHTS, OWNER PROVIDED

38. EXISTING MURAL, PAINT OVER MURAL 39. REMOVE AND REPLACE EXISTING EQUIPMENT CLOSET DOOR, FRAME, HARDWARE

AND LOUVER, PAINT COLOR 2 40. PROTECT IN PLACE: EXISTING SIGN/PLAQUE 41. REMOVE EXISTING STRUCTURE

42. PREP/PAINT SAFETY YELLOW 43. REMOVE/PAINT/REINSTALL EQUIPMENT

44. REPAIR/REPLACE/PAINT: DAMAGED WOOD EAVE

45. PREP/PAINT: EXISTING WINDOW FRAMES & MUNTINS

46. REMOVE/DISCARD AS NOTED 47. PROTECT IN PLACE AS NOTED

SYMBOL LEGEND

EXISTING DOOR: FIELD VERIFY SIZES AND CONDITIONS, PAINT DOOR WARNING STRIPING ON LANDING AT ALL OUTSWINGING EXTERIOR DOORS U.N.O. PREP/PAINT EXTERIOR DOOR, DOOR FRAME, TRIM. SEE 5/A-201. PAINT DOOR EDGES, TOPS, AND EXTERIOR HALF OF JAMBS AND FRAMES.

EXISTING RESTROOM DOOR: FIELD VERIFY SIZES AND CONDITIONS, PAINT DOOR WARNING STRIPING ON LANDING AT ALL OUTSWINGING EXTERIOR DOORS U.N.O. PAINT EXTERIOR DOOR FACE, FRAME EXTERIOR AND INTERIOR JAMB TO FACE OF DOOR STOP, APPLY RESTROOM IDENTIFICATION DOOR SIGNAGE ON EXTERIOR AND INTERIOR WHERE DOORS ARE PROPPED OPEN. SEE

EXISTING CLASSROOM DOOR, PAINT WARNING STRIPING ON LANDING AT ALL OUTSWINGING EXTERIOR DOORS U.N.O., REMOVE AND REPLACE TRANSOM DOOR LOUVERS AND INFILL WITH SOLID WOOD PANEL. PAINT ENTIRE DOOR AND FRAME COLOR 2. SEE

HARTMANNARCHITECTURESTUDIO.COM 430 S. CARRILLO RD. OJAI, CALIFORNIA 93023 (805) 530-5559

CONSULTANTS:

AGENCY APPROVAL:

SEALS:



MATILIJA MS CAMPUS -WIDE EXTERIOR PAINTING

OWNER:

OJAI UNIFIED SCHOOL DISTRICT 414 EAST OJAI AVENUE OJAI, CA 93023 (805) 640-4300 CONTACT: ADAM DUTTER EMAIL: adutter@ojaiusd.org

PROJECT ADDRESS:

MATILIJA MIDDLE SCHOOL 703 EL PASEO ROAD OJAI, CA 93023

OJAI USD PROJECT NO.: 2021-1600

ISSUE: DATE DESCRIPTION 7/8/2021 | ADDENDUM #1

PROJECT INFORMATION:

PROJECT NUMBER: PROJECT PHASE: DRAWN BY:

REVIEWED BY:

THE ORIGINAL SIZE OF THIS SHEET IS 36"x24". IF THE CURRENT SIZE IS OTHER THAN 36"x24", THEN ADJUST THE SCALE OF THE DRAWINGS ACCORDINGLY. SHEET TITLE:

BUILDING J

2021.010

SHEET NUMBER:

A-116



1 BUILDING D ′ 1/8" = 1'-0"

GENERAL NOTES

1. BUILDING PLANS ARE SCHEMATIC TO ONLY SHOW APPROXIMATE OVERALL BUILDING DIMENSIONS, DOOR QUANTITIES AND APPROXIMATE DOOR LOCATIONS AND ARE PROVIDED AS A CONVENIENCE FOR BIDDING. FIELD VERIFY CONDITIONS PRIOR TO BID. REFER TO SHEET KEYNOTES, PHOTOS, AND LEGENDS FOR ADDITIONAL INFORMATION.

2. ALL EXISTING PAINTED EXTERIOR WALLS OF BUILDING, PAINTED ROOF EAVES, OVERHANGS, CONDUITS, CABINTES, LOUVERS, VENTS, DUCTS AND ROOF EAVES AND GABLES INCLUDED IN THE SCOPE OF WORK ARE TO BE REPAINTED COLORS AS LISTED AND AS DETAILED IN THESE DRAWINGS AND SPECIFICATIONS UNLESS NOTED OTHERWISE.

3. ALL EXISTING UNPAINTED EXTERIOR SURFACES ARE TO REMAIN UNPAINTED UNLESS NOTED OTHERWISE. PROTECT IN PLACE ALL UNPAINTED SURFACES. 4. CAREFULLY PRUNE SHRUBS AND PLANTS AND REMOVE WEEDS AND PLANTINGS AT \ BASE OF WALL TO BARE EARTH TO ALLOW FOR COMPLETE WALL COVERAGE.

5. PAINT ALL DOORS, DOOR FRAMES, WINDOWS AND TRIM THROUGHOUT. DO NOT PAINT ALUMINUM WINDOWS. PROTECT IN PLACE. 6. TYPICAL WORK AT EXISTING SIGNS TO REMAIN: REMOVE SIGN, PAINT BEHIND SIGN,

CLEÁN SIGN, RÉINSTALL SÍGN UNLESS NOTED OTHERWISE. 7. REMOVE AND DISCRO ALL CLASSROOM SIGNS. FIELD VERIFY LOCATIONS WITH DISTRICT.\(\)

COLOR LEGEND AND NOTES

COLOR 1 - SWISS COFFEE **DUNN EDWARDS DEW341** COLOR 2 - ROYAL GREY DUNN EDWARDS, MATCH EXISTING

COLOR 3 - WILD CURRANT SHERWIN WILLIAMS SW7583

COLOR 4 - MATCH TERRA COTTA ROOF TILE, FIELD VERIFY

1. PHOTOS WITH KEYNOTES ARE CREATED ELECTRONICALLY AND ARE INTENDED TO BE VIEWED IN COLOR TO SEE LOCATIONS OF COLORS ON THE BUILDINGS. CONTRACTOR SHALL FIELD VERIFY ACTUAL LOCATIONS AND DIMENSIONS OF COLORS PRIOR TO BID.

SHEET KEYNOTES

NOTE: NOT ALL KEYNOTES

USED ON EVERY SHEET

1. PAINT COLOR 1

2. PAINT COLOR 2

3. PAINT COLOR 3 4. PAINT COLOR 4

5. REMOVE / PAINT WALL / REINSTALL: EXISTING SIGN

6. PROTECT IN PLACE: EXISTING SECURITY CAMERA TYPICAL AT ALL LOCATIONS 7. PREP / PAINT: UTILITY CONDUITS, CABINETS & HVAC TO MATCH WALL BEYOND.

8. PREP / PAINT: EXISTING SIGNAGE IN PLACE

9. PREP / PAINT: EXISTING LOUVERS AND/OR VENTS, TYPICAL

10. REMOVE / PAINT WALL / REINSTALL: LIGHT FIXTURE ESCUTCHEON PLATE OR LIGHT FIXTURE ITSELF TO WALL SURFACE BEHIND. TYPICAL AT ALL LIGHT FIXTURES U.N.O. 11. PREP / PAINT: EXISTING GUTTERS AND DOWNSPOUTS. PAINT COLOR 4

12. PROTECT IN PLACE: EXISTING GUTTERS AND LEADERHEADS 13. PROTECT IN PLACE: EXISTING LIGHT FIXTURE / SPEAKER / FIRE ALARM DEVICE 14. PREP / PAINT: EXISTING HVAC DUCTWORK WHERE ALREADY PAINTED. U.N.O. 15. PROTECT IN PLACE: EXISTING MURAL. PAINT WALLS AROUND MURAL TO MATCH EXISTING BUILDING COLOR SCHEME. TOUCH-UP/REPAINT MURALS WHERE PAINTED

TO MATCH EXISTING. 16. PROTECT IN PLACE: EXISTING DRINKING FOUNTAIN

17. PREP / PAINT: EXISTING PAINTED DRINKING FOUNTAIN CANE DETECTION RAILS 18. PREP/STAIN/SEAL: EXISTING WOOD DISPLAY CASES, FIELD VERIFY STAIN COLOR + SEALER SHEEN

19. REMOVE / DISCARD: EXISTING SIGN 20. REMOVE / SALVAGE TO ARCHITECT: EXISTING SIGN 21. REMOVE ACCESSIBLE SIGN / PAINT WALL / REINSTALL

22. PROTECT IN PLACE: EXISTING CONCRETE, CMU OR TILE 23. PREP / PAINT: EXISTING CONCRETE / CMU WALL

24. PREP / PAINT: EXISTING METAL FENCE & GATE 25. PROTECT IN PLACE: EXISTING MECHANICAL EQUIPMENT

26. PREP / PAINT: EXISTING ROLL-UP DOOR 27. PREP / PAINT: EXISTING STORAGE CONTAINER, ALL SIDES AND TOP, PAINT COLOR 2

28. PREP / PAINT: EXISTING WOOD BENCH / SEATS AND SLEEERS. 29. PREP / PAINT: EXISTING CMU WALLS. PAINT INSIDE AND OUTSIDE OF ENCLOSURE AND DOORS.

30. PREP / PRIME / PAINT: PAVILION PLASTERED SURFACES & EAVES 31. PREP / PAINT: EXISTING DOOR OR WINDOW METAL SECURITY GRATING 32. PATCH / REPAIR / PREP / PRIME / PAINT: EXISTING PLASTER. SEE 1&3/A-201

33. PREP / PAINT: METAL PARAPET WALL CAP 34. PREP / PAINT: PLASTERED ROOF TOP EQUIPMENT SCREEN WALLS INSIDE AND OUT 35. CONTINUE WAINSCOAT AROUND ENTIRE PERIMETER OF BUILDING INCLUDING RECESSED DOOR AND WINDOW RETURNS

36. PREP / PAINT: EXISTING RAIL 37. REMOVE / REPLACE CEILING LIGHTS, OWNER PROVIDED

38. EXISTING MURAL, PAINT OVER MURAL 39. REMOVE AND REPLACE EXISTING EQUIPMENT CLOSET DOOR, FRAME, HARDWARE AND LOUVER, PAINT COLOR 2

40. PROTECT IN PLACE: EXISTING SIGN/PLAQUE 41. REMOVE EXISTING STRUCTURE 42. PREP/PAINT SAFETY YELLOW

43. REMOVE/PAINT/REINSTALL EQUIPMENT 44. REPAIR/REPLACE/PAINT: DAMAGED WOOD EAVE 45. PREP/PAINT: EXISTING WINDOW FRAMES & MUNTINS

47. PROTECT IN PLACE AS NOTED

46. REMOVE/DISCARD AS NOTED

SYMBOL LEGEND

EXISTING DOOR: FIELD VERIFY SIZES AND CONDITIONS, PAINT DOOR WARNING STRIPING ON LANDING AT ALL OUTSWINGING EXTERIOR DOORS U.N.O. PREP/PAINT EXTERIOR DOOR, DOOR FRAME, TRIM. SEE 5/A-201. PAINT DOOR EDGES, TOPS, AND EXTERIOR HALF OF JAMBS AND FRAMES.

> EXISTING RESTROOM DOOR: FIELD VERIFY SIZES AND CONDITIONS, PAINT DOOR WARNING STRIPING ON LANDING AT ALL OUTSWINGING EXTERIOR DOORS U.N.O. PAINT EXTERIOR DOOR FACE, FRAME EXTERIOR AND INTERIOR JAMB TO FACE OF DOOR STOP, APPLY RESTROOM IDENTIFICATION DOOR SIGNAGE ON EXTERIOR AND INTERIOR WHERE DOORS ARE PROPPED OPEN. SEE 2/A-201.

EXISTING CLASSROOM DOOR, PAINT WARNING STRIPING ON LANDING AT ALL OUTSWINGING EXTERIOR DOORS U.N.O., REMOVE AND REPLACE TRANSOM DOOR LOUVERS AND INFILL WITH SOLID WOOD PANEL. PAINT ENTIRE DOOR AND FRAME COLOR 2. SEE

AGENCY APPROVAL:



HARTMANNARCHITECTURESTUDIO.COM 430 S. CARRILLO RD. OJAI, CALIFORNIA 93023 (805) 530-5559

CONSULTANTS:

SEALS:



MATILIJA MS CAMPUS -WIDE EXTERIOR PAINTING

OWNER:

OJAI UNIFIED SCHOOL DISTRICT 414 EAST OJAI AVENUE OJAI, CA 93023 (805) 640-4300 **CONTACT: ADAM DUTTER** EMAIL: adutter@ojaiusd.org

PROJECT ADDRESS:

MATILIJA MIDDLE SCHOOL 703 EL PASEO ROAD OJAI, CA 93023

OJAI USD PROJECT NO.: 2021-1600

ISSUE: MARK

DATE DESCRIPTION 7/8/2021 | ADDENDUM #1

2021.010

PBS

PROJECT INFORMATION:

PROJECT NUMBER: PROJECT PHASE:

DRAWN BY: REVIEWED BY:

THE ORIGINAL SIZE OF THIS SHEET IS 36"x24". IF THE CURRENT SIZE IS OTHER THAN 36"x24", THEN ADJUST THE SCALE OF THE DRAWINGS ACCORDINGLY.


SHEET TITLE:

BUILDING D

A-117

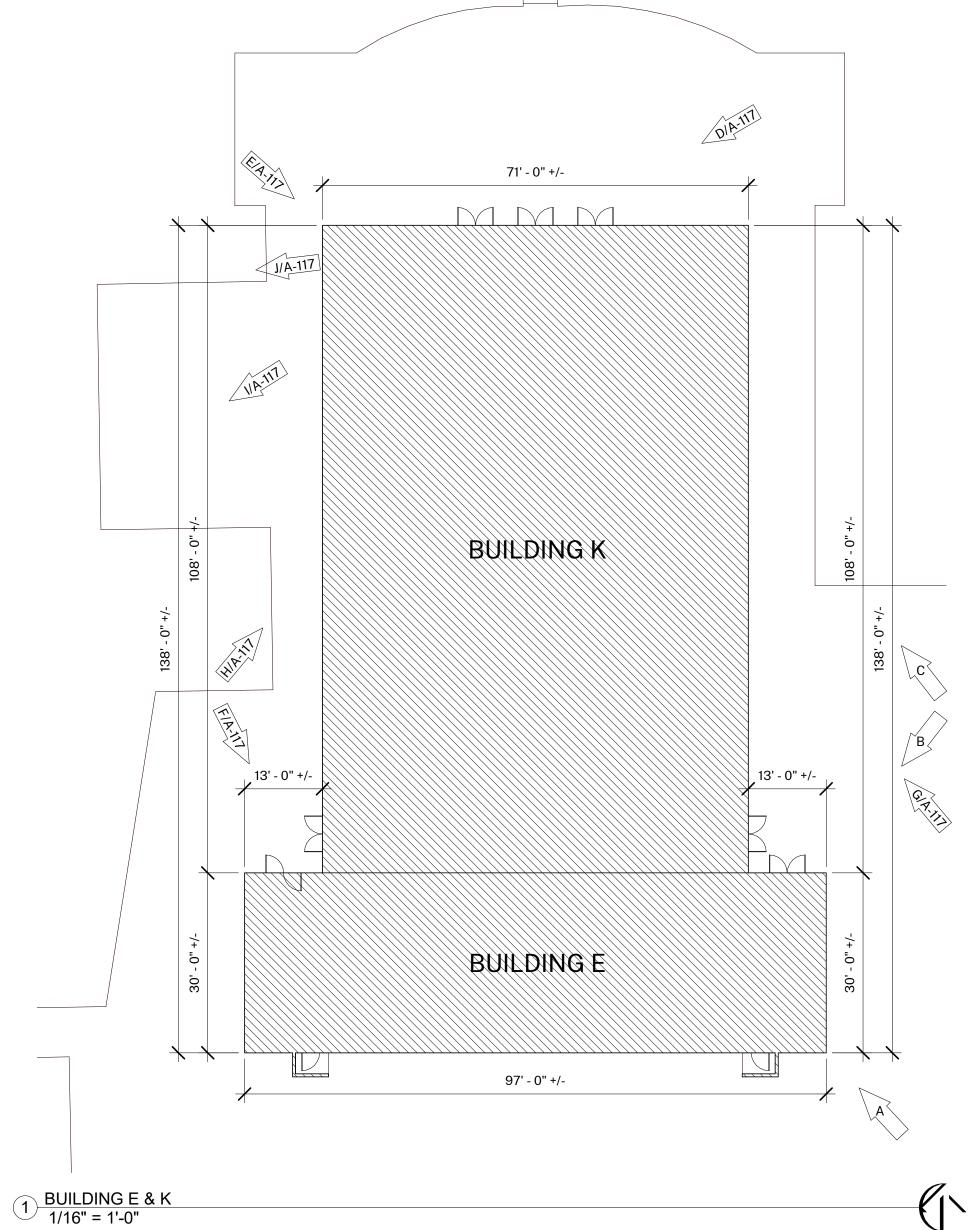
DATE: 05/14/21

SHEET NUMBER:









1. BUILDING PLANS ARE SCHEMATIC TO ONLY SHOW APPROXIMATE OVERALL BUILDING DIMENSIONS, DOOR QUANTITIES AND APPROXIMATE DOOR LOCATIONS AND ARE PROVIDED AS A CONVENIENCE FOR BIDDING. FIELD VERIFY CONDITIONS PRIOR TO BID. REFER TO SHEET KEYNOTES, PHOTOS, AND LEGENDS FOR ADDITIONAL INFORMATION.

2. ALL EXISTING PAINTED EXTERIOR WALLS OF BUILDING, PAINTED ROOF EAVES, OVERHANGS, CONDUITS, CABINTES, LOUVERS, VENTS, DUCTS AND ROOF EAVES AND GABLES INCLUDED IN THE SCOPE OF WORK ARE TO BE REPAINTED COLORS AS LISTED AND AS DETAILED IN THESE DRAWINGS AND SPECIFICATIONS UNLESS NOTED OTHERWISE.

3. ALL EXISTING UNPAINTED EXTERIOR SURFACES ARE TO REMAIN UNPAINTED UNLESS NOTED OTHERWISE. PROTECT IN PLACE ALL UNPAINTED SURFACES. 4. CAREFULLY PRUNE SHRUBS AND PLANTS AND REMOVE WEEDS AND PLANTINGS AT BASE OF WALL TO BARE EARTH TO ALLOW FOR COMPLETE WALL COVERAGE. 5. PAINT ALL DOORS, DOOR FRAMES, WINDOWS AND TRIM THROUGHOUT, DO NOT

PAINT ALUMINUM WINDOWS. PROTECT IN PLACE. 6. TYPICAL WORK AT EXISTING SIGNS TO REMAIN: REMOVE SIGN, PAINT BEHIND SIGN, CLEAN SIGN, REINSTALL SIGN UNLESS NOTED OTHERWISE.

7. REMOVE AND DISCRO ALL CLASSROOM SIGNS. FIELD VERIFY LOCATIONS WITH DISTRICT.

COLOR LEGEND AND NOTES

COLOR 1 - SWISS COFFEE **DUNN EDWARDS DEW341** DUNN EDWARDS, MATCH EXISTING COLOR 2 - ROYAL GREY

COLOR 4 - MATCH TERRA COTTA ROOF TILE, FIELD VERIFY

1. PHOTOS WITH KEYNOTES ARE CREATED ELECTRONICALLY AND ARE INTENDED TO BE VIEWED IN COLOR TO SEE LOCATIONS OF COLORS ON THE BUILDINGS. CONTRACTOR SHALL FIELD VERIFY ACTUAL LOCATIONS AND DIMENSIONS OF COLORS PRIOR TO BID.

SHERWIN WILLIAMS SW7583

SHEET KEYNOTES

COLOR 3 - WILD CURRANT

NOTE: NOT ALL KEYNOTES **USED ON EVERY SHEET**

1. PAINT COLOR 1

2. PAINT COLOR 2

3. PAINT COLOR 3 4. PAINT COLOR 4

5. REMOVE / PAINT WALL / REINSTALL: EXISTING SIGN

6. PROTECT IN PLACE: EXISTING SECURITY CAMERA TYPICAL AT ALL LOCATIONS

7. PREP / PAINT: UTILITY CONDUITS, CABINETS & HVAC TO MATCH WALL BEYOND. 8. PREP / PAINT: EXISTING SIGNAGE IN PLACE

9. PREP / PAINT: EXISTING LOUVERS AND/OR VENTS, TYPICAL

10. REMOVE / PAINT WALL / REINSTALL: LIGHT FIXTURE ESCUTCHEON PLATE OR LIGHT FIXTURE ITSELF TO WALL SURFACE BEHIND. TYPICAL AT ALL LIGHT FIXTURES U.N.O. 11. PREP / PAINT: EXISTING GUTTERS AND DOWNSPOUTS. PAINT COLOR 4

12. PROTECT IN PLACE: EXISTING GUTTERS AND LEADERHEADS 13. PROTECT IN PLACE: EXISTING LIGHT FIXTURE / SPEAKER / FIRE ALARM DEVICE 14. PREP / PAINT: EXISTING HVAC DUCTWORK WHERE ALREADY PAINTED. U.N.O. 15. PROTECT IN PLACE: EXISTING MURAL. PAINT WALLS AROUND MURAL TO MATCH EXISTING BUILDING COLOR SCHEME. TOUCH-UP/REPAINT MURALS WHERE PAINTED

TO MATCH EXISTING.

16. PROTECT IN PLACE: EXISTING DRINKING FOUNTAIN 17. PREP / PAINT: EXISTING PAINTED DRINKING FOUNTAIN CANE DETECTION RAILS 18. PREP/STAIN/SEAL: EXISTING WOOD DISPLAY CASES, FIELD VERIFY STAIN COLOR +

SEALER SHEEN 19. REMOVE / DISCARD: EXISTING SIGN

20. REMOVE / SALVAGE TO ARCHITECT: EXISTING SIGN

21. REMOVE ACCESSIBLE SIGN / PAINT WALL / REINSTALL

22. PROTECT IN PLACE: EXISTING CONCRETE, CMU OR TILE 23. PREP / PAINT: EXISTING CONCRETE / CMU WALL

24. PREP / PAINT: EXISTING METAL FENCE & GATE

25. PROTECT IN PLACE: EXISTING MECHANICAL EQUIPMENT

26. PREP / PAINT: EXISTING ROLL-UP DOOR 27. PREP / PAINT: EXISTING STORAGE CONTAINER, ALL SIDES AND TOP, PAINT COLOR 2

28. PREP / PAINT: EXISTING WOOD BENCH / SEATS AND SLEEERS. 29. PREP / PAINT: EXISTING CMU WALLS. PAINT INSIDE AND OUTSIDE OF ENCLOSURE

AND DOORS.

30. PREP / PRIME / PAINT: PAVILION PLASTERED SURFACES & EAVES

31. PREP / PAINT: EXISTING DOOR OR WINDOW METAL SECURITY GRATING

32. PATCH / REPAIR / PREP / PRIME / PAINT: EXISTING PLASTER, SEE 1&3/A-201 33. PREP / PAINT: METAL PARAPET WALL CAP 34. PREP / PAINT: PLASTERED ROOF TOP EQUIPMENT SCREEN WALLS INSIDE AND OUT

35. CONTINUE WAINSCOAT AROUND ENTIRE PERIMETER OF BUILDING INCLUDING RECESSED DOOR AND WINDOW RETURNS

36. PREP / PAINT: EXISTING RAIL 37. REMOVE / REPLACE CEILING LIGHTS, OWNER PROVIDED

38. EXISTING MURAL, PAINT OVER MURAL 39. REMOVE AND REPLACE EXISTING EQUIPMENT CLOSET DOOR, FRAME, HARDWARE

AND LOUVER, PAINT COLOR 2 40. PROTECT IN PLACE: EXISTING SIGN/PLAQUE

41. REMOVE EXISTING STRUCTURE

42. PREP/PAINT SAFETY YELLOW 43. REMOVE/PAINT/REINSTALL EQUIPMENT

44. REPAIR/REPLACE/PAINT: DAMAGED WOOD EAVE 45. PREP/PAINT: EXISTING WINDOW FRAMES & MUNTINS

46. REMOVE/DISCARD AS NOTED 47. PROTECT IN PLACE AS NOTED

SYMBOL LEGEND

EXISTING DOOR: FIELD VERIFY SIZES AND CONDITIONS, PAINT DOOR WARNING STRIPING ON LANDING AT ALL OUTSWINGING EXTERIOR DOORS U.N.O. PREP/PAINT EXTERIOR DOOR, DOOR FRAME, TRIM. SEE 5/A-201. PAINT DOOR EDGES, TOPS, AND EXTERIOR HALF OF JAMBS AND FRAMES.

EXISTING RESTROOM DOOR: FIELD VERIFY SIZES AND CONDITIONS, PAINT DOOR WARNING STRIPING ON LANDING AT ALL OUTSWINGING EXTERIOR DOORS U.N.O. PAINT EXTERIOR DOOR FACE, FRAME EXTERIOR AND INTERIOR JAMB TO FACE OF DOOR STOP, APPLY RESTROOM IDENTIFICATION DOOR SIGNAGE ON EXTERIOR AND INTERIOR WHERE DOORS ARE PROPPED OPEN. SEE

EXISTING CLASSROOM DOOR, PAINT WARNING STRIPING ON LANDING AT ALL OUTSWINGING EXTERIOR DOORS U.N.O., REMOVE AND REPLACE TRANSOM DOOR LOUVERS AND INFILL WITH SOLID WOOD PANEL. PAINT ENTIRE DOOR AND FRAME COLOR 2. SEE

AGENCY APPROVAL:



HARTMANNARCHITECTURESTUDIO.COM 430 S. CARRILLO RD. OJAI, CALIFORNIA 93023 (805) 530-5559

CONSULTANTS:

SEALS:

MATILIJA MS CAMPUS -WIDE EXTERIOR PAINTING

OWNER:

OJAI UNIFIED SCHOOL DISTRICT 414 EAST OJAI AVENUE OJAI, CA 93023 (805) 640-4300 **CONTACT: ADAM DUTTER**

PROJECT ADDRESS:

OJAI, CA 93023

MATILIJA MIDDLE SCHOOL 703 EL PASEO ROAD

EMAIL: adutter@ojaiusd.org

OJAI USD PROJECT NO.: 2021-1600

ISSUE: DATE DESCRIPTION

7/8/2021 | ADDENDUM #1

PROJECT INFORMATION: PROJECT NUMBER:

PROJECT PHASE: DRAWN BY:

REVIEWED BY:

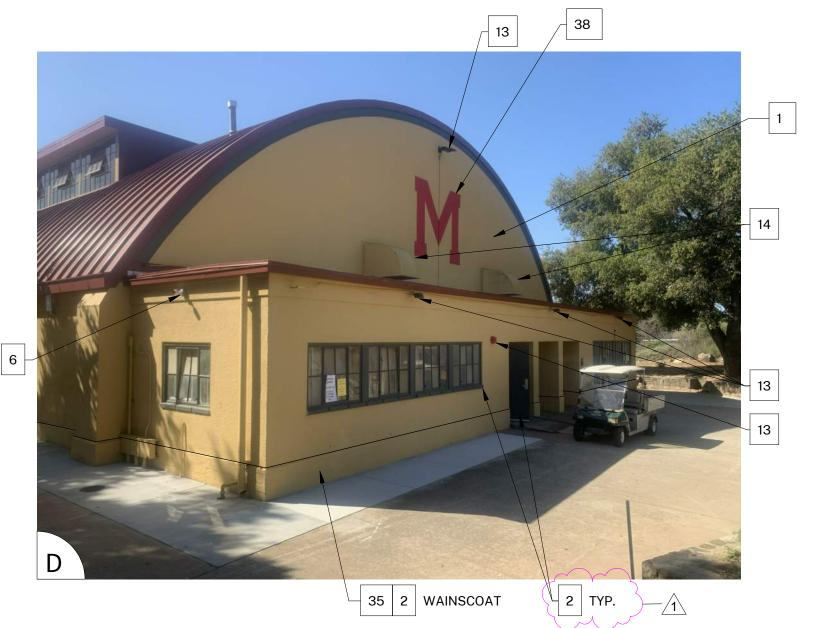
THE ORIGINAL SIZE OF THIS SHEET IS 36"x24". IF THE CURRENT SIZE IS OTHER THAN 36"x24", THEN ADJUST THE SCALE OF THE DRAWINGS ACCORDINGLY. SHEET TITLE:


BUILDING E & K

2021.010


SHEET NUMBER:


A-118















1. BUILDING PLANS ARE SCHEMATIC TO ONLY SHOW APPROXIMATE OVERALL BUILDING DIMENSIONS, DOOR QUANTITIES AND APPROXIMATE DOOR LOCATIONS AND ARE PROVIDED AS A CONVENIENCE FOR BIDDING. FIELD VERIFY CONDITIONS PRIOR TO BID. REFER TO SHEET KEYNOTES, PHOTOS, AND LEGENDS FOR ADDITIONAL INFORMATION.

2. ALL EXISTING PAINTED EXTERIOR WALLS OF BUILDING, PAINTED ROOF EAVES, OVERHANGS, CONDUITS, CABINTES, LOUVERS, VENTS, DUCTS AND ROOF EAVES AND GABLES INCLUDED IN THE SCOPE OF WORK ARE TO BE REPAINTED COLORS AS LISTED AND AS DETAILED IN THESE DRAWINGS AND SPECIFICATIONS UNLESS NOTED OTHERWISE.

3. ALL EXISTING UNPAINTED EXTERIOR SURFACES ARE TO REMAIN UNPAINTED UNLESS NOTED OTHERWISE. PROTECT IN PLACE ALL UNPAINTED SURFACES. 4. CAREFULLY PRUNE SHRUBS AND PLANTS AND REMOVE WEEDS AND PLANTINGS AT BASE OF WALL TO BARE EARTH TO ALLOW FOR COMPLETE WALL COVERAGE. 5. PAINT ALL DOORS, DOOR FRAMES, WINDOWS AND TRIM THROUGHOUT, DO NOT PAINT ALUMINUM WINDOWS. PROTECT IN PLACE.

6. TYPICAL WORK AT EXISTING SIGNS TO REMAIN: REMOVE SIGN, PAINT BEHIND SIGN, CLEÁN SIGN, RÉINSTALL SÍGN UNLESS NOTED OTHERWISE.

7. REMOVE AND DISCRO ALL CLASSROOM SIGNS. FIELD VERIFY LOCATIONS WITH DISTRICT.\(\)

COLOR LEGEND AND NOTES

DUNN EDWARDS DEW341 COLOR 1 - SWISS COFFEE DUNN EDWARDS, MATCH EXISTING COLOR 2 - ROYAL GREY COLOR 3 - WILD CURRANT SHERWIN WILLIAMS SW7583

COLOR 4 - MATCH TERRA COTTA ROOF TILE, FIELD VERIFY

1. PHOTOS WITH KEYNOTES ARE CREATED ELECTRONICALLY AND ARE INTENDED TO BE VIEWED IN COLOR TO SEE LOCATIONS OF COLORS ON THE BUILDINGS. CONTRACTOR SHALL FIELD VERIFY ACTUAL LOCATIONS AND DIMENSIONS OF COLORS PRIOR TO BID.

SHEET KEYNOTES

NOTE: NOT ALL KEYNOTES **USED ON EVERY SHEET**

1. PAINT COLOR 1 2. PAINT COLOR 2

3. PAINT COLOR 3 4. PAINT COLOR 4

5. REMOVE / PAINT WALL / REINSTALL: EXISTING SIGN

6. PROTECT IN PLACE: EXISTING SECURITY CAMERA TYPICAL AT ALL LOCATIONS 7. PREP / PAINT: UTILITY CONDUITS, CABINETS & HVAC TO MATCH WALL BEYOND.

8. PREP / PAINT: EXISTING SIGNAGE IN PLACE 9. PREP / PAINT: EXISTING LOUVERS AND/OR VENTS, TYPICAL

10. REMOVE / PAINT WALL / REINSTALL: LIGHT FIXTURE ESCUTCHEON PLATE OR LIGHT FIXTURE ITSELF TO WALL SURFACE BEHIND. TYPICAL AT ALL LIGHT FIXTURES U.N.O. 11. PREP / PAINT: EXISTING GUTTERS AND DOWNSPOUTS. PAINT COLOR 4

12. PROTECT IN PLACE: EXISTING GUTTERS AND LEADERHEADS 13. PROTECT IN PLACE: EXISTING LIGHT FIXTURE / SPEAKER / FIRE ALARM DEVICE 14. PREP / PAINT: EXISTING HVAC DUCTWORK WHERE ALREADY PAINTED. U.N.O. 15. PROTECT IN PLACE: EXISTING MURAL. PAINT WALLS AROUND MURAL TO MATCH EXISTING BUILDING COLOR SCHEME. TOUCH-UP/REPAINT MURALS WHERE PAINTED

TO MATCH EXISTING. 16. PROTECT IN PLACE: EXISTING DRINKING FOUNTAIN

17. PREP / PAINT: EXISTING PAINTED DRINKING FOUNTAIN CANE DETECTION RAILS 18. PREP/STAIN/SEAL: EXISTING WOOD DISPLAY CASES, FIELD VERIFY STAIN COLOR + SEALER SHEEN

19. REMOVE / DISCARD: EXISTING SIGN 20. REMOVE / SALVAGE TO ARCHITECT: EXISTING SIGN

21. REMOVE ACCESSIBLE SIGN / PAINT WALL / REINSTALL 22. PROTECT IN PLACE: EXISTING CONCRETE, CMU OR TILE

23. PREP / PAINT: EXISTING CONCRETE / CMU WALL

24. PREP / PAINT: EXISTING METAL FENCE & GATE 25. PROTECT IN PLACE: EXISTING MECHANICAL EQUIPMENT

26. PREP / PAINT: EXISTING ROLL-UP DOOR

27. PREP / PAINT: EXISTING STORAGE CONTAINER, ALL SIDES AND TOP, PAINT COLOR 2

28. PREP / PAINT: EXISTING WOOD BENCH / SEATS AND SLEEERS. 29. PREP / PAINT: EXISTING CMU WALLS. PAINT INSIDE AND OUTSIDE OF ENCLOSURE AND DOORS.

30. PREP / PRIME / PAINT: PAVILION PLASTERED SURFACES & EAVES

31. PREP / PAINT: EXISTING DOOR OR WINDOW METAL SECURITY GRATING

32. PATCH / REPAIR / PREP / PRIME / PAINT: EXISTING PLASTER, SEE 1&3/A-201 33. PREP / PAINT: METAL PARAPET WALL CAP

34. PREP / PAINT: PLASTERED ROOF TOP EQUIPMENT SCREEN WALLS INSIDE AND OUT 35. CONTINUE WAINSCOAT AROUND ENTIRE PERIMETER OF BUILDING INCLUDING RECESSED DOOR AND WINDOW RETURNS

36. PREP / PAINT: EXISTING RAIL 37. REMOVE / REPLACE CEILING LIGHTS, OWNER PROVIDED

38. EXISTING MURAL, PAINT OVER MURAL 39. REMOVE AND REPLACE EXISTING EQUIPMENT CLOSET DOOR, FRAME, HARDWARE

AND LOUVER, PAINT COLOR 2 40. PROTECT IN PLACE: EXISTING SIGN/PLAQUE

41. REMOVE EXISTING STRUCTURE

42. PREP/PAINT SAFETY YELLOW 43. REMOVE/PAINT/REINSTALL EQUIPMENT

44. REPAIR/REPLACE/PAINT: DAMAGED WOOD EAVE

45. PREP/PAINT: EXISTING WINDOW FRAMES & MUNTINS

46. REMOVE/DISCARD AS NOTED 47. PROTECT IN PLACE AS NOTED

HARTMANNARCHITECTURESTUDIO.COM 430 S. CARRILLO RD. OJAI, CALIFORNIA 93023 (805) 530-5559

CONSULTANTS:

AGENCY APPROVAL:

SEALS:



MATILIJA MS CAMPUS -WIDE EXTERIOR PAINTING

OWNER:

OJAI UNIFIED SCHOOL DISTRICT 414 EAST OJAI AVENUE OJAI, CA 93023 (805) 640-4300 CONTACT: ADAM DUTTER EMAIL: adutter@ojaiusd.org

PROJECT ADDRESS:

MATILIJA MIDDLE SCHOOL 703 EL PASEO ROAD OJAI, CA 93023

OJAI USD PROJECT NO.: 2021-1600

ISSUE: DATE DESCRIPTION 7/8/2021 | ADDENDUM #1

PROJECT INFORMATION: PROJECT NUMBER: PROJECT PHASE:

> REVIEWED BY: THE ORIGINAL SIZE OF THIS SHEET IS 36"x24". IF THE CURRENT SIZE IS OTHER THAN 36"x24", THEN ADJUST THE SCALE OF THE DRAWINGS ACCORDINGLY.

SHEET TITLE:

DRAWN BY:

BUILDING E & K

2021.010

SHEET NUMBER:

A-119

- (E) SUBSTRATE WEATHER RESISTIVE BARRIER, 2 LAYERS OF GARDE 'D' PAPER EXPANDED MTL. LATH, V-GROOVE SHELF-FURRING, 2.5 LBS/SQ YD MIN, HAND WITH 6d STAINLESS NAILS 7/8" THREE-COAT PORTLAND CEMENT PLASTER-MATCH (E) FINISH-PAINT APPLY CASING BEADS WHERE PLASTER TERMINATES AT UNDERSIDE OF ROOF AND PENETRATIONS CORNER AID SHALL BE USED AT THE VERTICAL EDGE OF INTERSECTING WALL SURFACES SELF-FURRING WOVEN-WIRE MAY BE SUBSTITUTED FOR MTL. LATH SCRATCH COAT SHALL BE MOIST CURED FOR SECTION VIEW 48 HOURS MIN.

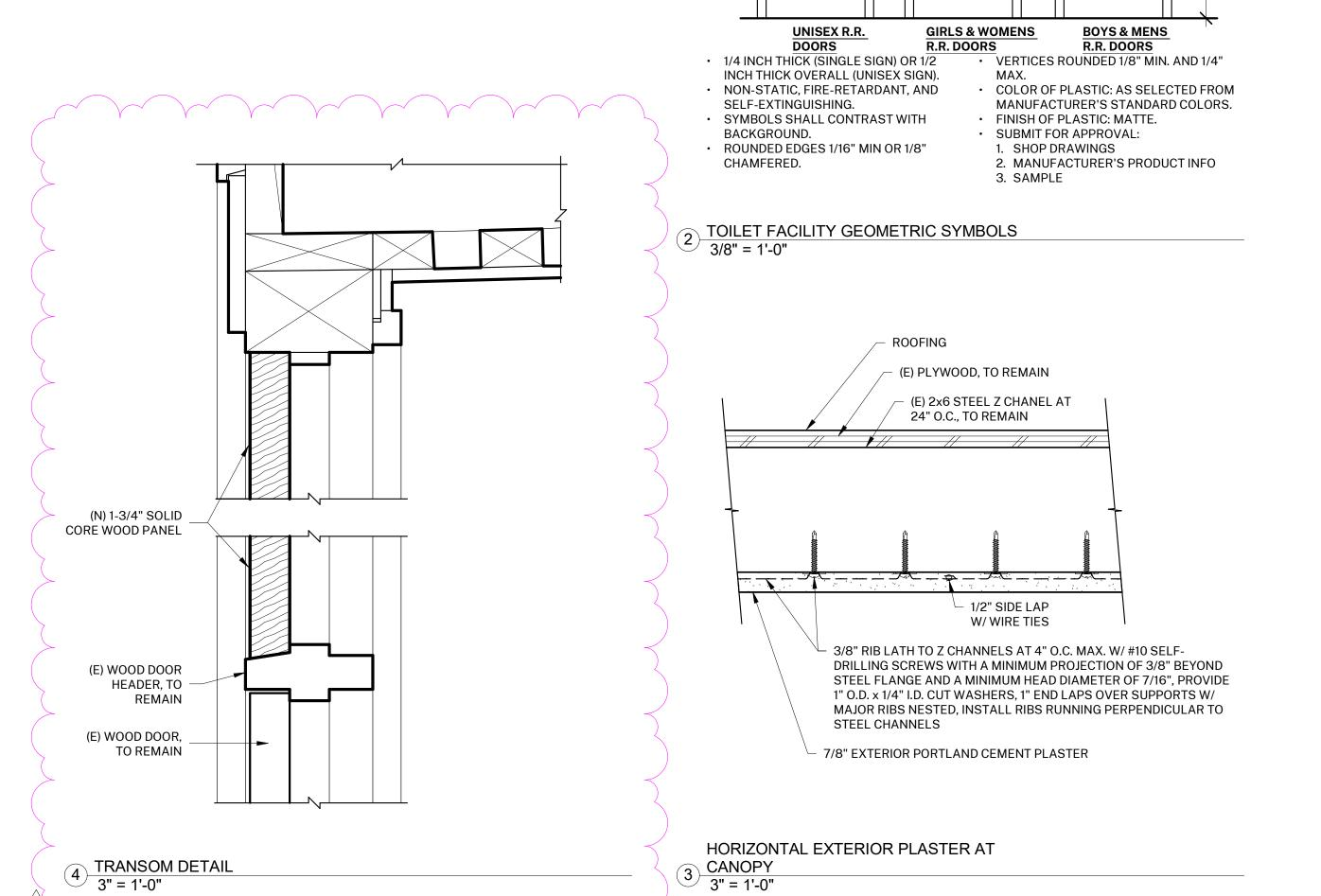
1 EXTERIOR CEMENT PLASTER 3" = 1'-0"


RED" DOOR/

WHITE CIRCLE

SIGN / "GRAY" TRIANGLE SIGN "RED" DOOR/

WHITE SIGN





SHEET NUMBER:

DATE: 05/14/21

A-201